

marantz®

CD Player CD6005

ENGLISH

DEUTSCH

FRANÇAIS

ITALIANO

ESPAÑOL

NEDERLANDS

SVENSKA

РУССКИЙ

POLSKI

Getting Started

Erste Schritte

Mise en route

Guida introduttiva

Antes de empezar

Aan de slag

Att komma igång

Начало работы

Skrócona instrukcja obsługi

Welcome

Thank you for choosing a Marantz CD player. This guide provides step-by-step instructions for setting up your CD player.

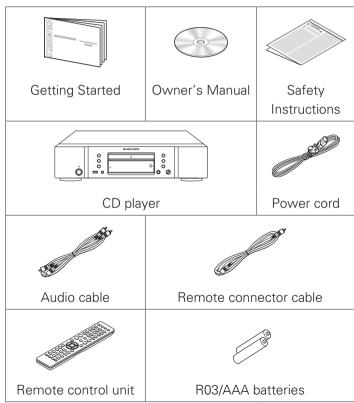
If you have setup problems:

If you need additional help in solving problems, contact Marantz customer service in your area.

For details, see the Marantz homepage. www.marantz.com

Before You Begin

What's In the Box

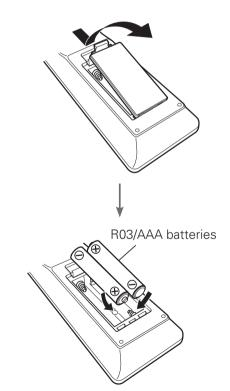


Setup

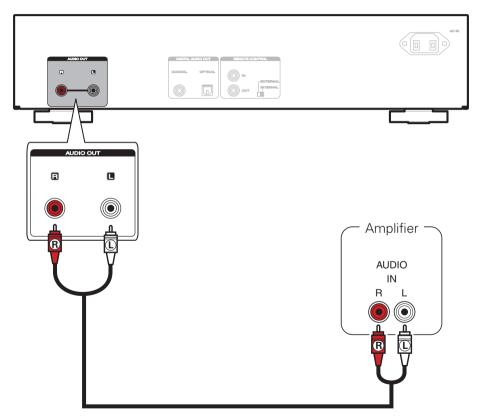
There are five steps to the setup process.

- Install batteries in the remote control unit
- 2 Connect the CD player to the amplifier
- 3 Plug the power cord into a power outlet
- 4 Turn the CD player's power on
- 5 Begin music playback
 - ▶ Play a CD
 - ▶ Play an iPod
 - ▶ Play from a USB memory device

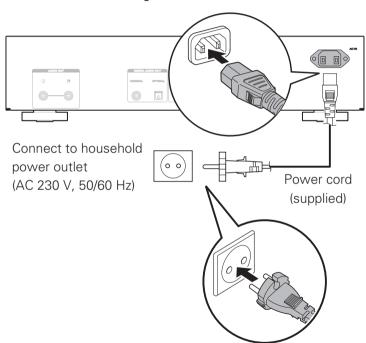
Install batteries in the remote control unit



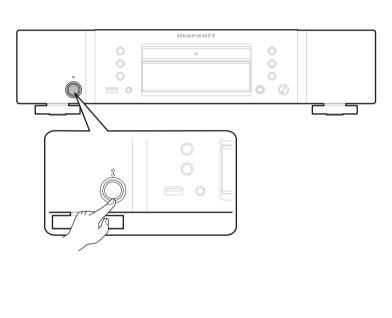
2 Connect the CD player to the amplifier



Plug the power cord into a power outlet

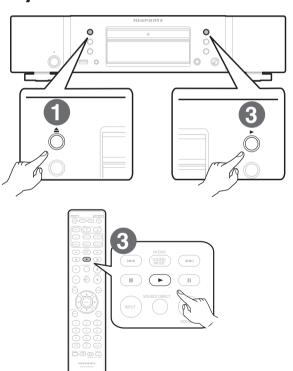


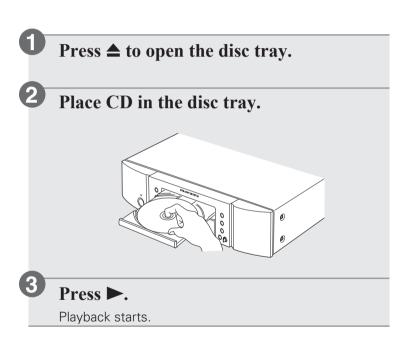
Turn the CD player's power on



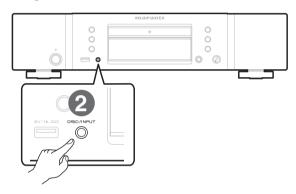
5 Begin music playback

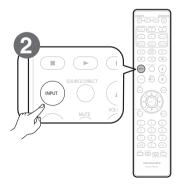
► Play a CD



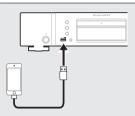


▶ Play an iPod





Connect the iPod to the USB port.



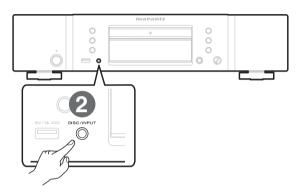
Press INPUT to select the playback media mode to "USB".

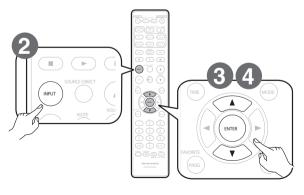


- •You can also select the playback media mode by pressing DISC/INPUT on the unit.
- Operate iPod itself directly while seeing the iPod screen to play back music.

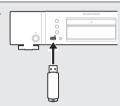
Playback starts.

Play from a USB memory device





Connect the USB memory device to the USB port.



Press INPUT to select the playback media mode to "USB".




- •You can also select the playback media mode by pressing DISC/INPUT on the unit.
- Use $\triangle \nabla$ to select the folder, then press ENTER.
- 4 Use $\triangle \nabla$ to select the file, then press ENTER.

Playback starts.

Owner's Manual

The included CD-ROM contains an Adobe PDF version of the full owner's manual for the CD player. Please reference this manual for more details about the setup and operation of the CD player and it's features.





www.marantz.com

You can find your nearest authorized distributor or dealer on our website.

marantz[®] is a registered trademark.