

Model DV6200 User Guide

DVD Player







Safety Precautions



CAUTION : TO REDUCE THE RISK OF ELECTRIC SHOCK, DO NOT REMOVE COVER (OR BACK). NO USER SERVICEABLE PARTS INSIDE. REFER SERVICING TO QUALIFIED SERVICE PERSONNEL. The lightning flash with arrowhead symbol, within an equilateral triangle, is intended to alert the user to the presence of uninsulated 'dangerous voltage' within the product's enclosure that may be of sufficient magnitude to constitute a risk of electric shock to persons.



The exclamation point within an equilateral triangle is intended to alert the user to the presence of important operating and maintenance (servicing) instructions in the literature accompanying the appliance.

WARNING:

TO REDUCE THE RISK OF FIRE OR ELECTRIC SHOCK, DO NOT EXPOSE THIS PRODUCT TO RAIN OR MOISTURE. CAUTION:

TO PREVENT ELECTRIC SHOCK, MATCH WIDE BLADE OF PLUG TO WIDE SLOT, FULLY INSERT. ATTENTION:

POUR EVITER LES CHOCS ELECTRIQUE, INTRODUIRE LA LAME LA PLUS LARGE DE LA FICHE DANS LA BORNE CORRE-SPONDANTE DE LA PRISE ET POUSSER JUSQU'AU FOUD.

CAUTION:

This Digital Video Disc Player employs a Laser System.

To ensure proper use of this product, please read this owner's manual carefully and retain for future reference, should the unit require maintenance, contact an authorized service location-see service procedure.

Use of controls, adjustments or the performance of procedures other than those specified may result herein hazardous radiation exposure. To prevent direct exposure to laser beam, do not try to open the enclosure. Visible laser radiation when open the enclosure. DO NOT STARE INTO BEAM.

FCC NOTICE:

This equipment has been tested and found to comply with the limits for a Class B digital device, pursuant to part 15 of the FCC Rules. These limits are designed to provide reasonable protection against harmful interference in a residential installation This equipment generates, uses, and can radiate radio frequency energy and, if not installed and used in accordance with the instructions, may cause harmful interference to radio communications.

However, there is no guarantee that interference will not occur in a particular installation.

If this equipment does cause harmful interference to radio or television reception, which can be determined by turning the equipment off and on, the user is encouraged to try to correct the interference by one or more of the following measures:

- Reorient or relocate the receiving antenna.
- Increase the separation between the equipment and receiver.
- Connect the equipment into an outlet on a circuit different from that to which the receiver is
- connected. - Consult the dealer or an experienced radio/TV technician for help.

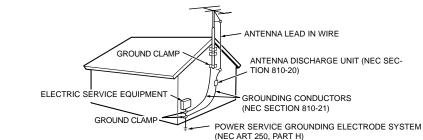
FCC WARNING:

Changes or modifications not expressly approved by the party responsible for compliance could void the user's authority to operate the equipment.

INDUSTRY CANADA REQUIREMENT :

This Class B digital apparatus meets all requirements of the Canadian Interference-Causing Equipment Regulations. Cet appareil numéruque de la classe B respecte toutes les exigences du Règlement sur le matériel brouilleur du Canada.

FIGURE 1 EXAMPLE OF ANTENNA GROUNDING ACCORDING TO NATIONAL ELECTRICAL CODE INSTRUCTIONS CONTAINED IN ARTICLE 810 - "RADIO AND TELEVISION EQUIPMENT"



NOTE TO CATV SYSTEM INSTALLER:

This reminder is provided to call the CATV (Cable-TV) system installer's attention to Article 820-40 of the NEC, that provides guidelines for proper grounding and, in particular, specified that the cable ground shall be connected to the grounding system of the building, as close to the point of cable entry as practical.

IMPORTANT SAFETY INSTRUCTIONS

CAUTION: PLEASE READ AND OBSERVE ALL WARNINGS AND INSTRUCTIONS IN THIS OWNER'S MANUAL AND THOSE MARKED ON THE UNIT. RETAIN THIS BOOKLET FOR FUTURE REFERENCE.

This set has been designed and manufactured to assure personal safety. Improper use can result in electric shock or fire hazard. The safeguards incorporated in this unit will protect you if you observe the following procedures for installation, use and servicing.

This unit is fully transistorized and does not contain any parts that can be repaired by the user.

DO NOT REMOVE THE CABINET COVER, OR YOU MAY BE EXPOSED TO DANGEROUS VOLTAGE. REFER SERVICING TO QUALIFIED SERVICE PERSONNEL ONLY.

1. Read owner's manual

After unpacking this product, read the owner's manual carefully, and follow all the operating and other instructions.

2. Power Sources

This product should be operated only from the type of power source indicated on the marking label. If you are not sure of the type of power supply in your home, consult your product dealer or local power company. For products intended to operate from battery power, or other sources, refer to the operating instructions.

3. Grounding or Polarization

This product is equipped with a polarized alternating current line plug (a plug having one blade wider than the other). This plug will fit into the power outlet only one way. This is a safety feature. If you are unable to insert the plug fully into the outlet, try reversing the plug. If the plug should still fail to fit, contact your electrician to replace your obsolete outlet. Do not defeat the safety purpose of the polarized plug.



AC POLARIZED PLUG

4. Ventilation

Slots and openings in the cabinet are provided for ventilation and to ensure reliable operation of the product and to protect it from overheating. These openings must not be blocked or covered. The openings should never be blocked by placing the product on a bed, sofa, rug or other similar surface. This product should not be placed in a built-in installation such as a bookcase or rack unless proper ventilation is provided or the manufacturer's instructions have been adhered to.

5. Heat

The product should be situated away from heat sources such as radiators, heat registers, stoves, or other products (including amplifiers) that produce heat.

6. Water and Moisture

Do not use this product near water-for example, near a bath tub, wash bowl, kitchen sink. or laundry tub; in a wet basement; or near a swimming pool and the like.

7. Cleaning

Unplug this product from the wall outlet before cleaning. Do not use liquid cleaners or aerosol cleaners. Use a damp cloth for cleaning.

8. Power-Cord Protection

Power-supply cords should be routed so that they are not likely to be walked on or pinched by items placed upon or against them, playing particular attention to cords at plugs, convenience receptacles, and the point where they exit from the product.

9. Overloading

Do not overload wall outlets, extension cords, or integral convenience receptacles as this can result in a risk of fire or electric shock.

10. Lightning

For added protection of this product during storms, or when it is left unattended and unused for long periods of time, unplug it from the wall outlet. This will prevent damage to the product due to lightning and power-line surges.

11. Object and Liquid Entry

Never push objects of any kind into this product through openings as they may touch dangerous voltage points or short-out parts that could result in a fire or electric shock. Never spill liquid of any kind on the product.

12. Attachments

Do not use attachments not recommended by the product manufacturer as they may cause hazards.

IMPORTANT SAFETY INSTRUCTIONS (Cont'd)

13. Accessories

Do not place this product on an unstable cart, stand, tripod, bracket, or table. The product may fall, causing serious injury to a child or adult, and serious damage to the product. Use only with a cart, stand, tripod, bracket, or table



recommended by the manufacturer, or sold with the product. Any mounting of the product should follow the manufacturer's instructions, and should use a mounting accessory recommended by the manufacturer. A product and cart combination should be moved with care. Quick stops, excessive force, and uneven surfaces may cause the product and cart combination to overturn.

14. Disc Tray

Keep your fingers well clear of the disc tray as it is closing. It may cause serious personal injury.

15. Burden

Do not place a heavy object on or step on the product. The object may fall, causing serious personal injury and serious damage to the product.

16. Connecting

When you connect the product to other equipment, turn off the power and unplug all of the equipment from the wall outlet. Failure to do so may cause an electric shock and serious personal injury. Read the owner's manual of the other equipment carefully and follow the instructions when making any connections.

17. Sound Volume

Reduce the volume to the minimum level before you turn on the product. Otherwise, sudden high volume sound may cause hearing or speaker damage.

18. Sound Distortion

Do not allow the product to output distorted sound for a longtime. It may cause speaker overheating and fire.

19. Headphones

When you use the headphones, keep the volume at a moderate level. If you use the headphones continuously with high volume sound, it may cause hearing damage.

20. Laser Beam

Do not look into the opening of the disc tray or ventilation opening of the product to see the source of the laser beam. It may cause sight damage.

21. Disc

Do not use a cracked, deformed, or repaired disc. These discs are easily broken and may cause serious personal injury and product malfunction.

22. Damage Requiring Service

Unplug this product from the wall outlet and refer servicing to qualified service personnel under the following conditions:

- a) When the power-supply cord or plug is damaged.
- b) If liquid has been spilled, or objects have fallen into the product.
- c) If the product has been exposed to rain or water.
- d) If the product does not operate normally by following the operating instructions. Adjust only those controls that are covered by the operating instructions as an improper adjustment of other controls may result in damage and will often require extensive work by a qualified technician to restore the product to its normal operation.
- e) If the product has been dropped or damaged in any way.
- f) When the product exhibits a distinct change in performance-this indicates a need for service.

23. Servicing

Do not attempt to service this product yourself as opening or removing covers may expose you to dangerous voltage or other hazards. Refer all servicing to qualified service personnel.

24. Replacement parts

When replacement parts are required, be sure the service technician has used replacement parts specified by the manufacturer or have the same characteristics as the original part. Unauthorized substitutions may result in fire, electric shock, or other hazards.

25. Safety Check

Upon completion of any service or repairs to this product, ask the service technician to perform safety checks to determine that the product is in proper operating condition.

Table of Contents

Introduction

Safety Precautions2
IMPORTANT SAFETY INSTRUCTIONS 3-4
Table of Contents5
Precautions
Notes on Discs7
Identification of Controls 8-11
Front Panel/Display Window8
Rear Panel
Remote Control
Preparing the Remote Control
Operating with the Remote Control

Connections

Connecting to a TV 12
Connecting to a TV equipped with component
video inputs
Connecting to an Audio System
Connecting to Optional Audio System 15-17
Enjoying Dolby Digital Sound
Enjoying Dolby Pro Logic Surround Sound16
Enjoying 2 Channel Digital Stereo Sound 17
Enjoying DTS Sound

Basic Operation

Basic Playback
Stopping Play
Resume Play
Last Scene Memory
Screen Saver
Dimmer Function 20
Special Playback
Still Picture
Frame Advance
Skipping Chapters and Tracks Forward or Back. 21
How to Set the Video Mode21
To Scan at Fast Forward or Fast Reverse Playback . 22
Playing in Slow-Motion

Operation Using GUI Menu Icons

	General Information	n about GUI	Menu Icons	23
--	---------------------	-------------	------------	----

Detailed Description of each GUI Menu Icon ... 24

Advanced Operation

Using a Title Menu25
Using a DVD Menu25
Changing Subtitle Language
Changing Audio Soundtrack Language
Viewing from another Angle
Producing a 3D Surround Effect
Repeat Play
Storing Markers in Memory to be Viewed
(Listened to) again
Zoom Feature
Random Play
Program Play
Playback with MP3 32-33

Initial Settings

Selection of Initial Settings
Selecting Disc Languages
Selecting Rating Level and Password 36-37
Selecting TV Aspect
Selecting Menu Language
Setting Remote Control Codes
Selecting Progressive Scan
Selecting Digital Audio Output
Others
Table of Languages and Their Abbreviations 43

Reference

Disc Requirements/Copyright Information 44	ł
Before Calling Service Personnel	5
Specifications	5

Precautions

Notes on handling

- When shipping the DVD player, always use the original shipping carton and packing materials. For maximum protection, repack the unit as it was originally packed at the factory.
- Do not use volatile liquids, such as insect spray, near the DVD player. Do not leave rubber or plastic products in contact with the DVD player for a long time. They will leave marks on the finish.
- □ The top and rear panels of the DVD player may become warm after a long period of use. This is normal and not a malfunction.
- □ When the DVD player is not in use, be sure to remove the disc and turn off the power.
- If you do not use the DVD player for a long period, the unit may not function properly in the future. Turn on and use the DVD player occasionally.

Notes on Locating

When you place this DVD player near a TV, radio, or VCR, the playback picture may become poor and the sound may be distorted. In this case, move the DVD player away from the TV, radio, or VCR.

Notes on Cleaning

Use a soft, dry cloth for cleaning.

- For stubborn dirt, soak the cloth in a weak detergent solution, wring well and wipe. Use a dry cloth to wipe it dry. Do not use any type of solvent, such as thinner and benzine, as they may damage the surface of the DVD player.
- □ If you use a chemical saturated cloth to clean the unit, follow that product's instructions.

Warning: Cleaning and adjustment of lenses and/or other components of playback mechanism should be performed by a qualified service technician.


To Obtain a Clear Picture

The DVD player is a high technology, precision device. If the optical pick-up lens and disc drive parts are dirty or worn down, the picture quality becomes poor. To obtain a clear picture, we recommend regular inspection and maintenance (cleaning or parts replacement) every 1,000 hours of use depending on the operating environment. For details, contact your nearest dealer.

Notes on Moisture Condensation

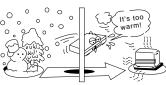
Moisture condensation damages the DVD player. Please read the following carefully.

Moisture condensation occurs, for example, when you pour a cold drink into a glass on a warm day. Drops of water form on the outside of the glass. In the same way, moisture may condense on the optical pick-up lens inside this unit, one of the most crucial internal parts of the DVD player.



Moisture condensation occurs during the following cases.

- When you bring the DVD player directly from a cold place to a warm place.
- When you use the DVD player in a room where you just turned on the heater, or a place where the cold wind from the air conditioner directly hits the unit.
- □ In summer, when you use the DVD player in a hot and humid place just after you move the unit from an air conditioned room.
- U When you use the DVD player in a humid place.



Do not use the DVD player when moisture condensation may occur.

If you use the DVD player in such a situation, it may damage discs and internal parts. Remove the disc, connect the power cord of the DVD player to the wall outlet, turn on the DVD player and leave it "ON" for two or three hours. After two or three hours, the DVD player will have warmed up and evaporated any moisture. Keep the DVD player connected to the wall outlet and moisture condensation will seldom occur.



Notes on Discs

This section shows you how to handle, clean, and store discs.

On Handling Discs

• Do not touch the playback side of the disc.



O Do not attach paper or tape to discs.

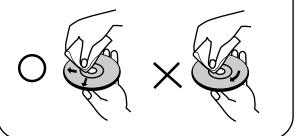


On Storing Discs

- Do not store discs in a place subject to direct sunlight or near heat sources.
- Do not store discs in places subject to moisture and dust such as a bathroom or near a humidifier.
- Store discs vertically in a case. Stacking or placing objects on discs outside of their case may cause warping.

On Cleaning Discs

- Fingerprints and dust on the disc cause picture and sound deterioration. Wipe the disc from the center outward with a soft cloth. Always keep the disc clean.
- If you cannot wipe off the dust with a soft cloth, wipe the disc lightly with a slightly moistened soft cloth and finish with a dry cloth.
- Do not use any type of solvents such as thinner, benzine, commercially available cleaners or anti-static spray for vinyl LPs. They may damage the disc.



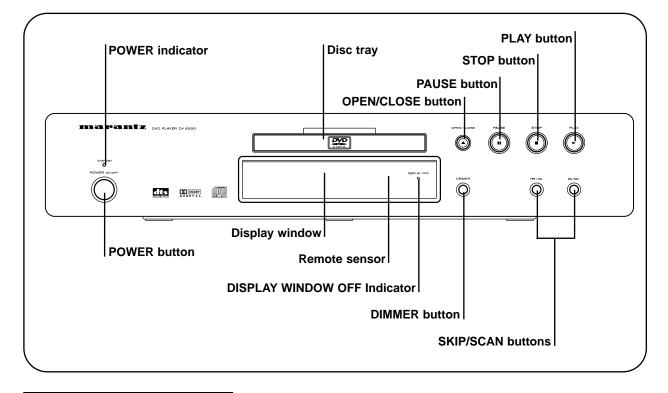
About This Owner's Manual

- This owner's manual explains the basic instructions of this DVD player.
- Some DVD video discs have functions that may not be explained in this owner's manual. Therefore, some instructions may differ from this owner's manual, and there may be extra instructions. In this case, follow the instructions displayed on the TV screen or package.
- " (> " may appear on the TV screen during operation. This icon means the function explained in this owner's manual is not available on that specific DVD video disc.

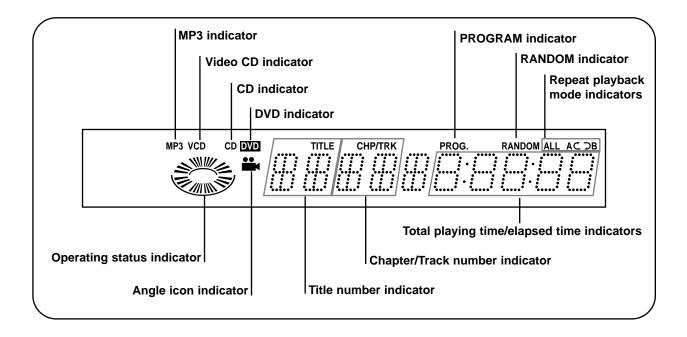
PAGE 8 | INTRODUCTION

Identification of Controls

Front Panel

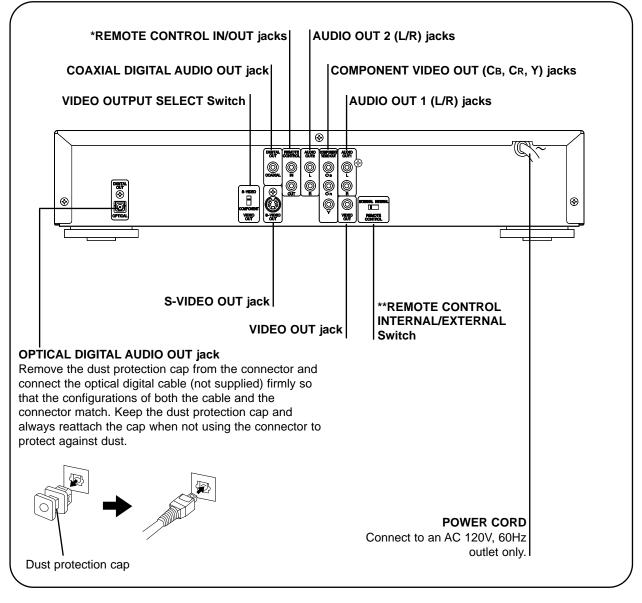


Display Window



Identification of Controls (Cont'd)

Rear Panel



*REMOTE CONTROL IN/OUT jacks

By connecting this DVD player to another Marantz audio component using a supplied System Control cable, you can remotely operate the components as a single system.

- When connecting to component with a remote sensor (such as the SR-14, SR-18, SR-19), be sure to connect the "REMOTE CONTROL IN" jack of this DVD player to the "REMOTE CONTROL OUT" jack of the component with the remote sensor.
- When connecting to component which is not equipped with a remote sensor, be sure to connect the component to the "REMOTE CONTROL OUT" jack of this DVD player.

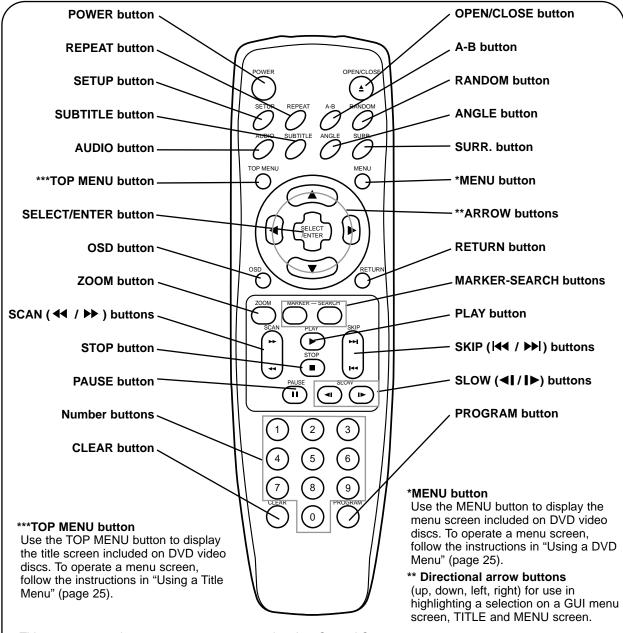
**Remote switch

• When using this DVD player independently, set this switch to "INTERNAL". When using this DVD player in a system with a Marantz tuner or timer equipped with a remote sensor, set the switch to "EXTERNAL".

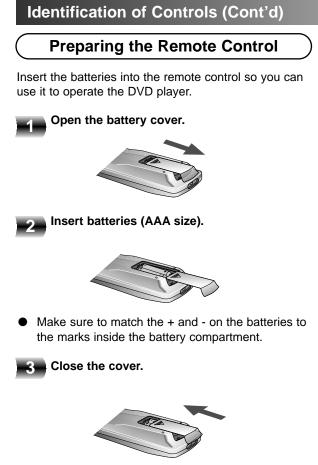
Identification of Controls (Cont'd)

REMOTE CONTROL

You will find instructions for each of the remote control functions in the appropriate sections of this instruction manual.



- This remote control supports two remote control codes: C1 and C2.
- When the unit is shipped from the factory, the remote control is set to C1.
- To set the remote control to C2, hold down both the STOP button and "2" number button on the remote control for at least five seconds. (If the batteries in the remote control are replaced while the remote control is set to C2, the setting will revert C1.)
- To set the remote control back to C1, hold down both the STOP button and "1" number button on the remote control for at least five seconds.
- Also set the remote control codes of the player to the same setting as the remote control. (This setting is set to C1, when the unit is shipped from the factory.)



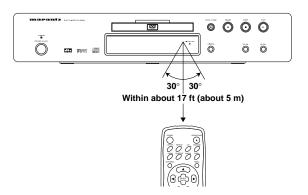
Notes on batteries

- Improper use of batteries may cause battery leakage and corrosion.
- To operate the remote control correctly, follow the instructions.
- Do not insert the batteries into the remote control in the wrong direction.
- Do not charge, heat, open, or short-circuit the batteries.
 Do not throw the batteries into fire.
- Do not leave dead or exhausted batteries in the remote control.
- Do not use different types of batteries together, or mix old and new batteries.
- If you do not use the remote control for a long period of time, remove the batteries to avoid possible damage from battery corrosion.
- If the remote control does not function correctly or if the operating range becomes reduced, replace all batteries with new ones.
- If battery leakage occurs, wipe the battery liquid from the battery compartment, then insert new batteries.
- The batteries should last about one year with normal use.

Operating with the Remote Control

This section shows you how to use the remote control.

Point the remote control at the remote sensor and press the buttons.



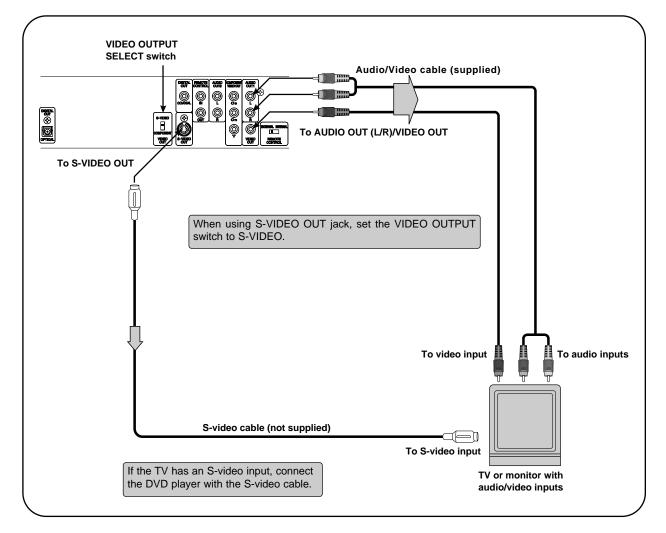
- Distance: About 17 ft (5 m) from the front of the remote sensor
- Angle: About 30° in each direction of the front of the remote sensor
- * Do not expose the remote sensor of the DVD player to a strong light source such as direct sunlight or illumination. If you do so, you may not be able to operate the DVD player with the remote control.

Notes on the remote control

- Point the remote control at the remote sensor on the DVD player.
- O Do not drop or give the remote control a shock.
- Do not leave the remote control near an extremely hot or humid place.
- Do not spill water or put anything wet on the remote control.
- O Do not disassemble the remote control.

Connecting to a TV

Connect the DVD player to your TV.



Notes

- O Refer to the owner's manual of your TV as well.
- Before you connect the DVD player to your TV, be sure to turn off the power and unplug both units from the wall outlet before making any connections.
- Connect the DVD player to your TV directly. If you connect the DVD player to a VCR, the playback picture will be distorted because DVD video discs are copy protected.

A Warning

Do not set the Digital Audio Output of this DVD player to "Dolby Digital" unless you are connecting the DIGITAL OUT jack of this DVD player to an AV decoder that has the Dolby Digital decoding function. High volume sound may damage your hearing as well as the speakers (Refer to "Selecting Digital Audio Output" on page 41).

Connecting to a TV equipped with component video inputs

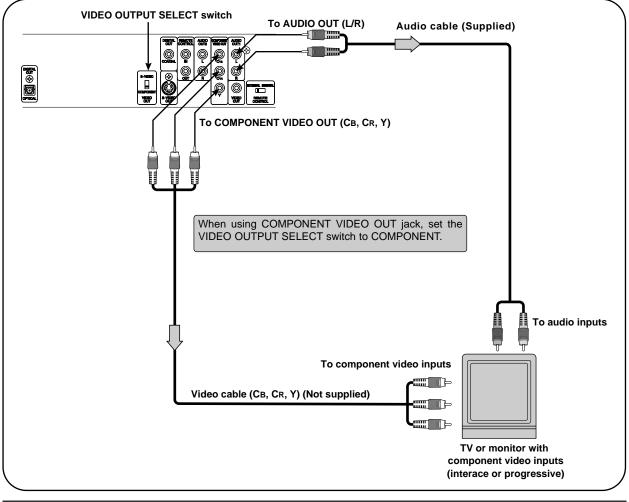
Connect the DVD player to your TV equipped with component video inputs (RCA type).

PROGRESSIVE (ColorStream®Pro): Some TVs or monitors are equipped with component video inputs that are capable of reproducing a progressively scanned video signal. Connecting to these inputs allows you to view the highest quality pictures with less flicker.

INTERACED (ColorStream®): Some TVs or monitors are equipped with component video inputs. Connecting to these inputs allows you to enjoy higher quality picture playback.

To switch the output signal (Progressive/Interaced)

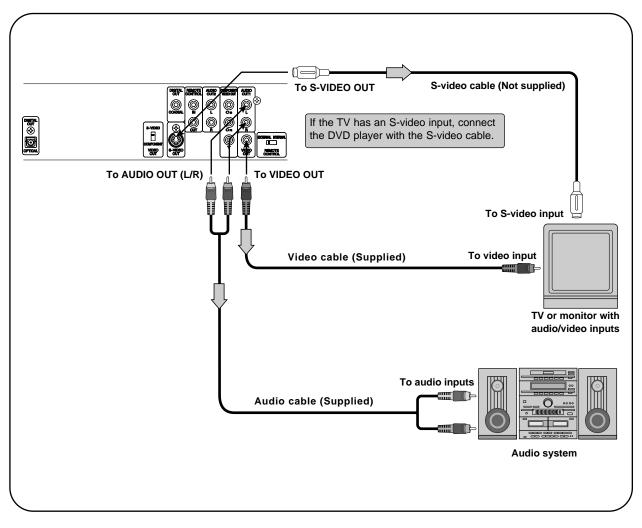
Set the Progressive to "On" on the SETUP menu for Progressive signal, or set the Progressive to "Off" on the SETUP menu for Interaced video signal.



- O Refer to the owner's manual of your TV as well.
- Before you connect the DVD player to your TV, be sure to turn off the power and unplug both units from the wall outlet before making any connections.
- O Actual labels for component video inputs may vary depending on the TV manufacturer. (ex. Y, R-Y, B-Y or Y, CB, CR)
- In some TVs or monitors, the color levels of the playback picture may be reduced slightly or the tint may change. In such a case, adjust the TV or monitor for optimum performance.

Connecting to an Audio System

You can listen to the sound of audio CDs and DVD video discs in stereo.



Notes

- O Refer to the owner's manual of your audio system as well.
- Before you connect the DVD player to other equipment, be sure to turn off the power and unplug all of the equipment from the wall outlet before making any connections.
- If you place the DVD player near a tuner or radio, the radio broadcast sound might be distorted. In this case, move the DVD player away from the tuner and radio.
- The output sound of the DVD player has a wide dynamic range. Be sure to adjust the receiver's volume to a moderate listening level. Otherwise, the speakers may be damaged by a sudden high volume sound.
- Turn off the receiver before you connect or disconnect the DVD player's power cord. If you leave the receiver power on, the speakers may be damaged.

A Warning

Do not set the Digital Audio Output of this DVD player to "Dolby Digital" unless you are connecting the DIGITAL OUT jack of this DVD player to an AV decoder that has the Dolby Digital decoding function. High volume sound may damage your hearing as well as the speakers (Refer to "Selecting Digital Audio Output" on page 41).

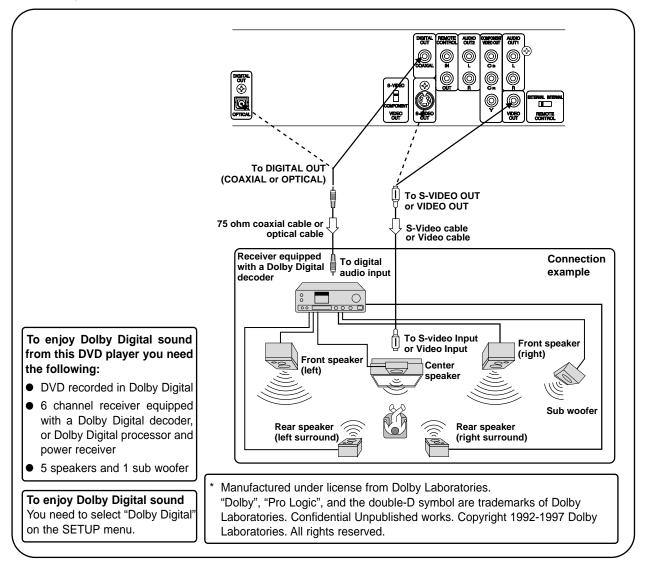
Connecting to Optional Audio System

Enjoying Dolby Digital Sound

You can enjoy the high quality dynamic sound of Dolby Digital, Dolby Pro Logic, and 2 Channel Digital Stereo.

Dolby Digital

Dolby Digital is the surround sound technology used in theatres showing the latest movies, and is now available to reproduce this realistic effect in the home. You can enjoy motion picture and live concert DVD video discs with this dynamic realistic sound by connecting the DVD player to a 6 channel receiver equipped with a Dolby Digital decoder or Dolby Digital processor.



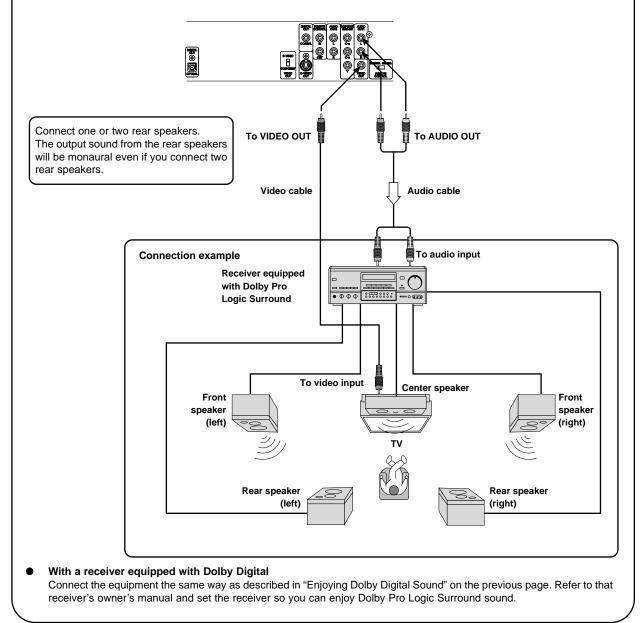
- O Refer to the owner's manual of your audio equipment as well.
- Before you connect the DVD player to other equipment, be sure to turn off the power and unplug all of the equipment from the wall outlet before making any connections.
- The output sound of the DVD player has a wide dynamic range. Be sure to adjust the receiver's volume to a moderate listening level. Otherwise, the speakers may be damaged by a sudden high volume sound.
- Turn off the receiver before you connect or disconnect the DVD player's power cord. If you leave the receiver power on, the speakers may be damaged.

Connecting to Optional Audio System (Cont'd)

Enjoying Dolby Pro Logic Surround Sound

Dolby Pro Logic Surround

You can still enjoy the excitement of Surround Sound even if your A/V receiver does not offer Dolby Digital decoding. If your A/V receiver has a Dolby Pro Logic decoder, refer to the following connection diagram.



A Warning

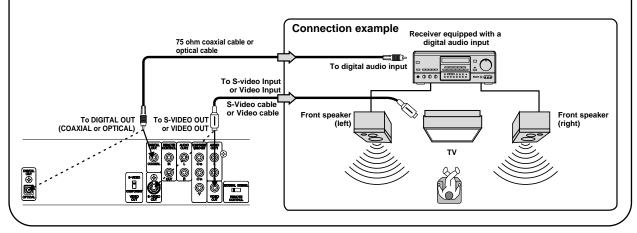
Do not set the Digital Audio Output of this DVD player to "Dolby Digital" unless you are connecting the DIGITAL OUT jack of this DVD player to an AV decoder that has the Dolby Digital decoding function. High volume sound may damage your hearing as well as the speakers (Refer to "Selecting Digital Audio Output" on page 41).

Connecting to Optional Audio System (Cont'd)

Enjoying 2 Channel Digital Stereo Sound

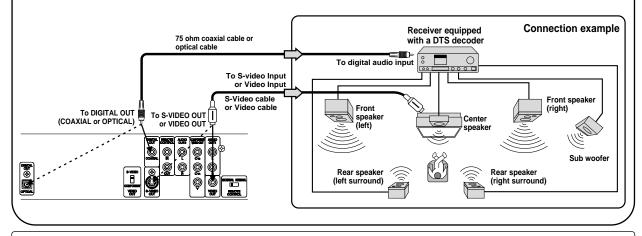
2 Channel Digital Stereo

You can enjoy the dynamic sound of 2 Channel Digital Stereo by connecting this DVD player to a receiver equipped with a digital audio input and speaker system (right and left front speakers).



Enjoying DTS Sound

Introducing DTS Digital Surround™...the finest technology ever invented to transform existing "home theatre" systems into six discrete channels of exceptionally clear, better-than-compact disc, digital audio performance. And DTS Digital Surround is the only 5.1 surround sound format that can deliver this revolutionary 3-dimensional experience through new music recordings on compact discs, original 5.1 soundtracks on motion picture laserdiscs, and soon, a wide variety of products on DVD.



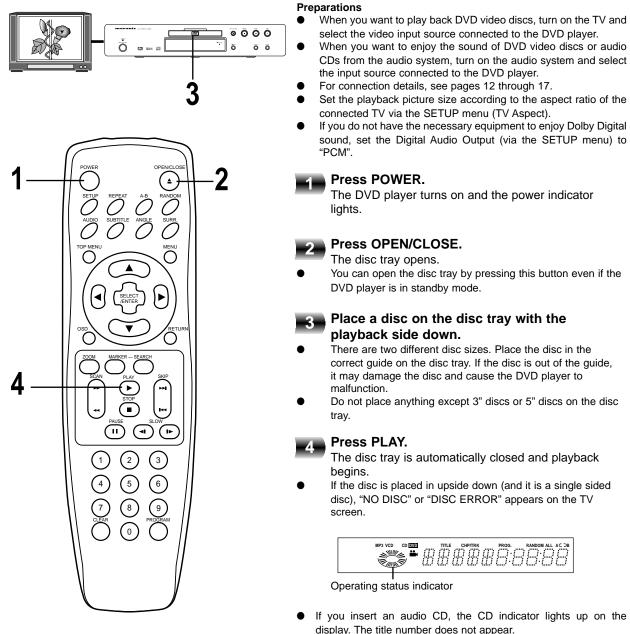
"DTS" and "DTS Digital Out" are trademarks of Digital Theater Systems, Inc.

- O Refer to the owner's manual of your receiver as well.
- Before you connect the DVD player to other equipment, be sure to turn off the power and unplug all of the equipment from the wall outlet before making any connections.
- The output sound of the DVD player has a wide dynamic range. Be sure to adjust the receiver's volume to a moderate listening level. Otherwise, the speakers may be damaged by a sudden high volume sound.
- Turn off the receiver before you connect or disconnect the DVD player's power cord. If you leave the receiver power on, the speakers may be damaged.
- When playing DTS-encoded discs (DVD video discs and audio CDs), excessive noise may be output from the analog stereo jacks. To avoid possible damage to the audio system, you should take proper precautions when the AUDIO OUT jacks of the DVD video player is connnected to an amplification system. To enjoy DTS Digital Surround plaback, an external 5.1 channel DTS Digital Surround decoder system must be connected to the DIGITAL OUT jack of the DVD video player.

Basic Playback



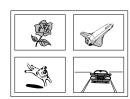
This section shows you the basics on how to play back a DVD video disc.



 After playing back all of the chapters in the title, the DVD player automatically stops and returns to the menu screen.

When a menu screen appears on the TV screen.

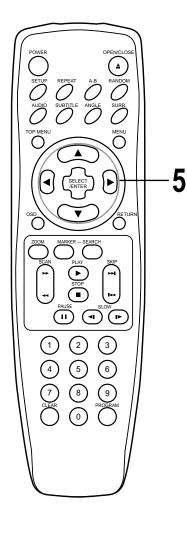
In case of interactive DVDs with control, a menu screen appears on the TV screen. Perform step 5 on page 19 to start play.



Example of interactive DVD On-Screen Menu

Basic Playback (Cont'd)





Video CD

This contains recordings of pictures and sound whose

quality is on a par with that of video tape. This player also supports Video CDs with playback control (Version 2.0).

What is playback control (PBC)?

If a Video CD has "playback control" written on its disc or jacket, it means that particular scenes or information can be selected for viewing interactively with the TV monitor using the menu screen.

5 Press ▲/▼/◀/► and press SELECT/ENTER, or press the numeric button(s), to select the desired item.

Playback of the selected item begins.



Example of interactive DVD On-Screen Menu

 For further information, refer to the disc jacket of the disc you are playing.

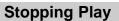
After operation

When the unit is not in use, remove the disc and press POWER to turn off the DVD player.

- O Do not move the DVD player during playback. Doing so may damage the disc and the DVD player.
- O Use the OPEN/CLOSE button on the remote control or DVD player to open and close the disc tray. Do not push the disc tray while it is moving. Doing so may cause the DVD player to malfunction.
- O Do not push up the disc tray or put any objects other than discs on the disc tray. Doing so may cause the DVD video player to malfunction.
- O Keep your fingers well clear of the disc tray as it is closing. Be especially careful with children's fingers around the closing disc tray as there is a risk of personal injury.
- O When " S " appears on the TV screen while a button is pressed, it means that this function is not available on the disc you are playing.
- Depending on the DVD disc, some operations may be different or restricted. Refer to the jacket or case of the disc you are playing.

Basic Playback (Cont'd)





Press STOP during playback.

Resume Play

 When play is stopped, the unit records the point where STOP was pressed (RESUME function).
 Press PLAY and play will resume from this point.

Notes

- This operation works only with discs for which the elapsed playing time appears in the DVD display window during stop.
- O Resume function will be cleared when the STOP is pressed on the STOP mode.
- O The Resume function may not be available on some DVD discs or Video CDs (version 2.0).

Last Scene Memory

This player memorizes last scene for the last disc you have watched. Settings remain in memory even if you remove the disc from the player or switch off the player. If you load a disc that has its settings memorized, Latest Stop Position is automatically recalled.

Notes

- O Settings are stored in memory for use any time.
- O Switching of the audio mode, etc., is automatic on some discs.
- O This player does not memorize if you switch off the player when a DVD or title menu appears on the TV screen.
- The last scene memory function will be cleared when the STOP is pressed on the STOP mode.
- O It does not work with Video CD (version 2.0).

Screen Saver

The screen saver is useful to prevent your display from becoming damaged.

The screen saver picture appears when you leave the DVD player in stop mode for about 5 minutes.

Automatic power off function

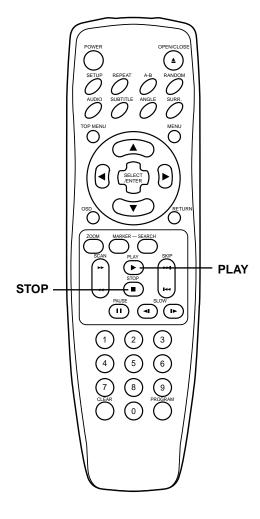
After the Screen Saver has been engaged for about 5 minutes, the DVD player will automatically turn itself off.

Dimmer Function

You can control the Display Window's light in 3 steps. Each you press DIMMER button, the Display Window's light of this unit will be changed in following order.

Normal Light \rightarrow Dimmer Light \rightarrow Display Off \rightarrow Normal Light

 If you select the Display Off mode, the DISPLAY OFF indicator lights.





Screen Saver

Special Playback



۸ PLAY SKIP STOP л. **⊲**I (⊫ PAUSE 2 3

Still Picture (Pause)

Press PAUSE during playback.

- DVD/Video CD
 - The player will be placed in the still picture mode.
 - CD

The player will be placed in the pause mode.

Frame Advance (DVD and Video CD only)

Press PAUSE during still playback.

(Each time you press PAUSE, the picture advances one frame)

To resume normal playback, press PLAY.

Skipping Chapters and Tracks Forward or Back

Skipping forward

Press SKIP ►► during playback.

A chapter (DVD) or a track (CD/Video CD) is skipped each time the button is pressed.

Skipping back

Press SKIP I during playback.

When the button is pressed once midway through a chapter/track, the player returns to the start of that chapter/track. When it is pressed again, a chapter/track is skipped each time the button is pressed.

For your reference:

When I SKIP I is pressed during menu play of video CDs equipped with PBC (Version 2.0), a menu screen may sometimes be recalled.

How To Set The Video Mode

- With certain DVD disc, the playback picture is flickering or Dot Crawl is shown on straight lines. That means Vertical interpolation or De-interlace is not perfectly matched with DVD disc. In that case, the picture quality can be improved with changing video mode.
- To change the video mode, press and hold OSD button on the remote control about 3 seconds during playback of DVD disc. Changed video mode number is displayed on the TV screen. Check whether video quality is improved. You can repeat above procedure until desired picture quality appear.
- · Procedure of video mode is changed;
 - $MODE2 \rightarrow MODE3 \rightarrow MODE4 \rightarrow MODE5 \rightarrow MODE1.$
- If you turn off the the power, the video mode will be back to initial state (MODE1).

Special Playback (Cont'd)

You can play back discs at various speeds.



To Scan at Fast Forward or Fast Reverse Playback.

Press the SCAN ◀ or ▶ button during playback.



- The speed of advance (reverse) is relatively slow at first. When the button is pressed again, the speed becomes faster. (Each time the button is pressed, the speed increases up to 4 steps (DVD) or 3 steps (Video CD/CD).)
- The speed will be retained even after the button is released.

To return to normal playback, press PLAY.

Note

- The DVD player does not play back sound during the high speed reverse and forward playback of DVD video discs.
 However, the DVD player plays back sound during fast forward or fast reverse playback of audio CDs.
- O Subtitles do not appear on the screen during scan playback.

Playing in Slow-Motion (DVD and Video CD only)

Press SLOW **◄**I or I► during playback.

The playback speed becomes 1/16 of the normal speed. [TV screen]

◀ 1/16



- The speed of slow-motion is slow at first. When the button is pressed again, the speed becomes faster. (Each time the button is pressed, the speed increase up to 4 steps.)
- The speed will be retained even after the button is released.

To return to normal playback, press PLAY.

- O The sound is muted during slow-motion playback.
- The DVD player can not play back Video CDs in reverse slow motion.
- O The DVD player can not play back Audio CDs in slow motion.

General Information about GUI Menu Icons

This unit features GUI Menu Icons showing disc information (title/chapter/track number, elapsed playing time, audio/subtitle language, angle, and sound) and player information (repeat play, play mode, marker, etc.). Some icons only show the indicated information. Other icons allow the settings to be changed.

Common procedures



• Title function can be accessed from the stop mode.

dise

disĉ

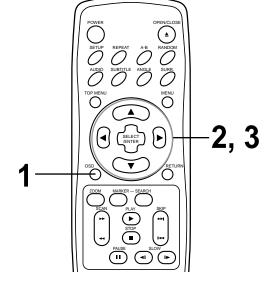
\mathbf{Y} Press \mathbf{A}/\mathbf{V} to select the desired item.

• The current selected item is indicated by a yellow frame on its GUI menu icons.

Press **√** to select the desired setting.

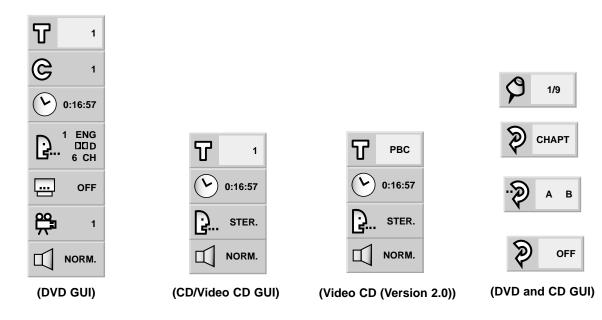
- When numbers are displayed (e.g. title number), the numeric buttons can also be used for setting instead of <>>.
- For some functions, the setting will be registered immediately; for others, SELECT/ENTER must be pressed.

To clear the GUI Menu Icons, press OSD again.



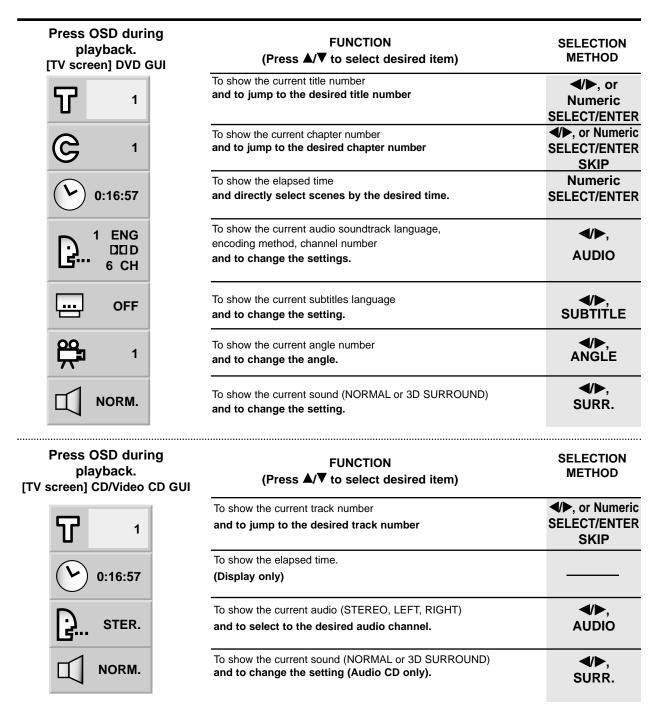
Examples of GUI Menu Icons.

(The screens may differ depending on the disc contents.)



Detailed Description of each GUI Menu Icon

You can view information about a disc and its operational status on the TV screen.



Note

O Some DVD discs may not provide all of the above GUI menu icons.

Using a Title Menu

Some movie discs may contain two or more titles. If the disc has a title menu recorded on it, the TOP MENU button can be used to select the movie title. (The details of operation differ depending on the disc used.)

Selecting a title may not be possible on certain DVD discs.



Press TOP MENU.

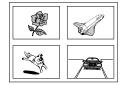
A list of the titles on the disc is displayed.

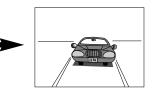


Pressing TOP MENU again to resume play from the scene when TOP MENU was first pressed.

Resume play may not be possible on certain discs.

Press ▲/▼/◀/▶ and press SELECT/ENTER or PLAY, or press the numeric button(s), to select desired title.

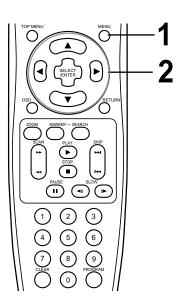




The selected title now starts playing.


Using a DVD Menu

Some DVDs have unique menu structures called DVD menus. For example, DVDs programmed with complex contents provide guide menus, and those recorded with various languages provide menus for audio and subtitle language. Although the DVD menu's contents and operation differ from disc to disc, the following explains the basic operation when this feature is used.



Press MENU during play.

The DVD menu available on the disc is now displayed.



Pressing MENU again resumes play from the scene when MENU was first pressed.

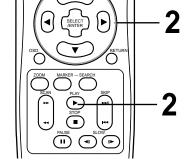
• Resume play may not be possible on certain discs.

Press A/V/A and press SELECT/ENTER, or press the numeric button(s), to select desired item.



The selected item is now executed.

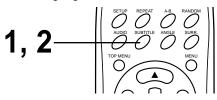




Changing Subtitle Language

It is possible to change the subtitle language to a different language from the one selected at the initial settings. (See page 35 for further info.)

This operation works only with discs on which multiple subtitle languages are recorded.

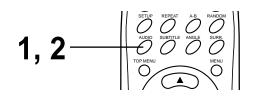


Notes

- 0 In some cases, the subtitle language is not changed to the selected one immediately.
- When a disc supporting the closed caption is played, the 0 subtitle and the closed caption may overlap each other on the TV screen. In this case, turn the subtitle off.
- 0 When the desired language is not selected even after pressing the button several times, it means that the language is not available on the disc.
- \mathbf{O} When the power is turned on or the disc is removed, subtitles appears in the language selected at the initial settings. If this language is not recorded on the disc, the disc's priority language appears.

Changing Audio Soundtrack Language

It is possible to change the audio soundtrack language (or encoding method, channel number) to a different language from the one selected at the initial settings in case of DVD disc. (See page 35 for further info.) This operation works only with discs on which multiple audio soundtrack languages are recorded. And it is possible to change the audio channel in case of audio CD.



Notes

- When the desired language is not selected even after Ο pressing the button several times, it means that the language is not available on the disc.
- When the power is turned on or the disc is removed, the 0 language heard is the one selected at the initial settings. If this language is not recorded on the disc, only the available language on the disc will be heard.
- Some discs may not respond to Audio feature. 0



Press SUBTITLE during playback.

When no subtitles are recorded, "OFF" will be displayed instead of the language number.





Press SUBTITLE repeatedly until the desired language is selected.

Number of the subtitle language being played back is shown.



To eliminate the On Screen Subtitles.

Press SUBTITLE repeatedly to select OFF at step 2.



Press AUDIO during play.

Number of the audio soundtrack language being played back.

> FNG 6 CH

Press AUDIO repeatedly until the desired language (or encoding method, channel number) is selected.

$\left[\cdot \right]$	2	FRE
<u> </u>		6 CH

CD/Video CD

Press AUDIO during play.



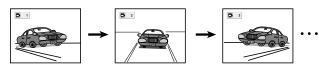
Press AUDIO repeatedly until the desired sound is selected.

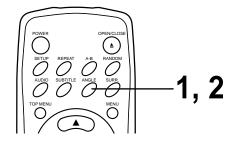




Viewing from another Angle

Some DVDs may contain scenes which have been shot simultaneously from a number of different angles. For these discs, the same scene can be viewed from each of these different angles using the ANGLE button. (The recorded angles differ depending on the disc used.)





Press ANGLE during playback.

Number of angle being played back.





Press ANGLE repeatedly until the desired angle is selected.



For your reference

- The ANGLE indicator will blink in the DVD display window at scenes recorded at different angles to indicate that angle switching is possible.
- The angle number can be programmed beforehand; the angle will be switched to the selected number when the ANGLE indicator blinks.

Note

 This function only works for discs having scenes recorded at different angles.

Producing a 3D Surround Effect

This unit can produce a 3D Surround effect, using 3D Surround Sound technology, which simulates multi-channel audio playback from two conventional stereo speakers instead of the five or more speakers normally required to listen to multi-channel audio from a home theatre. This feature works with DVD discs encoded with Dolby Pro Logic and Dolby Digital audio tracks.



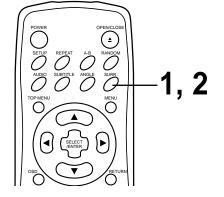
Press SURR. during playback.

Each time this button is pressed, the TV screen display changes.



Press SURR. repeatedly until the desired sound is selected.





- This 3D Surround effect may not be available on some DVD discs or audio CD, such as those recorded with a mono audio soundtrack.
- Turn off the TV surround sound and other surround effects when using this 3D surround effect.
- O For best 3D Surround effect using only two speakers it is recommended that the two speakers be positioned approximately 8' to 10' apart, and the listening position should be 8' to 10' away from the speakers.
- During linear PCM playback (sampling frequency 96 kHz), the 3D Surround effect may not be available.

Repeat Play

Repeating viewing (listening) Press REPEAT during playback.

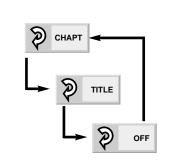
Each time this button is pressed, the TV screen changes as shown below and the disc will repeat a chapter or title (DVD) or a track (CD/Video CD).

• DVD

Repeat of chapter being played

Repeat of title

being played

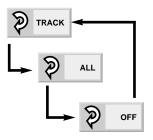


Cancel repeat mode (normal play)

CD/Video CD

Repeat of track being played

Repeat of entire disc contents



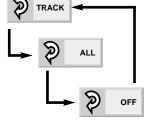
Cancel repeat mode (normal play)

To enjoy program repeat play (CD/Video CD)

If REPEAT is pressed during program play, repeat play is operated as below.

Repeat of the current programmed track

Repeat of all programs



Cancel repeat mode (Program play)

To return to normal play

Press REPEAT several times until "OFF" is displayed.



Repeating sections between two specific points (A-B repeat)

Press A-B during play at the point where repeat play is to start (A).



• You can select "OFF" at this step by pressing CLEAR.

Pre rep

Press A-B during play at the point where repeat play is to be concluded (B).



Repeat play of the selection between points A and B starts.

To return to normal play

Press A-B once "OFF" is displayed.



- Repeat play works only with discs for which the elapsed playing time appears in the DVD display window during playback.
- Repeat play may not work correctly with some DVDs and some Video CDs.
- A-B repeat play works only within a title DVD or a track CD/Video CD.
- Some subtitles recorded around point A or B may fail to appear (DVD).

Storing Markers in Memory to be Viewed (Listened to) again <u>disc disc</u>

Storing a MARKER in the DVD memory is similar to marking your page in a book. It allows you to quickly return to any point on the disc.

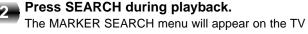
Storing a marker in the memory

Press MARKER during play at the starting point to be viewed (listened to) again.



Indicates "1/9" is stored in the memory. Up to 9 marks can be stored in the memory.

Recalling/Clearing a marker

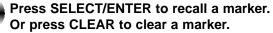


screen.



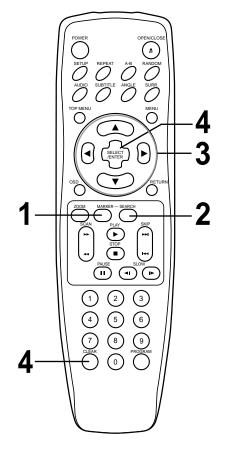


Press **√** to select the marker to be



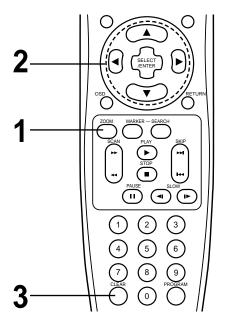
Play resumes from the point corresponding to the selected marker, or the selected marker is cleared.

- These operations work only with discs for which the elapsed playing time appears in the DVD display window during playback or stop.
- O Some subtitles recorded around the marker may fail to appear (DVD).
- O All the markers are cleared when the power is turned off or the disc is removed.
- O The marker is not stored when the DVD or title menu is displayed on the TV screen.



Zoom Feature

The Zoom function allows you to enlarge the video image and to move through the enlarged image.



٢

Press ZOOM during playback or still playback to activate the Zoom function. If you further press ZOOM repeatedly, the magnification level increases (6 steps).



Press $A/V/ \ll$ buttons to move through the zoomed picture.



Press CLEAR to resume normal playback.

Notes

- Some discs may not respond to the Zoom feature. \mathbf{O}
- Zoom does not work on subtitles or menus included on \mathbf{O} DVD video discs.

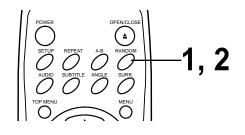


Random Play

Note: This function only works with karaoke DVD, Audio CD and Video CD. Random does not work with DVD movie discs.

You can playback titles or tracks in random order. (Random playback)

The DVD player automatically selects the titles on a DVD video karaoke disc only and plays them back randomly.





Random play (Karaoke DVD, Video CD or CD)



Press RANDOM during normal playback or stop mode.

The DVD player automatically starts random plavback and the RANDOM indicator in the DVD display window appears.

To resume normal playback, press RANDOM.

The RANDOM indicator in the DVD display window disappears.

- 0 Random playback may not be possible on certain discs.
- If you press the SKIP I or by button during random 0 playback, the DVD player goes to another track randomly and starts playback.

disc

Program Play

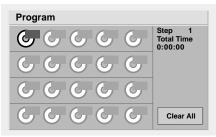
The player plays the tracks on the disc in the order you specify.

Note: Program play function is possible only with audio CDs. It does not work with DVD movie discs and Video CDs (Version 2.0).



Press PROGRAM on the stop mode.

The program playback screen appears on the TV screen.



• To exit the screen, press PROGRAM or RETURN.

Press $A/\nabla/\langle \rangle$ and press the numeric button(s), to select the desired track number.



Repeat step 2 to select another track.

• Up to 20 tracks can be programmed.



Press PLAY to exit the screen.

The selected track is stored in the memory and play now begins in the programmed sequence.

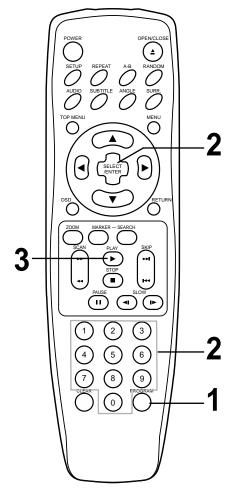
After playback of all tracks programmed Play is stopped.

Clearing the program

• To clear the programmed tracks one by one

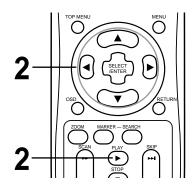
Press $A/\nabla/\langle \rangle$ to select the unwanted number and then press CLEAR.

To clear all the programmed tracks



Playback with MP3

MРЗ

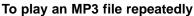


To play an MP3 file

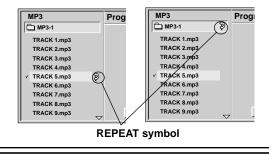


The MP3 menu is displayed

MP3	Program
D MP3-1	
✓ TRACK 1.mp3	
TRACK 2.mp3	
TRACK 3.mp3	
TRACK 4.mp3	
TRACK 5.mp3	
TRACK 6.mp3	
TRACK 7.mp3	
TRACK 8.mp3	
TRACK 9.mp3	Clear All



- If you press REPEAT once during play, the current MP3 file will play repeatedly.
- If you press REPEAT twice during play, the all MP3 files on the disc will play repeatedly.
- If you press REPEAT three times, the repeat play will be cancelled.



Notes

- O The file name is only displayed in English.
- O If there is an impossible code to display, it will be displayed underlined (_) instead of English.
- O This unit can play up to 200 files per disc. A disc recorded with more than 200 files cannot be played.
- O Disc format is compatible with ISO9660 only.
- If you record MP3 files using the software which cannot create a FILE SYSTEM, for example "Direct-CD" etc., it is impossible to playback MP3 files. We therefore recommend that you use "Easy-CD Creator", which creates an ISO9660 file system.
- O A single session disc requires MP3 files in the first track. If there is no MP3 file in the 1st track, it cannot playback MP3 files. If you wish to playback MP3 files, format all the data in the disc or use a new one.
- O If there are already data files which are not MP3 files on the CD-R disc, please, do not use that disc; use a new one instead. However, if the disc is a CD-RW disc, this does not apply.

Press ▲/▼ button to select the desired MP3 file and then press PLAY to start playback of the file.

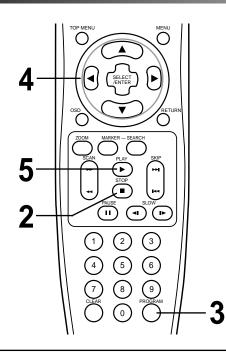
MP3	Program
D MP3-1	
TRACK 1.mp3	
TRACK 2.mp3	
TRACK 3.mp3	
TRACK 4.mp3	
✓ TRACK 5.mp3	
TRACK 6.mp3	
TRACK 7.mp3	
TRACK 8.mp3	
TRACK 9.mp3	Clear All

For your reference

- Press SKIP ► or SKIP ◄ to play the next file or previous file during playback.
- Press OSD to move to the next page.
- Press PAUSE to enter the pause mode, press PLAY or PAUSE again to return to normal playback.
- Press STOP to stop the playback.

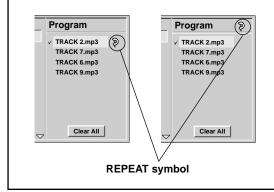
Playback with MP3 (Cont'd)

MРЗ



To play an MP3 file repeatedly

- If you press REPEAT button once during play, the current MP3 file will play repeatedly.
- If you press REPEAT button twice during play, the all MP3 files on the program list will play repeatedly.
- If you press REPEAT button three times, the repeat play will be cancelled.



Clearing the program

To clear the program one by one

In the Program Edition mode, press $A/\nabla/\langle \rangle$ to select the unwanted MP3 file on the program list and then press CLEAR.

• To clear all the programs

In the Program Edition mode, press $A/\nabla/\langle \rangle$ to select the "Clear All" and press SELECT/ENTER.

To program play an MP3 file

Load an MP3 disc.

The MP3 menu is displayed.

Press STOP to stop playback.

Press PROGRAM to enter the Program Edition mode in the stop mode.

The E mark appears on the right of the word Program on the right side of MP3 menu.

Press ▲/▼ to select the desired MP3 file and then press SELECT/ENTER to add the MP3 file to the program list.

- Repeat steps 4 to select another track.
- Up to 60 files can be programmed.

MP3	Program E
D MP3-1	TRACK 2.mp3
TRACK 1.mp3	TRACK 7.mp3
TRACK 2.mp3	TRACK 6.mp3
TRACK 3.mp3	TRACK 9.mp3
TRACK 4.mp3	
TRACK 5.mp3	
TRACK 6.mp3	
TRACK 7.mp3	
TRACK 8.mp3	
TRACK 9.mp3 🤝	Clear All

Press PLAY to play.

The playback now begins in the programmed sequence.

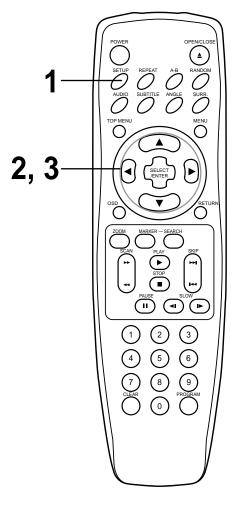
MP3	Program
П МРЗ-1	✓ TRACK 2.mp3
TRACK 1.mp3	TRACK 7.mp3
TRACK 2.mp3	TRACK 6.mp3
TRACK 3.mp3	TRACK 9.mp3
TRACK 4.mp3	
TRACK 5.mp3	
TRACK 6.mp3	
TRACK 7.mp3	
TRACK 8.mp3	
TRACK 9.mp3	Clear All

If you want to enter the main menu, press < button.

After playback all tracks programmed Play is stopped.

Selection of Initial Settings

Once the initial settings have been completed, the player can always be operated under the same conditions (especially with DVD discs). The settings will be retained in the memory until they are changed, even if the power is switched off.



Selection of initial settings

Press SETUP in the stop or playback mode. The SETUP menu is displayed.



Press \blacktriangle/∇ to select the desired item.

The screen will show the current setting for the selected item, and the alternate setting(s).

- Disc Audio (see page 35.)
- Disc Subtitle (see page 35.)
- Disc Menu (see page 35.)
- Rating (see page 36.)
- Password (see page 37.)
- TV Aspect (see page 38.)
- Menu Language (see page 39.)
- Progressive Scan (see page 40.)
- Digital Audio Output (see page 41.)
- Others (see page 42.)



• Some items require additional steps. (See the respective page.)

When the alternate setting is selected the screen returns to the Initial Settings display.

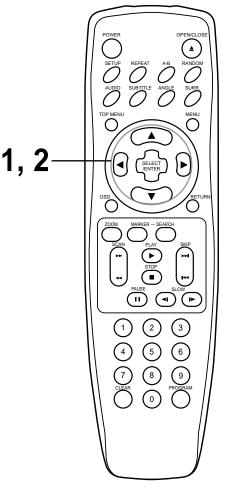
To exit SETUP menu

Press SETUP, RETURN or PLAY.

Selecting Disc Languages

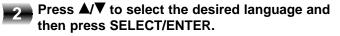
This is to select the audio soundtrack language, subtitle language and the language used in title menus or DVD menus which will always be used for every disc to be played back.

When you play back a DVD video disc, the DVD player automatically displays the pre-selected subtitle language if it is included on the disc.



1 At the setup screen, press ▲/▼ to select "Disc Audio" and press ►.





Disc Au	udio	√Original
O Disc Su	ubtitle	English
Disc M	enu	French
Rating		German
Passwo	ord	Spanish
TV Asp	ect	Italian
Menu L	anguage	Chinese
Progres	ssive Scan	Polish
Digital	Audio Output	Hungarian
© Digital		Russian
Others		Other

Original :The original language of each disc will be selected. **English** : The English will be Selected.

Other : Another language can be selected. You can input 4-digit language code. (Refer to the language codes on page 43. Press CLEAR if an incorrect language code is entered.)

The "Disc Subtitle" and "Disc Menu" are selected by the same method.

Note

O If the language selected is not available on the disc, the original language designated by each disc will be selected.

Selecting Rating Level and Password

This is to prohibit the playing of specified DVDs which are unsuitable for children.

 Some DVD discs contain a restriction level which enables parents to remove scenes or prevent playback of discs by children. DVD players are equipped with a password designed to prevent children from changing the level.

Selecting rating level (DVD only)

At the SETUP screen, press ▲/▼ to select "Rating" and press ►.

Disc Audio	8
O Disc Subtitle	7
Disc Menu	6
Rating	5
Password	4
TV Aspect	3
Menu Language	2
Progressive Scan	1
Digital Audio Output	▶Unlock
Others	



8 Blocked
7 Blocked
√6
5
4
3
2
1
Unlock

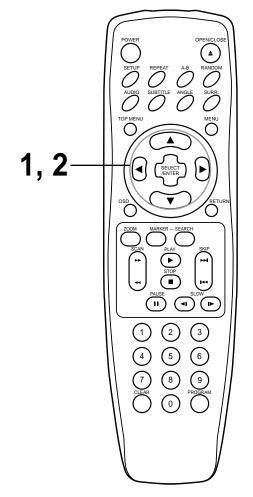
You cannot play DVD video discs rated higher than the level you selected unless you cancel the parental lock function. For example, when you select level 7, discs rated higher than level 7 are blocked and cannot be played.

The parent lock level is equivalent to the following USA movie ratings.

Level 7: NC-17	Level 6: R	Level 4: PG 13
Level 3: PG	Level 1: G	

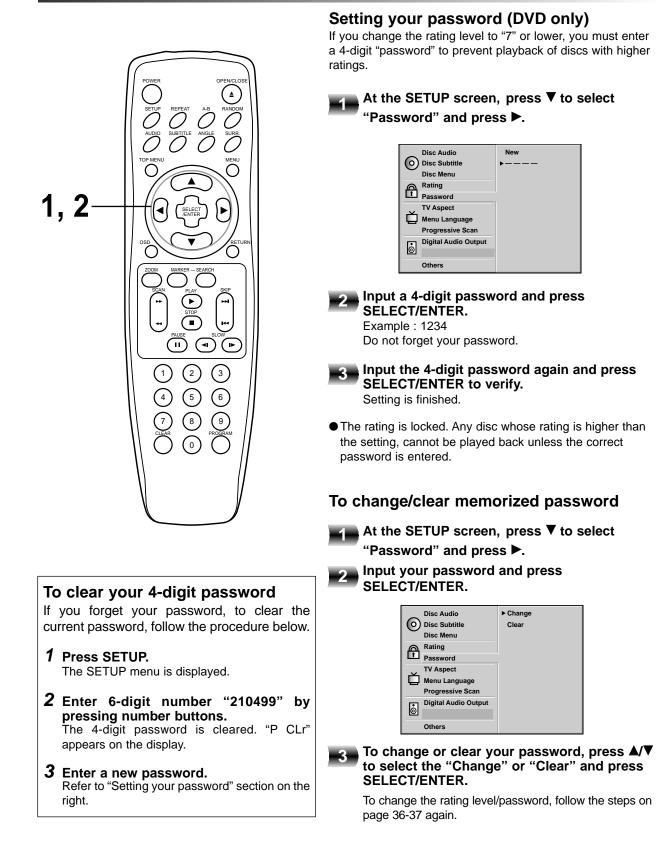
 Some titles do not match with the rating level described as above.

If you change the level and enter a password, playback of all DVDs with ratings higher than your selection will be blocked, unless the correct password is entered again. For example: if you change the level to "5", the DVD player will not play discs with ratings of "6", "7" or "8" unless the correct password is entered on the remote control.



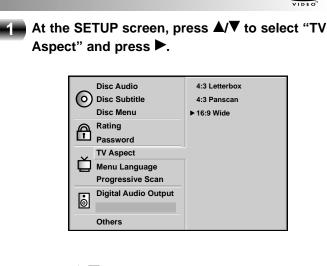
Selecting Rating Level and Password (Cont'd)





Selecting TV Aspect

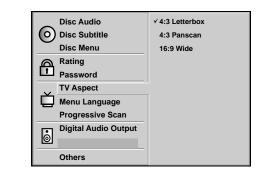
Select the appropriate screen type according to your TV set; conventional size screen (4:3) or wide-screen (16:9).



DVD



Press \blacktriangle/∇ to select the desired Aspect and press SELECT/ENTER.

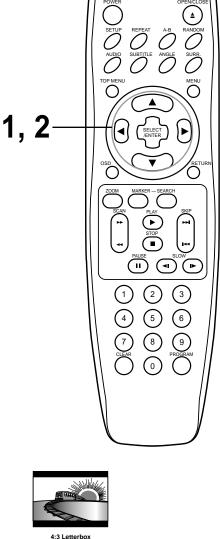


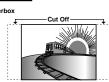
4:3 Letterbox : The video material not formatted in the Pan & Scan style is played back in the letterbox style (black bands appear at top and bottom of screen).

4:3 Panscan : Select when a conventional TV set is connected. The video material formatted in the Pan & Scan style is played back in that style (the left and right edges are cut off).

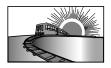
16:9 Wide : Select when a wide-screen TV set is connected. Played in "FULL" size. (Setting the wide-screen TV to "FULL" mode is also necessary.)

 * Each screen shows an example when the video material for a wide-screen is played.
 (This setting does not affect the video material for conventional size.)







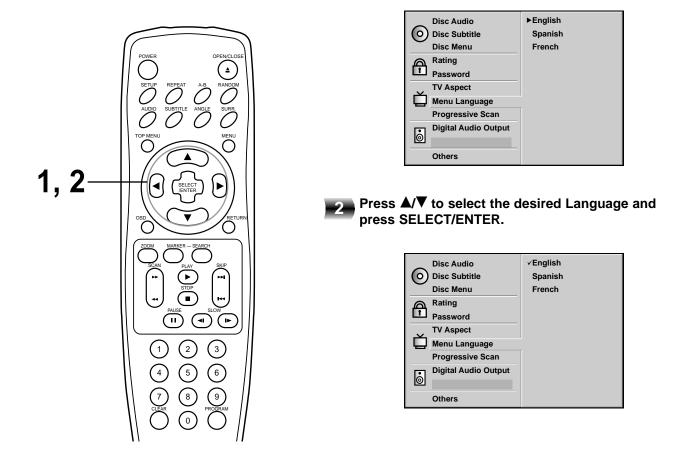




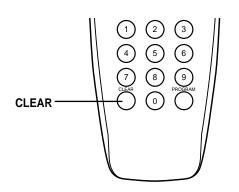
Selecting Menu Language

Selects language for SETUP menus and displays on the TV.

1 At the SETUP screen, press ▲/▼ to select "Menu Language" and press ►.



Setting Remote Control Codes



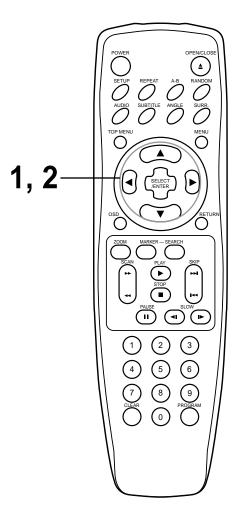
- This DVD player support two remote control codes : C1 and C2.
- When the unit is shipped from the factory, the remote code is set to C1.
- To change the remote control cods, press and hold CLEAR button for at least five seconds.
- Changed Remote control codes is displayed in the Display window.
- Set the remote control codes of the Remote control to the same setting (page 10).

- This setting can not be used if a disc is playing.
- If a DVD has been loaded, be sure to press STOP twice before proceeding.

Selecting Progressive Scan

If your television is high-definition or "digital ready" television, you may take advantage of the DVD Player's progressive scan output for the highest video resolution possible. Make the component video connections as shown on page 13 or you may connect the component video jacks directly to the component video or HD component inputs on your TV or monitor. Once the connection is made, the progressive scan circuitry must be activated by changing the SETUP menu.

Note: The progressive scan capability is not operational with standard analog component video connections.



At the SETUP screen, press ▲/▼ to select "Progressive Scan" and press ►.

	Disco De Audio	►Off
0	Disco De Subtitulo	On
	Disco De Menu	
a	Indice	
	Contrasena	
	Aspecto TV	
	Menu De Idioma	
	Progressive Scan	
	Salida De Audio Digital	
Ø		
	Otros	



Press \blacktriangle/∇ to select the desired Progressive mode (On or Off) and press SELECT/ENTER.

	Disco De Audio	Off
(\circ)	Disco De Subtitulo	√ On
	Disco De Menu	
	Indice	
	Contrasena	
~	Aspecto TV	
Ŭ	Menu De Idioma	
	Progressive Scan	
6	Salida De Audio Digital	
0		
	Otros	

- Off: If you are using the COMPONENT VIDEO OUT jacks, but are connecting the DVD player to a standard (analog) television, set the Progressive mode to "Off".
- On: If you are using the COMPONENT VIDEO OUT jacks for connection to a TV that is compatible with a progressive scan signal, set the Progressive mode to "On".

Notes

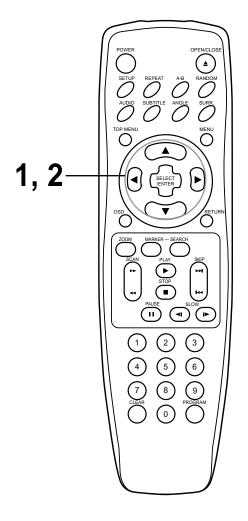
 The Progressive function only works when VIDEO OUTPUT SELECT switch on the rear panel is set to COMPONENT/ PROGRESSIVE SCAN.

A Warning

Once the setting for progressive scan output is entered, an image will only be visible on a progressive scan compatible video display. If you change the setting to "On" in error, you must reset the unit by first pressing the STOP to stop any disc that is playing. Next, press the STOP again and hold it for five seconds before releasing it. The video output will be restored to the standard setting, and a picture will once again be visible on a conventional analog display.

Selecting Digital Audio Output


Each DVD disc has a variety of audio output options. Set the player's Digital Audio Output according to the type of audio system you use.



	OUTPUT		
Playback Disc	Stream/PCM	Dolby Digital/ PCM	PCM only
96 kHz Linear PCM DVD	PCM	РСМ	PCM
DTS DVD	TS DVD DTS bit Stream		DTS bit Stream
Dolby Digital DVD Dolby Digital bit Stream		Dolby Digital bit Stream	PCM
MPEG DVD	MPEG bit Stream	PCM	PCM
Audio CD/ Video CD	РСМ	PCM	PCM
DTS Audio CD	DTS bit Stream	DTS bit Stream	DTS bit Stream



At the SETUP screen, press ▲/▼ to select Digital Audio Output and press ►.



Press ▲/▼ to select the desired output and press SELECT/ENTER.

You can select Digital Audio Output or Sampling Frequency item by pressing SELECT/ENTER.

Digital Audio Output

DOLBY DIGITAL/PCM: Select "DOLBY DIGITAL/PCM" if an active digital output is supplied to a Dolby Digital decoder, (or an amplifier or other equipment with Dolby Digital decoder).

Stream/PCM: Select "Stream/PCM" if an active digital output is supplied to an amplifier or other equipment with DTS decoder, Dolby Digital decoder and MPEG decoder.

PCM: Select "PCM" if an active digital output is supplied to an amplifier or other equipment with linear PCM only (or MD recorder or DAT deck).

Sampling Frequency

To change the Sample Frequency setting, first select the desired digital audio output type as indicated above. If your A/V receiver or surround processor is NOT capable of handling 96kHz signals, select the 48kHz option. When this choice is made, this unit will automatically convert any 96kHz signals to a 48kHz output so that your system is capable of decoding them.

If your A/V receiver or surround processor is capable of handling 96kHz signals, select the 96kHz option. When this choice is made, this unit will pass each type of signal through without any further processing.

- If an active digital audio output signal is supplied to a receiver or other equipment without a corresponding digital decoding capability, a very loud noise may be produced which could permanently damage the speakers.
- The DTS DVD disc sound is played back only when the DVD player is connected to a receiver with a DTS decoder.

Others

The DRC, Vocal, PBC and Video settings can be changed.



At the SETUP screen, press ▲/▼ to select "Others" and press ►.

Disc	Audio	► DRC On	
O Disc	Subtitle	Vocal On	
Disc	Menu	PBC On	
Rati	ng	Video On	
Pase	sword		
TV A	spect		
🔲 🛄 Men	u Language		
Prog	ressive Scan		
Digi	tal Audio Output		
o			
Othe	ers		



The setting of the selected item are changed between On and Off.

■ DRC (Dynamic Range Compression) On/Off

- **On:** Select this option to turn on the Dynamic Range Compression circuitry so that the dialogue remains clear even at low volume levels.
- **Off:** Select this option to turn off the Dynamic Range Compression and have the soundtrack presented exactly as it was created.

Vocal On/Off

Set to On only when a multi-channel karaoke DVD is being played. The karaoke channels on the disc will then be mixed into a normal stereo sound.

■ PBC On/Off

Set Playback Control (PBC) to On or Off

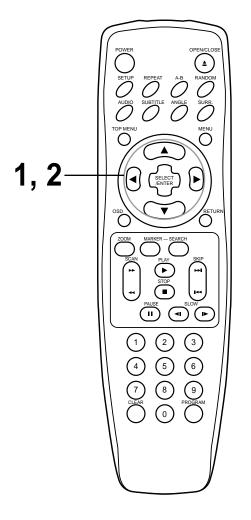
- **On:** Video CDs with PBC are played back according to the PBC.
- **Off:** Video CDs with PBC are played back in the same way Audio CDs.

■ Video On/Off

Setting this option to Off is one of the best ways to achieve optimum sound quality from Audio CD playback and video output will be cut.

Notes

- O The DRC function works only during playback of Dolby Digital recorded discs.
- O The level of Dynamic Range Compression may differ depending on the DVD disc.
- O When playing karaoke, connect appropriate audio equipment (such as an amplifier) to the DVD video player.



About DRC (Dynamic Range Compression)

With the DVD format you have the opportunity to hear a program's soundtrack in the most accurate and realistic presentation possible, thanks to the use of digital audio technology. However, in certain instances you may wish to slightly compress the dynamic range of the audio output (the difference between the loudest sounds and the quietest ones) so that you may listen to a movie at a lower volume without losing dialogue intelligibility.

Table of Language and Their Abbreviations

Enter the appropriate code number for the initial settings "Audio", "Subtitle" and/or "Menu" (See page 35).

Code	Language	Code	Language	Code	Language	Code	Language
6565	Afar	7079	Faroese	7678	Lingala	8375	Slovak
6566	Abkhazian	7082	French	7679	Laothian	8376	Slovenian
6570	Afrikaans	7089	Frisian	7684	Lithuanian	8377	Samoan
6577	Ameharic	7165	Irish	7686	Latvian, Lettish	8378	Shona
6582	Arabic	7168	Scots Gaelic	7771	Malagasy	8379	Somali
6583	Assamese	7176	Galician	7773	Maori	8381	Albanian
6588	Aymara	7178	Guarani	7775	Macedonian	8382	Serbian
6590	Azerbaijani	7185	Gujarati	7776	Malayalam	8385	Sundanese
6665	Bashkir	7265	Hausa	7778	Mongolian	8386	Swedish
6669	Byelorussian	7273	Hindi	7779	Moldavian	8387	Swahili
6671	Bulgarian	7282	Croatian	7782	Marathi	8465	Tamil
6672	Bihari	7285	Hungarian	7783	Malay	8469	Telugu
6678	Bengali; Bangla	7289	Armenian	7784	Maltese	8471	Tajik
6679	Tibetan	7365	Interlingua	7789	Burmese	8472	Thai
6682	Breton	7378	Indonesian	7865	Nauru	8473	Tigrinya
6765	Catalan	7383	Icelandic	7869	Nepali	8475	Turkmen
6779	Corsican	7384	Italian	7876	Dutch	8476	Tagalog
6783	Czech	7387	Hebrew	7879	Norwegian	8479	Tonga
6789	Welsh	7465	Japanese	7982	Oriya	8482	Turkish
6865	Danish	7473	Yiddish	8065	Panjabi	8484	Tatar
6869	German	7487	Javanese	8076	Polish	8487	Twi
6890	Bhutani	7565	Georgian	8083	Pashto, Pushto	8575	Ukrainian
6976	Greek	7575	Kazakh	8084	Portuguese	8582	Urdu
6978	English	7576	Greenlandic	8185	Quechua	8590	Uzbek
6979	Esperanto	7577	Cambodian	8277	Rhaeto-Romance	8673	Vietnamese
6983	Spanish	7578	Kannada	8279	Rumanian	8679	Volapük
6984	Estonian	7579	Korean	8285	Russian	8779	Wolof
6985	Basque	7583	Kashmiri	8365	Sanskrit	8872	Xhosa
7065	Persian	7585	Kurdish	8368	Sindhi	8979	Yoruba
7073	Finnish	7589	Kirghiz	8372	Serbo-Croatian	9072	Chinese
7074	Fiji	7665	Latin	8373	Singhalese	9085	Zulu

DVD

Disc Requirements/Copyright Information

Playable Discs

This DVD player can play back the following discs.

	Disc mark	Contents	Disc size	Maximum playback time
			12 cm	Approx. 4 hours (single sided disc)
	DVD	Audio+Video		Approx. 8 hours (double sided disc)
DVD video discs	VIDE O ^M	(moving pictures)	8 cm	Approx. 80 minutes (single sided disc)
				Approx. 160 minutes (double sided disc)
Video CDs	COMPACT	Audio+Video	12 cm	74 minutes
		Addio+video	8 cm	20 minutes
Audio CDs		Audio	12 cm	74 minutes
		Addio	8 cm	20 minutes

In addition, this unit can play back a CD-R or CD-RW that contains audio titles or MP3 files.

You cannot playback discs other than those listed above. (HDCD, CD-ROM, CD-Extra, CD-G, photo CD, and CD-i discs can not be played on this DVD player.)

Region Management Information

Region Management Information: This DVD Player is designed and manufactured to respond to the Region Management Information that is recorded on a DVD disc. If the Region number described on the DVD disc does not correspond to the Region number of this DVD player, this DVD player cannot play that disc.

The Region number of this DVD player is 1.



Notes on Unauthorized Discs

You may not be able to play back some DVD video discs on this player if they were purchased from outside your geographic area or made for business purposes.

When you try to play back an unauthorized disc, "Check Regional Code" appears on the TV screen.

Notes on Copyright

It is forbidden by law to copy, broadcast, show, broadcast on cable, play in public, and rent copyrighted material without permission.

DVD video discs are copy protected, and any recordings made from these discs will be distorted. This product incorporates copyright protection technology that is protected by method claims of certain U.S. patents and other intellectual property rights owned by Macrovision Corporation and other rights owners. Use of this copyright protection technology must be authorized by Macrovision Corporation, and is intended for home and other limited viewing uses only, unless otherwise authorized by Macrovision Corporation. Reverse engineering or disassembly is prohibited.

Before Calling Service Personnel

Symptoms and Correction

Check the following guide for the possible cause of a problem before contacting service.

Symptom	Cause	Correction
No power.	The power cord is disconnected.	Plug the power cord into the wall outlet securely.
The power is on, but the DVD player does not work.	 No disc is inserted. 	 Insert a disc. (Check that the DVD or, audio CD indicator in the DVD display is lit.)
No picture.	 The TV is not set to receive DVD signal output. 	• Select the appropriate video input mode on the TV so the picture from the DVD player appears on the TV screen.
	 The video cable is not connected securely. 	Connect the video cable into the jacks securely.
	The connected TV power is turned off.	Turn on the TV.
No sound.	 The equipment connected with the audio cable is not set to receive DVD signal output. 	 Select the correct input mode of the audio receiver so you can listen to the sound from the DVD player.
	 The audio cables are not connected securely. 	Connect the audio cable into the jacks securely.
	• The power of the equipment connected with the audio cable is turned off.	• Turn on the equipment connected with the audio cable.
	 The Digital Audio Output is set to the wrong position. 	 Set the Digital Audio Output to the correct position, then turn on the DVD player again by pressing the POWER button.
The playback picture is poor.	The disc is dirty.	Clean the disc.
The DVD player does not start playback.	 No disc is inserted. 	 Insert a disc. (Check that the DVD, or audio CD indicator in the DVD display is lit.)
	An unplayable disc is inserted.	• Insert a playable disc. (Check the disc type, color system and Regional code.)
	The disc is placed upside down.	Place the disc with the playback side down.
	• The disc is not placed within the guide.	• Place the disc on the disc tray correctly inside the guide.
	The disc is dirty.	Clean the disc.
	A menu is on the TV screen.	Press the SETUP button to turn off the menu screen.
	The Rating level is set.	Cancel the Rating function or change the rating level.
The remote control does not work properly.	• The remote control is not pointed at the remote sensor of the DVD player.	Point the remote control at the remote sensor of the DVD player.
	The remote control is too far from the DVD player.	• Operate the remote control within about 17 ft (5 m).
	There is an obstacle in the path of the remote control and the DVD player.	Remove the obstacle.
	The batteries in the remote control are exhausted.	Replace the batteries with new ones.
	 Remote control code is different between the DVD player and Remote control. 	 Set the remote control codes of both DVD player and Remote control to the same setting.

Specifications

DVD player/Outputs/Supplied Accessories

Power supply	AC 120V, 60 Hz		
Power consumption	16 W		
Weight	7.7 lbs (3.5 kg)		
External dimensions (W X H X D)	17.3" X 3.5" X 10.0" (440 x 88 x 254 mm)		
Signal system	NTSC		
Laser	Semiconductor laser, wavelength 650 nm (DVD), 780 nm (CD)		
Frequency range (audio)	DVD: fs = 96 kHz 4 Hz - 44 kHz fs = 48 kHz 4 Hz - 22 kHz CD: 4 Hz - 20 kHz		
Signal-to-noise ratio (audio)	More than 105 dB		
Dynamic range (audio)	More than 100 dB		
Harmonic distortion (audio)	0.003 %		
Wow and flutter	Below measurable level (less than + 0.001 % (W.PEAK))		
Operating conditions	Temperature: 41°F to 95°F, Operation status: Horizontal		
Video output	1.0 V (p-p), 75 Ω , negative sync., RCA jack x 1		
S-video output	(Y) 1.0 V (p-p), 75 Ω , negative sync., Mini DIN 4-pin x 1		
	(C) 0.286 V (p-p), 75 Ω		
Component video output	(Y) 1.0 V (p-p), 75 Ω , negative sync., RCA jack x 1 (CB)/(CR) 0.7 V (p-p), 75 Ω		
Audio output (digital audio)	0.5 V (p-p), 75 Ω, RCA jack x 1		
Audio output (optical audio)	Optical connector x 1		
Audio output (analog audio)	2.0 Vrms(1 KHz, 0 dB), 330 Ω, RCA jack (L, R) x 2		
• Video cable			
Audio cable	1		
System Control cable1			
Remote control1			
Batteries	2		
	Power consumption Weight External dimensions (W X H X D) Signal system Laser Frequency range (audio) Signal-to-noise ratio (audio) Dynamic range (audio) Harmonic distortion (audio) Wow and flutter Operating conditions Video output S-video output Audio output (digital audio) Audio output (optical audio) Audio cable Audio cable System Control cable • Remote control		

***** Designs and specifications are subject to change without notice.

RREENA NGYG Lut 47 APT St. Laliants, 37000 Yorevan, Ammania USTRALA Jamo Audiala Pty, Lit. 24 Licenel Rook, Mit Warder, W. 20149. Australian USTRALA Anthole X Probaska GmPH Tationrafide SF / Ladestrafe 1. Gobback Hangartor, A-1200 Wen, Austria USD B0.2711. Anthole X Probaska GmPH Tationrafide SF / Ladestrafe 1. Gobback Hangartor, A-1200 Wen, Austria SELGUM Van der Herden Audio N.V. Prosablana 727, 9202 Emmodolegen, Belgium SELGUM Van der Herden Audio N.V. Prosablana 727, 9202 Emmodolegen, Belgium ZANADA Lenbrock Industrie Limited Sci Annie Gaurt, Pricetoring, Ortario ZERN REPUBLIC Audio International Sci Annie Gaurt, Pricetoring, Ortario ZERN REPUBLIC Audio International Dail Mit 1. (2010 Nenesage, Dennata. STORA HFI Cibb Estorina Eth 4. (5002 Haspaalu, Estorina STORA HFI Cibb Estorina Eth 4. (5002 Haspaalu, Estorina RENADE Marrinz France Adamo A. (307 Oranhonice, Gerena Yangelestrian Republic of Massedonja RENADE Marrinz France Adamo A. (307 Oranhonice, Gerena Yangelestrian Republic of Massedonja RENADE Marrinz France Adamo A. (307 Oranhonice, Gerena Yangelestre	COUNTRY	COMPANY	ADDRESS
Justra Auto Juno Austalia Pp. Ltd. 24 Loneal Road. Mr. Wavefay, VIC 3448, Austalia SHEREN Arrbassador Stores P.O. Box 257 141, Government Avenue, Marana, Bahron SHEAL Transport Dirok Romey, Mohania Lum Avenue, Marana, Bahron SHEAL Transport Dirok Romey, Mohania Lum Avenue, Marana, Bahron SHEAL Arrbassador Stores P.O. Box 257 141, Government Avenue, Marana, Bahron SHEAL Arrbassador Stores P.O. Box 260, Curr, Flohering, Ontario SHARA Arescommente Growth Maskedonia Box 16, 1008 Suria, Bulgaria SHANDA Gaaga Querg Austi International Co. Ltd. No. 203, Varian Road, Sholao, Pan Yu, Guang Dorg, China SHRNE Empire Hill Bystemin Lid. P.O. Box 100, Nordia SHRNE V.V.A. SONS P.O. Box 100, Dubal, U.A.E. SERVER Solamoo P.I. Battilia SI. Daki, Caine, Egypt STONA T.P. KODI U.L. Gebonia Ender 40, 0000 Anabrake, Estoria YAR, O.M. T.P. KODI U.L. Gebonia Ender 40, 0000 Anabrake, Estoria YAR, O.M. T.P. KODI U.L. Gebonia Ender 40, 0000 Anabrake, Estoria YAR, O.M. T.P. KODI U.L. Gebonia Anatrinia, Resource Battilia, 1	ALGERIE		
USTRIA Huber & Prohaska Grobh Taboratade S/ Ladestraße 1, Gabaude Harven, Murana Bahrenin AHGLADEBH Target 078, Ramjor Mohanja Lane Asadopni, Chattagora 4000, Bangadosh BLAND Yan de termine autori N. M. Busesthaar J. 20 200 Entrologen, Belgum CHANA Lenkroski A. 2000, String Cologen, Belgum CHANA Garage Cologen, String Cologen, Belgum CHANA Garage Cologen, String Cologen, Charab CHANA Garage Cologen, String Cologen, Charab CHANA Audo Noti De Outoring Cologen, Charab CHANA Audo Noti De Outoring Cologen, Charab String String Cologen, Charab, String Cologen, String Cologen, Charab, String Cologen, Charab, String Cologen, Charab, String Cologen, Charab, String Cologen, String Cologen, Charab, String Cologen, String Cologen, String Cologen, String Cologen, String Cologe	ARMENIA		
AHREIN Ambassador Stors P-O. Box 237.141, Government Avenue, Manarina, Bahrein BAUGLADESH Target 1078, Ramiyo, Mohanja, Lane Akadong, Chittagang Adou, Bangladesh BLGUM Van der Heyden Audo N.V. Brusselbaan 278, 9320 Ermitodegen, Belgum BLGUM Van der Heyden Audo N.V. Brusselbaan 278, 9320 Ermitodegen, Belgum DURAN Dearts Dama Audo International Co. List No3 Yushan Road, Strückan Careon Republic ZECH REPUBLIC Audo International Bookska 41, 67302 Rangeloo, OKR Blansko, Careon Republic ZECH REPUBLIC Audo International Bookska 41, 67302 Rangeloo, OKR Blansko, Careon Republic ZUBA V.V.A SONS P.O. Box 105, Duba Co. Careon Ergya ZUBA V.V.A SONS P.O. Box 105, Duba Co. Careon Ergya ZUBA V.V.A SONS P.O. Box 105, Duba Co. Careon Ergya ZUBA V.V.A SONS P.O. Box 105, Duba Co. Careon Ergya ZUBA Audo International Advision of Maranz Erucya B.V. P.O. Box 201, Strillan STRAL Audor Nord Luderomanarkan 44, 44, Hesinalis B.V. P.O. Box 201, Strillan STRAL Maranz Erucya B.V. P.O. Box 201, Strillan B. Audor B.N. Konkonn, Hong Kong RELAND Maranz Erucya B.N. Konkonn, Hong	AUSTRALIA		
ANGLADESH Target 1078. Raming: Mohanja Lane Asadgonj. Chitagong 4000. Bangjadseh BLGARIA Venescommeter Grobbil Matechonin Bird, 16, 1005 Solin, Bulgaria ANGO. Lerkrook Industries Limita G33 Oraniz Contr. Pickning, Angolang. Dang, China ZERCH REPUBLIC Audio National Solita Control Control Control Control ZERCH REPUBLIC Audio National Solita Control Contro Control Contro Control Control Contro Control Control Contro Con			
BELGUM Van Deusseban 726, 3200 Erembodogen, Belgun SUGARIA Anscon Matedonia Bud, 16, 1065 Solis, Bugaria CANADA Larstrock Industries Limited G33 Granite Court, Proteins, On Future CANADA Larstrock Industries Limited G33 Granite Court, Proteins, On Future CERNA Canada Data Materia Materia Materia Statum Rout, Statum R			
BULGARIA Antesconnecce Grubh Makedonia Bivl. 16, 1005 Sofia, Bulgaria SANDA Lentroxik industries Limber 633 Grahes Curr, Pickering, Oratao CHNA Giarg Chang Adol Internotion ICo., UK. Asi3 Yuzhan Road, ShOlaso, Pan Yu, Guang Dong, China CHNA Giarg Chang Adol Internotion ICo., UK. Asi3 Yuzhan Road, ShOlaso, Pan Yu, Guang Dong, China DERMAR KENLC PO, Back Vold Del Alle 1, 9610 Notrogar, Dammark DERMAR KENLC Audo Nord Del Alle 1, 9610 Notrogar, Dammark STRNIA HIFI Cob Estonia E1 At Baa 3; Dok, Cairo, Egypt STRNIA HIFI Cob Estonia E1 At Baa 3; Dok, Cairo, Egypt STRNIA HIFI Cob Estonia E1 At Baa 3; Dok, Cairo, Egypt STRNIA HIFI Cob Estonia Ludenmarkantu 44, Hielen Strol STO Forabrick, Germany NURADD Audo Nord non Histonych 7, 3021 Strol Strol Strol 1174 At Anno, Score Cob STREECE Adamor SA. 188, Hipportus Strol 1174 At Anno, Score Cob READUARTERS EUROPE Maaratiz Europea B. Bulding SFF-g. P.O. Box 3002, 5000 J. B Einthoren, Th., Kowkoon, Hing Kog READUARTERS EUROPE Maaratiz Europea B. Bulding SFF-g. P.O. Box 3002, 5000 J. B Einthoren, Th., Kowkoon, Hing Kog READUARTER		0	
CANADA Lenktrock Indigination Ensign and Join International Co. Luk No. 33 Varian Reads. Shidos, Dry Nu. Guang Dong, China YPRUS Emole Hill systems Ltd. P.O. Box 5604. Microsita, Cryptas ZECH REPUBLIC Audio International Scholata AL f. 5702 Rejecto, OKR Blonks, Czech Republic ZERMARK Audio Nord Dal Alls 1. 5913 Netropace. Denmark. STOPINA HIF Cub Estonia ETHe 4. 99030 Hangpape. Estonia STONIA HIF Cub Estonia ETHe 4. 99030 Hangpape. Estonia STRAND Audio Nord UL decembra Netrantigue 217. Stopp. Former Yugoslavian Republic of Macedonija STRAND Audio Nord UL decembra Netrantigue 217. Stopp. Stopp. Former Yugoslavian Republic of Macedonija STRAND Audio Nord UL decembra Netrantigue 217. Stopp. Stopp. Former Yugoslavian Republic of Macedonija STRAND Marcia Transco Advision of Marantig Estropp Rot. J. 70. Dts. 30. 2115 Startanses Castes. France SERMANY Marantiz Asia Ling Stapp. J. 60. 200. 321 All Startanses Castes. France SERMANY Marantiz Asia Ling Stapp. J. 60. 200. 321 All Startanses VIDNA KONG Marantiz Asia Ling Stapp. J. 60. 200. 320 All Stapp. J. 70. 200. 300. 300. 300. 300. 300. 300. 30			
DHNA Guang Addo International Co. 180 voids Shifabo Apons Shifabo Apons 22FCH REPUBLIC Audio International Sockolas 41, 67002 Rajecto, OKR, Bionaso, Czech Republic 22FCH REPUBLIC Audio International Sockolas 41, 67002 Rajecto, OKR, Bionaso, Czech Republic 20BAH VVA & SONS P.O. Box 190, Denmark Denmark 20BAH VVA & SONS P.O. Box 190, Denmark Denmark 20BAH VVA & SONS P.O. Box 190, Songha Denmark Denmark 20BAH VVA & SONS P.O. Box 190, Songha Denmark Denmark 20BAH VVA & SONS P.O. Box 190, Songha Denmark Denmark 20BAH VVA & SONS P.O. Box 190, Songha Denmark Denmark 20BAH P.P. Monto Manark A Bender SOND Denmark 20BAH Marantz France A division of Marantz Europe B.V. P.O. Box 190, Songha Dender Mark Dender SOND 20BERMARY Marantz Asa Lut. Unit 170, Manang, Songha Dender Mark Dender SOND 20BERMARY Marantz Asa Lut. Unit 170, Prostepa Earder SOND Dender Mark 20BAH Marantz Asa Lut.			
EVPRUS Empire Hill systems Ltd. PO. Box 5604, Mosia, Cypnis 22ECH REPUBLIC Audio International Sokolaka AL, 67002 Rejecko, CRR,Binako, Carch, Republic DEMMARK Audio Nord Dal Alle 1, 67002 Rejecko, CRR,Binako, Carch, Republic STIPUA Solinico E. Antibas St. Dok, Carch, Expl. STIPUA Solinico E. Entribus St. Dok, Carch, Expl. STIPUA Solinico E. Antibas St. Dok, Carch, Expl. STIPUA Audio Nord U. doedminantau 4-0, Helsinki SF-00120, Finiand STRADE Marantz Deutschland Hakenbusch 3, 4097 Garabrick, Genear STRECE Advision of Marantz Europe 8.V. Balliang SF-2. P.O. Box 1002, 5500 BE Endroven. The Netherlands STRECE Maranz Europe 8.V. Balliang SF-2. P.O. Box 1002, 5500 BE Endroven. The Netherlands MINA ANY Marantz Europe 8.V. Balliang SF-2. P.O. Box 1002, 5500 BE Endroven. The Netherlands STRECE Maranz Europe 8.V. Balliang SF-2. P.O. Box 1002, 5500 BE Endroven. The Netherlands MINA ANY Maranz Europe 8.V. Balliang SF-2. P.O. Box 1002, 5500 BE Endroven. The Netherlands STRECE Maranz Europe 8.V. Balliang SF-2. P.O. Box 1002, 5000 BE Endroven. The Netherlands			
ZECH REPUBLIC Audio International Sololate 41, 6702, Rajecko, OKR, Blansko, Czech Republic DEMNARK Audio Nord Dala Alle 1, 9610 Nords, Demmark SUBAL V.V.& SONS P.O. Box 105, Dubal, U.A.E. STOMA Hiri Cube Etotola Ethet 4, 90303 Haagaatu, Estonia STOMA Hiri Cube Etotola Ethet 4, 90303 Haagaatu, Estonia STOMA Hiri Cube Etotola Ethet 4, 90303 Haagaatu, Estonia STOMA Hiri Cube Etotola Ethet 4, 90303 Haagaatu, Estonia STRANCE Marantz Pance Advision of Marantz Europe BV. PO, Box 301, 92 169 Sursense Cedex, France SERMANY Marantz Europe BV. Building SF-2, PO, Box 3002, 2600 JB Endoven, The Netherlands UNRGARY Informat Zenge LUB Building SF-2, PO, Box 3002, 2600 JB Endoven, The Netherlands UNRGARY Informat Zenge BV. Building Engleabatu, BC, Box 3002, 2600 JB Endoven, The Netherlands UNRGARY Informat Zenge BV. Building Engleabatu, BC, Box 3002, 2600 JB Endoven, The Netherlands UNRGARY Informat Zenge BV. Building Engleabatu, BC, Box 3002, 2600 JB Endoven, The Netherlands UNRGARY Informat Zenge BV. Building Engleabatuatunuuuuuuuuuuuuuuuuuuuuuuuuuuuuuuu			
DERMARK Audio Nord Dail Alle 1, 9610 Noergioer, Dermark GYPT Solimco 9, El Attibua St. Doki, Galton, Egypt STONIA HIF Chub Estonia Ether 4, 9003 Hagasaul, Estonia Y.R.O.M. TP. KODI u. Caedomir Kantargev 21a, Skopje, Former Yugoslavian Republic of Macedonija Y.R.O.M. TP. KODI u. Caedomir Kantargev 21a, Skopje, Former Yugoslavian Republic of Macedonija Y.R.O.M. TP. KODI u. Caedomir Kantargev 21a, Skopje, Former Yugoslavian Republic of Macedonija WILAND Marantz Francoinand A division of Marantz Europe B.V. Building SFF-2, PO, Box 80002, Ston JB Eindhoven. The Netherlands MONK KONG Marantz Europe B.V. Building SFF-2, PO, Box 80002, B Eindhoven. The Netherlands MONK KONG Marantz Asia Ltd. Unit for Marany GELAND DE Electronics Ltd. Armuta 33. 108 Reykingkink, Iceland NDIA NOVA Audo Private B-Punam Co-og. Society 23/30 Roades, Union Park MUMBAI 400052, India REAND Marantz Iteland Conscleagh, Dubling 14 Healman, Tim Chuby, Insta NDIA NOVA Audo Private B-Punat Co-og. Sogami Dhor 2-Choung, Sogad			
UBBA V/X & SONS P.O. Box 105, Dubal, U.A.E. SGYPT Solimoco 9, El Attabas 31, Dokl, Carlo, Egypt STONIA HIF Club Estonia Ethte 4, 90303 Haspashu, Estonia STONIA T/P, KODI LuCadomir Kantargiev 21, S. Skogle, Former Yugoslavian Republic of Macadonia STANDE Marant Zonakolania Habarbauch 3, 49078 Orabotick, Germany STANDE Marant Zonakolania Habarbauch 3, 49078 Orabotick, Germany BERMANY Marant Zonakolania Habarbauch 3, 49078 Orabotick, Germany HADOUARTERE BURDEFE Hanaritz Asia Lut Linii 1706, Meroplaza II, 223 Hing Fong Road, Kwai Fong N T, Kowloon, Hong Kong UNBARNY Inforxo Lut. Terret, Kr.31, 1007 Eudospeak, Hunnagy Terret, Kr.31, 1007 Eudospeak, Hunnagy CELAND ID Electronics Lut. Armula 38, 108 Rykjavik, Ioalend 11367/7844 Tehran, Iran RELAND Marant Ireland Clonskege, Dublin 1, Hunand 1267/200 Roadity, Usoral Consumatori 1678-20026, Numero Vedet SRAEL Einor Lut. 521 Heh Beyrs Street, Kikar Hamedian, Tel Avik, Israel 1267/20026, Numero Vedet SRAEL Einor Lut. 521 Heh Beyrs Street, Kikar Hamedian, Tel Avik, Israel 126/20026, Rubigioii Di Avik, Israel <th></th> <th></th> <th></th>			
GYPT Solimon 9, El Attibaa St. Doki, Cairo, Egypt STONIA HIF, CLUE Estonia Ethe 4, 99030 Haagaau, Estonia SYRO, M. T.P. KODI u.Loadomir Kantargiev 21a, Skogia, Former Yugoslavian Regublic of Macedonija SYRO, M. T.P. KODI u.Loadomir Kantargiev 21a, Skogia, Former Yugoslavian Regublic of Macedonija SRANCE Marantz France A division of Marantz Europe B.V. PO, Box 301, 92 156 Sussense Cedex, France SRANCE Marantz Europe B.V. Building SFF-2. PO, Box 60002, 5600, JB Endbown, T. Kowloon, Hong Kong VEADUARTERS EUROPE: Marantz Europe B.V. Building SFF-2. PO, Box 60002, 5600, JB Endbown, T. Kowloon, Hong Kong VIDNA ID.E. Electronics Lid. Armuta 33, 108 Roykigwick, Iceland NotA NDVA Audo Private 8, Punam Co-op, Society 23/03 Road#5, Union Park MUMBAI 400052, India RAN Home Co. Srift Homer no 878 Philips Building Enphetea Net, Road Kwai Fong, Nat, Kora Marantz Infand Conskeagh, Dublin 14, Iteland Society 23/03 Road#5, Union Park MUMBAI 400052, India RAN Homer Co. Srift Homer no 878 Philips Building Enphetea Net, Kangawa 228-8505, Japan VORY COAST Minori Society 23/03 Road#5, Union Park MUMBAI 400052, India VORY COAST Minori </th <th></th> <th></th> <th></th>			
STONIA HIF Club Estonia Ethe 4, 90503 Haspeshu, Estonia "TR.A.M T.P. KODI ul.Cedomir Kantagiev 216, Skopie, Former Yugoslavian Republic of Macedonija "RANDE Maratz Fance A division of Maratz Europe B.V., P.O. 802, 301, 92 156 Sureanes Cedex, France SERMANY Maratz Europe B.V., P.O. 802, 301, 92 156 Sureanes Cedex, France SERMANY Maratz Europe B.V. Bulding SFF.2, PO, 802, 802, 302, 82 165 Sureanes Cedex, France SERECE Maratz Europe B.V. Bulding SFF.2, PO, 802, 802, 302, 82 166, Weak Forg, N.T., Kowkon, Hong Kong UNDARY Maratz Europe B.V. Bulding SFF.2, PO, 802, 802, 302, 802, 304, Weak Forg, N.T., Kowkon, Hong Kong VINOARY Maratz Europe B.V. Bulding SFF.2, PO, 802, 802, 302, 602, 302, 404, Weak Forg, N.T., Kowkon, Hong Kong VINOARY Maratz Europe B.V. Bulding SFF.2, PO, 802, 803, 302, 203, 302, 402, 404, 400, 402, 402, 402, 403, 404, 400, 402, 402, 402, 403, 404, 400, 402, 402, 402, 403, 404, 404, 404, 404, 404, 404, 404			
CYR.O.M. T.P. KODI ul Cadomir Kanargiev 21a, Skopp, Former Yugoslavian Republic of Macedonija FINALND Audio Nord Uudenmankatu 4-6, Helsniki S-FOUS, Finland RRACE Marantz France A division of Marantz Europe BV, P.O. Box 301, 2216 Sursense Cadex, France SERMANY Marantz Deutschind Haknbuchs 3, 4079 Construction, Germany SREECE Adamos S.A. 188, Hipportatous Street, 11471 Atlens, Greece LADQUARTERS EUROPE: Marantz Asia Lud. Unit 1706, Maranza Mageset, Hungary UNGARY Infore XC 13, 1067 Budgest, Hungary ELADOU ORD RONG Marantz Alegada Terrez KU 31, 1067 Budgest, Hungary ELADOU ORD RONG Marantz Linden Terrez KU 31, 1067 Budgest, Hungary ELADOU RAN Horne Co. Shin Breykayaki, Iceland Luinon Park MUMBA1 400052, India RAN Horne Co. Shin Breykayaki, Iceland ELADOU ELADOU VORY COAST Hilviori BP. 2428, Abidgi O1, Iony Coast ELADOU ELADOU ALVA Marantz Lindu Via Cesati 23, 20052 Moraz (Milano), Italy, Servizio Consumatoni 1678-20208, Numero Verde VORY COAST Hilviori			
FINLAND Audio Nord Uudenmaankau 46, Helsinki SF-00120, Finland FRANCE Marantz France A division of Maranz Europe B.V, F.O. Box 301, 52 156 Sursense Cadex, France SERMANY Marantz Deutschland Hakenbusch 3, 49078 Ocnabrick, Germany SREECE Adamos S.A. 188, Hipporatous Street, 11471 Alhene, Greece EADQUARTERS EUROPE: Marantz Europe B.V. Building SFF-2, P.O. Box 80002, 5600 JB Eindhoven, The Netherlands IONG KOM Marantz Asia LU Unit TOS, Metroplaza Rudez, Kwai Fong, N.T., Kowloon, Hong Kong UNOSARY Inforxox Ltd. Treez Kr.31, 1067 Budgeest, Hungary ORAN NOVA-Ausio Private 8, Punam Co-on Society 23/30 Road/st, Union Park MUMBAI 400052, India RAN Home Co. Sh fibrorin 078 Philips Building Englehela xwe, P.O. 11366/7844 Tehran, tran RELAND Marantz Ieland Clonskeagh, Dublin 14. Ireland VORY COAST Hifting By 2428, Abdgian 01. Ivory Coast, Italian, Seneta Consumatori 1678-20026, Numero Verde VORY COAST Hifting By 2428, Abdgian 01. Ivory Coast, Italian, Seneta Consumatori 1678-20026, Numero Verde VORY COAST Hifting By 2428, Abdgian 01. Ivory Coast, Jana Sunta Registra, Jana Sunta Registra, Jana Sunta Registra, Jana Sunta Registra, Jana Sunta Regi			
RANCE Marantz France A division of Marantz Europe BV, P.O. Box 301, 22 165 Sursenses Cedex, France SERMANY Marantz Deutschind Hakenbusch 3, 4070 Sonabrück, Germany SREECE Adamos S.A. 188, Hipporatous Street, 11471 Attens, Greese GNOK KONG Marantz Kais Ltd. Unit 1706, Metroplexa II, 223 Hing Fong Road, Kwai Fong, N.T., Kowloon, Hong Kong, UNOARY Infort Vital Armuta 38, 108 Reykjavik, Iceland NUNA NOVA Audio Private 8, Purane Co-o Scieland NDIA NOVA Audio Private 8, Purane Co-o Scieland SREL Emor Ltd. 52 Heh Beyrs Street, Kikar Hamedina, Tel Aviv, Israel SRAEL Emor Ltd. 52 Heh Beyrs Street, Kikar Hamedina, Tel Aviv, Israel SRAEL Emor Ltd. 52 Heh Beyrs Street, Kikar Hamedina, Tel Aviv, Israel SRAEL Emor Ltd. 52 Heh Beyrs Street, Nutra, Linkar, Servizo Consumatori 1678-20028, Numero Verde VORY COAST Hifroir PU 2428, Abidjan D1, Ivory Coast JAPAN Maraniz Europe BLV, Burg, Strass Street, 1147-17 Seokyo-dong, Mapo-ku, Seoul, Korea UVIVI adamah Electronics Intl. PO, Box 118, Street, 1147-167 Sokyo-dong, Mapo-ku, Seoul, Korea	FINLAND		
SERMANY Marantz Deutschland Hakenbusch 3, 49078 Osnabrück, Germany SREECE Adamo S.A. 198, Hipporatous Street, 11471 Altens, Greece EADQUARTERS EUROPE: Marantz Zaisu Ld. Unit 1706, Mitogland, Li 223 Hing Fong Road, Kwai Fong, N.T., Kowloon, Hong Kong HONO KOM Marantz Asia Ld. Unit 1706, Mitogland, Li 223 Hing Fong Road, Kwai Fong, N.T., Kowloon, Hong Kong HUNGARY Inforxox Lid. Terrex Kr.3.1, 1067 Budgeest, Hungary CELAND NOVA Audio Private 8, Punam Co-op, Society 28/30 Road/fs, Union Park, MUMBAI 400052, India RAN Home Co. 5fn froor to 878 Philips Building Enghelids ave, P.O. 11386/7544 Tehran, tran RELAND Marantz Ieland Society 28/30 Road/fs, Kisar Hamedina, Tel Aviv, Israel TAV Marantz Lapan Inc. Society 32/30 Road/fs, Nicara Hamedina, Tel Aviv, Israel TAV Marantz Lapan Inc. Society 32/30 Road/fs, Nicara Almedina, Tel Aviv, Israel VIAYA Aoc Lid. Society 32/30 Road/fs, Nicara Almedina, Tel Aviv, Israel VIAYA Aoc Lid. To 12/10, 2F Sinhan Bidg, 24/17 Sockyo-dong, Mapo-ku, Seoul, Korea VIVAI Aoc Lid. Fine Strand, Silem Almedina, 22/24, Kivait ATVIA Aoc Lid. Fine Str	FRANCE		
SREECE Adamos S.A. 188, Hipporatous Street, 11471 Aftens, Greeze EADQUARTES EUROPE: Marantz Asia Luf. Unit 1706, Metroplaza II, 223 Hing Fong Road, Avaii Fong, N.T., Kowloon, Hong Kong UNOSARY Inforvox Luf. Text K1.31, 1067 Usidgest, Hungary. CELAND ID Electronics Luf. Armula 38, 108 Roykjavik, Isoland NDIA NOVA Audio Private & Prunan Co-op. Society 2930 Road#5, Union Park MUMBAI 400052, India SRAEL Elmor Ltd. 52 Heh Besyra Street, Kisar Hamedina, Tel Aviv, Israel SRAEL Elmor Ltd. 52 Heh Besyra Street, Kisar Hamedina, Tel Aviv, Israel SRAEL Elmor Ltd. 52 Heh Besyra Street, Kisar Hamedina, Tel Aviv, Israel SRAEL Elmor Ltd. 52 Heh Besyra Street, Kisar Hamedina, Tel Aviv, Israel SARA Maranz Lagann Inc. 35-1 Sagann Ono- Chome. Sagarnihara-shi, Kanagawa 228-8505, Japan OREA Mk Enterpreses Ltd. Elsagani Ono- Chome. Sagarnihara-shi, Kanagawa 228-8505, Japan ATAVINN Accella File Sagarni Ono- Chome. Sagarnihara-shi, Kanagawa 228-8505, Japan ATAVINN Accella File Sagarni Ono- Chome. Sagarnihara-shi, Kanagawa 228-8505, Japan ATAVINN Accella File Sagarnihara-shi, Kanagawa 228	GERMANY		
EADQUARTERS EUROPE: Marantz Zurope B.V. Building SFF-2, P.O. Box 80002, 5600 JB Eindhoven, The Netherlands ONOS KOM Maratz Xaia LU. Unit 1766, Matropasa II, 223 Hing Fong Road, Kwai Fong, N.T., Kowkoon, Hong Kong UNDARY Inforvax Ltd. Terez Krt.31, 1067 Budapest, Hungary CELAND ID Electronics Ltd. Armula 33, 108 Reykivik, Iceland NDIA NOVA Audo Private 8, Punam Co-op. Society 2930 Road#5, Union Park MUMBAI 400052, India RRA Home Co. Bindhorn 878 Philips Building Englehab ave, P.O. 11365/7844 Tehran, Iran RELAND Marantz Italy Via Casati 23, 20052 Monza (Milano), Italy, Eerotizo Consumatori 1678-20026, Numero Verde VORY COAST Hilvoir B.P. 2428, Abilgion 10, Ivory Coast Society 2930 Road#5, Union 2005, Society 2930 Road#5, Union 2005, Society 2930 Road#4, Society 2005, Apan VORY COAST Hilvoir B.P. 2428, Abilgion 10, Ivory Coast Avanta APAN Marantz Ziapan Inc. 351 Sagami Dhro 7-Chome, Sagamihara-shi, Kanagawa 228-8056, Japan COREA MK Tehropics SA. 1, P.O. Box 1198, Samiha 20052, Kuwait Avanta ATVIA Ac Ltd Ausaro Marantz Saia, Kory Millong, Feology 200, Social Sala Lumpur, Malaysia ALTVIA Ac Ltd Feology	GREECE	Adamco S.A.	
HONG KONG Marantz Asia Lud. Unit 1706, Metroplaza II, 223 Hing Fong Road, Kwai Fong, N.T., Kowloon, Hong Kong UNDARAY Inforce XI.13, 1067 Budgest, Hungary. CELAND ID Electronics Lud. Armula 38, 108 Roykjavik, Iceland NDIA NOVA Audo Private 8, Punam Co-op, Society 2930 Roadts, Union Park MUMBAI 400052, India SRAEL Elimor Lid. 52 Heh Beiyar Street, Kikar Hamedina, Tel Aviv, Israel SRAEL Elimor Lid. 52 Heh Beiyar Street, Kikar Hamedina, Tel Aviv, Israel SRAEL Elimor Lid. 52 Heh Beiyar Street, Kikar Hamedina, Tel Aviv, Israel SRAEL Elimor Lid. 53 Sagani Nono, Italy, Servizio Consumatori 1676-20026, Numero Verde VORY COAST Hilivoir B, P. 2428, Abdigin 01, Ivory Coast JAPAN Maraniz Japan Into. 35-1 Saganni Nono - Chome, Sagarniharz-shi, Kanagawa 228-8505, Japan COREA Mk Enterprises Lid. 12-1210, 27 S Sinthan Bidig, 247-17 Seckyo-dong, Mapo-ku, Seoul, Korea AUWAIT Ace Lid. FO. Sor 819, 69, Sainmia 2005, Kuwait ALTA Ace Lid. Ausros, Yaru GS, Pasazo SKG, 2001 Vinius, Lihuania MALAYSIA Ace Lid. FO. Sor 855, 69 Hill Willinge, Fort Louis, Maruius, Lihuania <td< th=""><th>HEADQUARTERS EUROPE:</th><th></th><th></th></td<>	HEADQUARTERS EUROPE:		
CELAND ID Electronics Ltd. Armula 83, 108 Reykjavk, lediand NDIA NOVA Audio Private 8, Puram Co-opocicity 2930 Roaders, Union Park MUMBAI 400052, India RAN Home Co. 5th floor no 878 Philips Building Enghelab ave, P.O. 11365/7844 Tehran, Iran RRLAND Marantz Iraland Cloneskagh, Dublin 14, Ireland SRAEL Elmor Ltd. 52 Heh Beyar Street, Kikar Hamedina, Tel Aviv, Israel SRAEL Elmor Ltd. 52 Heh Beyar Street, Kikar Hamedina, Tel Aviv, Israel VORY COAST Hifvoir B.P. 2428, Abidjan 01, Iony Coast JAPAN Marantz Japan Inc. 351 Sagarii Ohno 7-Chorne, Sagamihara-shi, Kanagawa 228-8505, Japan OREA Mk Enterprises Ltd. 121-210, 27 Shinhan Bidg., 247-17 Soekyo-dong, Mapo-ku, Seoul, Korea ATVIA Ace Ltd. 61, LacPlesa Str., Riga LV 1011, Latvia ATTA Ace Rehong Electronics SA., 1, P.O. Box 1835, Beniral, Lebanon MALATSI Wo kee Hong Electronics Std. Bhd. Natis State Str. Height Linus, Huania MALATSI Doneo Co. Ltd. 78 The Strand, Silema SLMO7, Malta MAURTIUS SKR Electronics Ltd. P.O. Box 635, Deliviliag, SFTC J. Ros 8000, 5600 JB Eindhoven, The Netherlands	HONG KONG		
NDVA NOVA Audio Private 8, Puram Co-op. Society 29:30 Roadsty, Union Park MUMBAI 400052, India RNN Home Co. Shi floor no 878 Philips Building Engletab ave, P.O. 11367/344 Tehran, Iran RELAND Marantz Ireland Clonskeagh, Dublin 14, Ireland SAREL Elimor Ltd. 52 Heh Beiyar Stree, Kikar Hamadina, Tel Aviv, Israel TALY Marantz Ilay Via Casati 23, 20052 Monza (Milano), Italy, Servicio Consumatori 1678-20026, Numero Verde VORY COAST Hittivoir B.P. 2428, Abdigan 01, Ivoy Coast Servicio Consumatori 1678-20026, Numero Verde JAPAN Marantz Japan Inc, 35-1 Sagarni Ohno 7-Chome, Sagarni Mara, Kanagawa 228-8505, Japan OREA Mk Enterprises Ltd. 12-10, 2.F Shinhan Bidg, 2.47-17. Saokyo-dong, Mapo-ku, Seoul, Korea JAVIA Ace Ltd. 61, LacPleas ark, Roja LV 1011, Latvia LEBANON AZ Electronics SA, 1, PO, Box 11 233, Beiru, Lebanon Jamatis, Suzes Vartu G, Shanas Canze, Not 33, Jalan Sutan Ismail, 50250 Kuala Lumpur, Malaysia MaLTARY MARCHE LUNOPE PASCO CompH PO, Box 856, Bell Village, Port Louis, Mauritus MultTARY MARCHE LUNOPE Advisor of Marantz Europe B.V. Building SFE2, PO, Box 80002, 5600 JB Eindhoven, The Netherlands WETHERLANDS Marantz Domestic Sales <th< th=""><th>HUNGARY</th><th></th><th></th></th<>	HUNGARY		
RAN Home Co. Shi floor no 878 Philips Building Enghelab ave, P.O. 11365/7844 Tehran, Iran RELAND Marnitz Ireland Clonskeagh, Dublin 14, Ireland SRAEL Elmor Lud. 52 Heh Beiyar Street, Kikar Hamedna, Tel Avu, Israel SRAEL Elmor Lud. 52 Heh Beiyar Street, Kikar Hamedna, Tel Avu, Israel VORY COAST Hifvoir B, P. 2428, Abdjan 01, Ivoy Coast JAPAN Marnitz Japan Inc. 55 - I Sagarii Mono 7-Chorne, Sagamihara-shi, Kanagawa 228-6505, Japan GOREA Mk Emerprises Ltd. 121:210, 2F Shinhan Bidg, 247-17 Sookyo-dong, Mapo-ku, Seoul, Korea GUWAIT alkalamiah Electronics Intl. P.O. Box 8196, Salmiah 22052, Kuwali ATVIA Ace Ltd. 61, LacPleas Sin, Riga LV 1011, Latvia ACTA Doneo Co Ltd. 78 The Strand, Steen St.N. 20, Alata Sultan Isrnail, 50250 Kuala Lumpur, Malaysia ATA Doneo Co Ltd. 78 The Strand, Steen St.N. 200, Maria AURTINUS SKR Electronics Ltd. P.O. Box 1180, Steen St.N. 200, Maria MULTARY MARKET EUROPE PASCO GmHD PO DE X0 1200, Steen St.N. 200, Germany VETHELANDS Marantz Donescic Sales A division of Mariatz Europe B V, Building SFT-2, D. Box 00002, 5600 JB Eindhoven, The Netherlands, VeW ZeLAND<	ICELAND		
RELAND Marantz Ireland Clonskeagh, Dublin 14, Ireland SRAEL Elmor Ltd. 52 Heb Beiya Street, Kikar Hamedina, Tel Aviv, Israel TALY Marantz Italy Via Casati 23, 20052 Monza (Milano), Iany, Servizio Consumatori 1678-20026, Numero Verde VORY COASH Mitrovi BP. 2428, Abidian 01, Ixory Coast JAPAN Marantz Japan Inc. 35-1 Sagami Ohno 7-Chome, Sagamianreshi, Kanagawa 228-8505, Japan GOREA Mik Enterprises Ltd. 121-210, 27 Shinhan Bide, 274-17 Seokyo-dong, Mapo-ku, Seoul, Korea ATVIA Ace Ltd. 61, LacPlesa Str., Rigo LV 1011, Latvia EBANON A2 Electronics S.A., 1 PO. Box 11283, Beirut, Lebanon MILTAY MARKET EUROPE PASCO Stine 8 J. Lavel 8, Menara Genesis, No. 33, Jalan Suttan Ismail, 50250 Kuala Lumpur, Malaysia MULTARY MARKET EUROPE PASCO GromH PO Box 1280, Sandhausen Box 8020, Germany VETHERLANDS Marantz Donesic Sales A bision of Marantz Europe BV, Buiding SPE, PO. Box 8002, 5600 JB Eindhoven, The Netherlands VEW ZEALAND Widash Audio Systems A division of Marantz Fordes Mila Nuckina, New Zealand VORWAY Audio Nord Sandhausen BRO, Sandhausen BRO, Norde VORID Philips Proleka Sp. z.o. Onmerio Ge Electronics Ind	INDIA	NOVA Audio Private	
SRAEL Elmor Ltd. 52 Heh Beiyar Street, Kikar Hamedina, Tel Aviv, Israel TALY Marantz Italy Via Casati 22, 20052 Monz (Milano), Italy, Servizio Consumatori 1678-20026, Numero Verde VORY COAST Hifwoir B.P. 2428, Abidjan 01, Ivory Coast JAPAN Marantz Japan Inc. 35-1 Sagami Dono 7-Chome, Sagamihara-shi, Kanagawa 228-8505, Japan KOREA Mit Enterprises Ltd. 121-1210, 2F Shinhan Bidg, 247-17 Seoky-odong, Mapo-ku, Seoul, Korea JUWAIT avialamiah Electronics Intl. PO. Box 196, Salminia 2002; Kuwait ATVIA Ace Ltd. 61, LacPleas Str., Flog LV 1011, Latvia ATVIA Ace Ltd. Austros, Vartu G/S, Pasazo SKG, 2001 Vilnius, Lithuania MaLAYSIA Wo Kee Hong Electronics An. PC. Box 193, Beinru L, Lebanon MUTTAY MARKET EUROPE PASCO Comb PO BOX 1200, Sandhauson Bozio, Germany MUTTAY MARKET EUROPE PASCO Comb PASCO Ando, Sandhauson Bozio, Germany VETHERLANDS Marantz Domesic Sales A division of Marantz Europe BV, Building STP, P.O. Box 60002, 5600 JB Eindhoven, The Netherlands VETHERLANDS Marantz Domesic Sales A division of Marantz Europe BV, Building STP, P.O. Box 6000, 2500 JB Eindhoven, The Netherlands VETHERLANDS Marantz Do	IRAN	Home Co.	5th floor no 878 Philips Building Enghelab ave, P.O. 11365/7844 Tehran, Iran
TALY Marantz Italy Via Casati 23, 20052 Monza (Milano), Ikuy, Servizio Consumatori 1678-20026, Numero Verde Vordy OXPY COAST JAPAN Marantz, Japan Inc. 35-1 Sagami Ohno 7-Chome, Sagamiarsehi, Kanagawa 228-8505, Japan JAPAN Marantz, Japan Inc. 35-1 Sagami Ohno 7-Chome, Sagamiarsehi, Kanagawa 228-8505, Japan GOREA Mk Enterprises Ld. 12-1201, 25 Fohnhan Bidg, 24-24-17 Seokyo-dong, Mapo-ku, Seoul, Korea LWMT aklamish Electronics Intl. PO. Box 8196, Salmish 2052, Kuwait _EBANON A2 Electronics SA. 1, PO. Box 112833, Beirut, Lebanon _THUANIA Accapaella Ld. Ausros, Vartu G5, Pasazo SKG, 2001 Vilnius, Lithuania ALLAYSIA Wo Kee Hong Electronics Sdn. Bd. Suite 3.1. Lewel 6, Meana Genesis, No. 33, Jalan Suitan Ismail, 50250 Kuala Lumpur, Malaysia MALTA Doneo Co Ltd. 78 The Strand, Silema SLMO7, Malta Mumur, Malaysia MUTRAY WARKET EUROPE PASCO Grohb H PO Box 1280, Sanchausen 69200, Germany VETHERLANDS Warantz Zondex KE Betorinois Ltd. PO Box 1280, Sanchausen 69200, Cermany VETHERLAND VETHERLAND Wildash Audio Systems 14 Malvern Road, M. Albert, Auckland, New Zealand ORWAY Audio Nord Sandkerveien el. (Suito Nar, No 85 A, 1050 Lisb	IRELAND		
VORY COAST Hiffvoir B.P. 2428, Abridjan 01, Ivory Coast JAPAN Marantz Japan Inc. 351 Sagami Ohno 7-Chone. Sagamihara-shi, Kanagawa 228-8505, Japan KOREA Mik Enterprises Ltd. 121-210, 2F Shinhan Bidg., 247-17 Saokyo-dong, Mapo-ku, Seoul, Korea KUWAIT alkamiah Electronics Intl. P.O. Box 196 Samiah 22052, Kuwait ATVIA Ace Ltd. P.O. Box 11 2833, Beirut, Lebanon LEBANON AZ Electronics S.A., 1, P.O. Box 11 2833, Beirut, Lebanon MALAYSIA Wo Kee Hong Electronics Sdn. Bhd. Suite 8.1, Level 8, Menara Genesis, No.33, Jalan Sultan Ismail, 50250 Kuala Lumpur, Malaysia MALAYSIA Wo Kee Hong Electronics Ltd. P.O. Box 635, Bell Village, Port Louis, Muritius MULTARY MARKET EUROPE PASCO GmbH PO BOX 1280, Sandhausen 69200, Germany VETHERLANDS Marantz Domestic Sales Advision of Marantz Europe B.V., Building SFLP, P.O. Box 80002, 5600 JB Eindhoven, The Netherlands VEW ZEALAND Wildash Audio Systems 14 Malvern Road, Mir. Maber, Auckland, New Zealand VORWAY Audio Kord Sandkervelen 64, Oslo 0483, Norway DANN Mustafa & Jawad Trading CO. P.O. Box 4018, Ruwi, Oman VORWAY Audio Kord Sardadrushy Oaks, 575-563	ISRAEL		
JAPAN Marantz Japan Inc. 35-1 Sagami Ohno 7-Chome. Sagaminers-shi, Kanagawa 228-8505, Japan GOREA Mk Enterprises Lid. 121-210, 25 Shinhan Bidg, 247-17 Seckyo-dong, Mapo-ku, Seoul, Korea ATVA Ace Lid. 61, LacPlesa Str., Riga LV 1011, Latvia EBANON AZ Electronics S.A., 1, P.O. Box 112833, Beiruri, Lebanon ALTHAIANIA Ace Lid. Ausros, Vartu GS, Pasazo SKo, S.A., Jalan Sutan Ismail, 50250 Kuala Lumpur, Malaysia MALAYSIA Wo Keel Hong Electronics St.A. Bhd. Suite 3.1, Level 8, Menara Genesis, No. 33, Jalan Sutan Ismail, 50250 Kuala Lumpur, Malaysia MALTA Doneo Co Lid. 78 The Strand, Silema SLMO7, Malta MURTRY MARKET EUROPE PASCO GmbH PO Box 685, Bell Village, Port Louis, Mauritius MULTRARY MARKET EUROPE PASCO GmbH PO Box 685, Bell Village, Port Louis, Mauritius VETHERLANDS Marantz Europe BV, Building SFF2, PO, Box 80002, 5600 JB Eindhoven, The Netherlands VGRWAY Audio Nord Sandkerreise 64, Scio Od433, Norway OARNN Mustafa & Jawad Trading CO. PO. Box 69118, Ruwi, Oman POLAND Philips Polska Sp. 2.o. o. AL-Jerozoitmike 1954, Out Shan, Road, Longford, Middlesex UB7 OEH, U.K. PORFESSIONAL EUROPE Marantz Prof			
COREA Mk Enterprises Ltd. 121-210, 2F Shinhan Bidg, 247-17 Seekyo-dong, Mapo-ku, Seoul, Korea CIWAIT alAlamiah Electronics Intl. PO. 6xx 8196, Salmiah 22062, Kuwait ATVIA Aoe Ltd. 61, LacPleas Str., Riga LV 1011, Latvia ATVIA Ace Lectronics S.A., 1, PO. 6xx 8196, Salmiah 22062, Kuwait THUANIA Accapella Ltd. Ausros, Vanto GF, Pasazo SKG, 2001 Vilnius, Lithuania MALXYSIA Wo Kee Hong Electronics Sch. Bh. Sulte 8.1, Level 8, Menara Genesis, No. 33, Jalan Sultan Ismail, 50250 Kuala Lumpur, Malaysia MULTARY MARKET EUROPE PASCO GmbH PO Box 1280, Sandhauson 65200, Germany VETHERLANDS Marantz Domestic Sales A division of Marantz Europe B.V., Building SFL2, PO. Box 8002, 5600 JB Eindhoven, The Netherlands VEW ZEALAND Widash Audio Systems 14 Malvern Road, ML, Albenr, Auxkland, New Zealand ORWAY Audio Nord Sandkerveine 64, Oslo 0433, Norway Sandkerveine 64, Oslo 0433, Norway, New Zealand ORTUGAL Corel2 Corel2 Corel2 Corel2 Corel3 ORNA Marantz Professional Products Sinsbarder Jonka, Nuisi Birari, Ne 85 A, 1050 Lisboa, Portugal Corel3 ROFTUGAL Corel2 Corel2			
GUWAIT alAlamiah Electronics Intl. P.O. Box 8196, Salmiah 22052, Kuwait ATVIA Ace Ltd. 61, LacPiesa Str., Rigu V 1011, Latvia LEBANON AZ Electronics S.A., 1, P.O. Box 11 2833, Beirut, Lebanon ALTHAJNIA Accapella Ltd. Ausros, Vartu Gr5, Pasazo SKG., 200 Vilnius, Lithuania MALTA Doneo Co Ltd. 78 The Strand, Silema SLMOT, Mata MAURTIUS SKR Electronics Ltd. P.O. Box 685, Sell Village, Port Louis, Mauritius MULTARY MARKET EUROPE PASCO GmbH PO BOX 1280, Sandhausen 69200, Germany VETHERLANDS Marantz Donestic Sales A division of Marantz Zuoree B.V. Building SFT-2. O.S. 0x 8002, 5600 JB Eindhoven, The Netherlands VETWERLAND Wilash Audio Systems 14 Malvern Road, ML Albert, Auckland, New Zealand VORWAY Audio Nord Sandkerveine 64, Oslo 0483, Norway OARN Mustafa & Jawad Trading CO. P.O. Box 1916, Ruwi, Orman POLADD Philips Polska Sp. z.o.o. Al-Jerozolimskie 195b, 02 222 Warsawa, Poland Cornerico de Electrónice Lda., Av. Luis Bivar, No 85 A, 1050 Lisboa, Portugal Kragsbridge House, Padbury Oaks, 575-583 Bath Road, Longford, Middleesex UB7 0EH, U.K. ROFESSIONAL EUROPE Marantz Professional Products Kingsbridge House, Padbury Oaks, 575-583 Bath Road, Longford, Middle			
ATVIA Ace Lid. 61, LacPiesa Str., Riga LV 1011, Latvia EBANON AZ Electronics S.A., 1 P.O. Box 11 2833, Beirut, Lebanon ITHUANIA Accapella Ld. Ausros, Vartu G/S, Pasazo SKG., 2001 Vilnius, Lithuania MALAYSIA Wo Kee Hong Electronics Std. BH. Suite 8.1, Level 8, Menara Genesis, No. 33, Jalan Suitan Ismail, 50250 Kuala Lumpur, Malaysia MAURTINS SKR Electronics Ltd. P.O. Box 685, Bell Village, Port Louis, Mauritius MULTARY MARKET EUROPE PASCO GmbH PO BOX 1280, Sandhausen 69200, Germany VETHERLANDS Marantz Domestic Sales A division of Marantz Europe B.V., Building SFF2, P.O. Box 80002, 5600 JB Eindhoven, The Netherlands NEW ZEALAND Wildash Audio Systems 14 Malvern Road, Mt. Albert, Auckland, New Zealand ORRVAY Audio Nord Sandkerveien 64, Oslo 0483, Norway POLAND Philips Polska Sp. z.o. Al. Jercolimskie 1950, Ona OPCLAND Philips Polska Sp. z.o. Al. Jercolimskie 1950, Care 22 POLAND Philips Polska Sp. z.o. Al. Jercolimskie 1950, Care 22 RofFESSIONAL UROPC Marantz Professional Products Kingsbridge House, Pathury Oaks, 57-583 Bat Road, Longford, Middlesex UB7 0EH, UK. ROFESSIONAL UROPC Marantz Professional			
EBANON A2 Electronics S.A., 1, P.O. Box 11 2833, Beirut, Lebanon ITHUANIA Accapella Ltd. Ausros, Vartu GS, Pasazo SKG, 2001 Vilnius, Lintuania MALAYSIA Wo Kee Hong Electronics Sdn. Bhd. Suite 8.1. Leval 8, Menara Genesis, No. 33, Jalan Sultan Ismail, 50250 Kuala Lumpur, Malaysia MALTA Doneo Co Ltd. 70 The Strand, Siema SLMOY, Matta MAURTIUS SKR Electronics Ltd. PO. Box 6855, Bell Village, Port Louis, Mauritius WILITARY MARKET EUROPE PASCO GmbH PO BOX 1280, Sandhausen 69200, Germany VETHERLANDS Marantz Domestic Sales A division of Marantz Europe B.V., Building SPT2, P.O. Box 80002, 5600 JB Eindhoven, The Netherlands NORWAY Audio Nord Sandkerveien 64, Oslo 0483, Norway ONRWAY Audio Nord Sandkerveien 64, Oslo 0483, Norway ORTUGAL Comércio de Electrónica Lda., Av. Luis Bivar, No 85 A, 1050 Lisboa, Portugal Confeico de Electronica Lda., Av. Luis Bivar, No 85 A, 1050 Lisboa, Portugal Comércio de Electronica Lda., Av. Luis Bivar, No 85 A, 1050 Lisboa, Portugal ROFESSIONAL EUROPE Marantz Professional Products Distributed by: Superscope Technologies Inc., 1000 Corporate Bivd. Ste.D, Aurora, Illino ADATAR Almana & Partners W.WL. P.O. Box 49, Doha, Qatar Po. Box 112, ApLLA V3, 6100 Saint Denis, Ile de Ia Reunion </th <th></th> <th></th> <th></th>			
LTHUANIA Accapella Ltd. Ausros, Vartu Q/S, Paszzo SKR, 2001 Vilnius, Lithuania WALAYSIA Wio Kee Hong Electronics Sdn. BM. Suite 8.1, Level 8, Menara Genesis, No. 33, Jalan Sultan Ismail, 50250 Kuala Lumpur, Malaysia MALTA Doneo Co. Ltd. 76 The Strand, Silema SLM07, Mata MAURTIUS SKR Electronics Ltd. PO. Box 685, Bell Village, Port Louis, Mauritius MULTARY MARKET EUROPE PASCO GmbH PO BOX 1280, Sandhausen 68200, Germany VETHERLANDS Marantz Domestic Sales A division of Marantz Europe B.V., Walding SF2, P.O. Box 80002, 5600 JB Eindhoven, The Netherlands VBWZEALAND Wildash Audio Systems 14 Malvern Road, M. Albert, Auckland, New Zealand VORWAY Audio Nord Sandkerveien 64, Oslo 0483, Norway OALND Philips Polska Sp. z.o. Al Jerczolimskie 195b, 02 222 Warszawa, Poland OCLAND Marantz Professional Products Kingsbridge House, Padbury Oaks, 575-583 Bath Road, Longford, Middlesex UB7 OEH, U.K. ROFESSIONAL U.S.A. Marantz Professional Products Distributed by: Superscope Technologies Inc., 1000 Corporate Blvd. Ste.D, Aurora, Illino SATAR Adawia Univ. Electr. Apl P.O. Box 2154, Alkhobar 31952, Saudi Arabia SMOAPORE Wo Kee Hong Distribution PT ELW P.O. Box 2164, Alkho			
WALAYSIA Wo Kee Hong Electronics Sdn. Bhd. Suite 8.1, Level 8. Menars Genesis, No. 33, Jalan Suitan Ismail, 50250 Kuala Lumpur, Malaysia MALTA Doneo Co Ltd. 78 The Strand, Sliema SLM07, Malta MAURTIUS SKR Electronics Ltd. P.O. Box 685, Bell Village, Port Louis, Mauritius MULTARY MARKET EUROPE PASCO GmbH PO BOX 1280, Sandhausen 69200, Germany VETHERLANDS Marantz Domestic Sales A division of Marantz Europe B.V., Building SFE2, P.O. Box 80002, 5600 JB Eindhoven, The Netherlands VETHERLANDS Marantz Domestic Sales A division of Marantz Europe B.V., Building SFE2, P.O. Box 80002, 5600 JB Eindhoven, The Netherlands VORWAY Audio Nord Sandkerveien 64, Oslo 0483, Norway OANN Mustafa & Jawad Trading CO. P.O. Box 1918, Ruwi, Oman *OLAND Philips Polska Sp. z.o. AlJerozolimskie 195b, 02 222 Warszawa, Poland *ORTUGAL Corel2 Comércio de Electrónica Lda, Av. Luis Bivar, No 85 A, 1050 Lisboa, Portugal ROFESSIONAL U.S.A. Marantz Professional Products Kingsbridge House, Padbury Oaks, 575-583 Bath Road, Longford, Middlesex UB7 0EH, U.K. ROFESSIONAL U.S.A. Marantz Professional Products P.O. Box 49, Doha, Qatar REUNION Vision + 180 Rue du Marechal Lecler			
MALTA Doneo Co. Ltd. 78 The Strand, Silema SLMOY, Malta MAURITIUS SKR Electronics Ltd. PO. Box 685, Bell Village, Port Louis, Mauritius MULTARY MARKET EUROPE PASCO GmbH PO BOX 1280, Sandhausen 69200, Germany VETHERLANDS Marantz Domestic Sales A division of Marantz Europe BV, Build, New Zelaland VERW ZEALAND Wildash Audio Systems 14 Malvern Road, M. Albert, Auckland, New Zelaland VORWAY Audio Nord Sandkerveien 64, Oslo 0483, Norway POLAND Philips Polska Sp. z.o.o. Al. Jerozolimskie 195b, 02 222 Warszawa, Poland PORTUGAL Corel2 Cornércio de Electrónica Ltda. Av. Luis Bivar, No 85 A, 1050 Lisboa, Portugal ROFESSIONAL U.S.A. Marantz Professional Products Distributed by: Superscope Technologies Inc., 1000 Corporate Blvd. Ste.D, Aurora, Illino ATAR Advalia Nova Music Entertainment 5, Zagazului Str. Bl.1G, apt.18, sector 1, Bucharest, Romania RUSIA Absolute Audio 7/2, Montazhnaya Street, 107497 Molscow, Russia Saudi Arabia SINGAPORE Wo Kee Hong Distribution PTE Ltd. 100 oo Seng Road, 2004 Zoulia, Singapore 368357 SUOVAKIA Bis Audio s.r.o. Nam. SNP 10, 96001 Zvolens, Slovakia			
MAURTIUS SKR Electronics Ltd. P.O. Box 685, Bell Village, Port Louis, Mauritius MILITARY MARKET EUROPE PASCO GmbH PO BOX 1280, Sandhausen 69200, Germany VETHERLANDS Marantz Dornestic Sales A division of Marantz Europe B.V., Building SFF2, PO. Box 80002, 5600 JB Eindhoven, The Netherlands VEW ZEALAND Wildash Audio Systems 14 Malvern Road, Mt. Albert, Auckland, New Zealand VORWAY Audio Nord Sandkerveien 64, Oslo 0483, Norway OMAN Mustafa & Jawad Trading CO. P.O. Box 1918, Ruwi, Oman POLAND Philips Polska Sp. z.o.o. Al.Jerozolimskie 195b, 02 222 Warszawa, Poland ORTUGAL Corel2 Comércio de Electrónica Lda, Av. Luís Bivar, No 85 A, 1050 Lisboa, Portugal ROFESSIONAL USA. Marantz Professional Products Kingsbridge House, Padbury Oaks, 575-583 Bath Road, Longford, Middlesex UB7 0EH, U.K. ROFESSIONAL USA. Marantz Professional Products Kingsbridge House, Padbury Oaks, 575-583 Bath Road, Longford, Middlesex UB7 0EH, U.K. ROFESSIONAL USA. Marantz Brofessional Products Kingsbridge House, Padbury Oaks, 575-583 Bath Road, Longford, Middlesex UB7 0EH, U.K. SUBINO Vision + 180 Rou Rue du Marechal Leclerc, 97400 Saint Denis, Ile de la Reunion ROMAINA Nova Music Enten			
WILLTARY MARKET EUROPE PASCO GmbH PO BOX 1280, Sandhaures ne 93200, Germany NETHERLANDS Marantz Domestic Sales A division of Marantz Europe B.V., Building SFE2, P.O. Box 80002, 5600 JB Eindhoven, The Netherlands VEW ZEALAND Wildash Audio Systems 14 Malvern Road, Mt. Albert, Auckland, New Zealand VORWAY Audio Nord Sandkerveien 64, Oslo 0483, Norway OMAN Mustafa & Jawad Trading CO. P.O. Box 1918, Ruwi, Oman POLAND Philips Polska Sp. z.o.o. Al.Jerozolimskie 195b, 02 222 Warszawa, Poland PORTUGAL Correlz Comércio de Electrónica Lda, Av. Luís Bivar, No 85 A, 1050 Lisboa, Portugal ROFESSIONAL EUROPE Marantz Professional Products Distributed by: Superscope Technologies Inc., 1000 Corporate Blvd. Ste. D, Aurora, Illino QATAR Almana & Partners W.W.L. P.O. Box 49, Doha, Qatar Edunion ROFESSIONAL USA. Nava Music Entertainment 5, Zagazului Str. BL 1G, ap.118, sector 1, Bucharest, Romania SUSSIA Adawita Univ. Electr. Apl P.O. Box 2154, Alkhobar 31952, Saudi Arabia SINGAPORE Wo Kee Hong Distribution PTE Ltd. 130 Joo Seng Road, #020-20 livine Building, Singapore 368357 SLOVENIA Bis Audio s.r.o. Narintska 152, HALA V73, 61000 Lipu			
NETHERLANDS Marantz Domestic Sales A division of Marantz Europe B.V., Building SFF2, P.O. Box 80002, 5600 JB Eindhoven, The Netherlands NEW ZEALAND Wildash Audio Systems 14 Malvern Road, Mt. Albert, Auckland, New Zealand VORWAY Audio Nord Sandkerveien 64, Oslo 0433, Norway DMAN Mustafa & Jawad Trading CO. P.O. Box 1918, Ruwi, Oman POCLAND Philips Polska Sp. z.o. Al. Jerozolimskie 195b, 02 222 Warszawa, Poland PORTUGAL Correiz Comércio de Electrónica Lda, Av. Luís Bivar, No 85 A, 1050 Lisboa, Portugal ROFESSIONAL EUROPE Marantz Professional Products Distributed by: Superscope Technologies Inc., 1000 Corporate Blvd. Ste.D, Aurora, Illino PATAR Almana & Partners W.W.L. P.O. Box 49, Doha, Qatar Sector 1, Buchrest, Romania RUSSIA Absolute Audio 7/2, Montazhnaya Street, 107497 Moscow, Russia SAUDI Arabia SINGAPORE Wo Kee Hong Distribution PTE Ltd. BJ.O. Sox 2154, Alkhobra 31952, Saudi Arabia Slovenia SINOAPORE Wo Kee Hong Distribution PTE Ltd. SJ.O Sox 810, Apartado 2065, Madrid 28027, Spain Sel LANKA SIL ArkKIA Bofex Smartinska 152, HALA V/3, 61000 Ljubljan, Slovenia SOUVENIA SUOVENIA </th <th></th> <th></th> <th></th>			
VEW ZALAND Wildash Audio Systems 14 Malvern Road, Mt. Johert, Auckland, New Zealand NORWAY Audio Nord Sandkerveien 64, Oslo 0483, Norway NORMAN Mustafa & Jawad Trading CO. P.O. Box 1918, Ruwi, Oman OLAND Philips Polska Sp. z.o.o. Al.Jerozolimskie 1950, 02 222 Warszawa, Poland OCRUGAL Corel2 Comércio de Electrónica Lda, Av. Luís Birva, No 85 A, 1050 Lisboa, Portugal ROFESSIONAL EUROPE Marantz Professional Products Kingsbridge House, Padbury Oaks, 575-583 Bath Road, Longford, Middlesex UB7 0EH, U.K. ROFESSIONAL US.A. Marantz Professional Products Distributed by: Superscope Technologies Inc., 1000 Corporate Bivd. Ste.D, Aurora, Illino ATAR Almana & Partners W.VL. P.O. Box 49, Doha, Qatar Reunion REUNION Vision + 180 Rue du Marechal Leclerc, 97400 Saint Denis, Ile de la Reunion RUSSIA Absolute Audio 7/2, Montazhnaya Street, 107497 Moscow, Russia SAUDI ARABIA Adawila Univ. Electr. Apl P.O. Box 491, 41004 Soluta Audio sr.o. SINGAPORE Wo Kee Hong Distribution PTE Ltd. 130 Joo Seng Road, #03-002 Olivine Building, Singapore 368357 SUOVAKIA Bis Audio sr.o. Nam. SNP 10, 96001 Zvolem, Slovakia <			
NORWAY Audio Nord Sandkerveien 64, Oslo 0483, Norway DMAN Mustafa & Jawad Trading CO. P.O. Box 1918, Ruwi, Oman OPCLAND Philips Polska Sp. z.o. Al.Jerozolimskie 195b, 02 222 Warszawa, Poland ORTUGAL Correl2 Comércio de Electronica Lda, Av. Luís Bivar, No 85 A, 1050 Lisboa, Portugal ROFESSIONAL EUROPE Marantz Professional Products Kingsbridge House, Padbury Oaks, 575-583 Bath Road, Longford, Middlesex UB7 0EH, U.K. PROFESSIONAL U.S.A. Marantz Professional Products Bistributed by: Superscope Technologies Inc., 1000 Corporate Blvd. Ste.D, Aurora, Illino DATAR Almana & Partners W.W.L. P.O. Box 49, Doha, Qatar Reunion REUNION Vision + 180 Rue du Marechal Leclerc, 97400 Saint Denis, Ile de la Reunion SAUDI ARABIA Adawia Univ. Electr. Apl PO. Box 2154, Alkhobar 31952, Saudi Arabia SINGAPORE Wo Kee Hong Distribution PTE Ltd. 130 Joo Seng Road, #03-02 Olivine Building, Singapore 368357 SLOVENIA Bofex Smartinska 152, HALA V/3, 61000 Liybljana, Slovenia SUVIT AFRICA Coherent Imports (PTY) Ltd. P.O. Box 1614, Alberton, 1450, South Africa SPAIN Marantz Spain Marantrd Seng Galle Road, Colombo - 3, Sri Lanka <t< th=""><th>NEW ZEALAND</th><th></th><th></th></t<>	NEW ZEALAND		
POLAND Philips Polska Sp. z.o.o. Al.Jerozolimskie 195b, 02 222 Warszawa, Poland CORTUGAL Corel2 Comércio de Electrónica Lda., Av. Luis Bivar, No 85 A, 1050 Lisboa, Portugal PROFESSIONAL EUROPE Marantz Professional Products Kingsbridge House, Padbury Oaks, 575-583 Bath Road, Longford, Middlesex UB7 0EH, U.K. PATAR Almana & Partners W.W.L. P.O. Box 49, Doha, Qatar Distributed by: Superscope Technologies Inc., 1000 Corporate Blvd. Ste.D, Aurora, Illino ROMANIA Nova Music Entertainment 5, Zagazului Str. Bl 1G, apt.18, sector 1, Bucharest, Romania RUSSIA Absolute Audio 7/2, Montazhnaya Street, 107497 Moscow, Russia SNADI ARABIA Adawila Univ. Electr. Apl P.O. Box 2154, Alkhobar 31952, Saudi Arabia SINCAPORE Wo Kee Hong Distribution PTE Ltd. 130 Joo Seng Road, #03-02 Olivine Building, Singapore 368357 SLOVENIA Bofex Smartinska 152, HALA V/3, 61000 Ljubljana, Slovenia SOUTH AFRICA Coherent Imports (PTY) Ltd. P.O. Box 1614, Alberton, 1450, South Africa SPAIN Marantz Spain Martinez Villergas 2, Apartado 2065, Madrid 28027, Spain SWITZERLAND Sound Company AG Postfach, 8010 Zürich, Switzerland SWITZERLAND Sound Company AG Post	NORWAY	Audio Nord	
PORTUGAL Corel2 Comércio de Electrónica Lda., Av. Luís Bívar, No 85 A, 1050 Lisboa, Portugal RROFESSIONAL U.S.A. Marantz Professional Products Kingsbridge House, Padbury Oaks, 575-583 Bath Road, Longford, Middlesex UB7 0EH, U.K. DATAR Almana & Partners W.W.L. P.O. Box 49, Doha, Qatar Distributed by: Superscope Technologies Inc., 1000 Corporate Bivd. Ste.D, Aurora, Illino QATAR Almana & Partners W.W.L. P.O. Box 49, Doha, Qatar Distributed by: Superscope Technologies Inc., 1000 Corporate Bivd. Ste.D, Aurora, Illino RUNION Vision + 180 Rue du Marechal Leclerc, 97400 Saint Denis, Ile de la Reunion Totamana RUNSIA Absolute Audio 7/2, Montazhnaya Street, 107497 Moscow, Russia Saudi Arabia SAUDI ARABIA Adawila Univ. Electr. Apl P.O. Box 2154, Alkhobar 31952, Saudi Arabia Sulvakika SINGAPORE Wo Kee Hong Distribution PTE Ltd. 130 Joo Seng Road, #03-02 Olivine Building, Singapore 368357 SLOVAKIA SLOVAKIA Bofex Smartinska 152, HALA V/3, 61000 Ljubljana, Slovenia SOUTH AFRICA Coherent Imports (PTY) Ltd. P.O. Box 1614, Alberton, 1450, South Africa SWEDEN Audio Nord SWEDEN Audio Nord Almedalsvagen 4, Gotenborg 402-23, Sweden Switriz	OMAN	Mustafa & Jawad Trading CO.	P.O. Box 1918, Ruwi, Oman
PROFESSIONAL EUROPE Marantz Professional Products Kingsbridge House, Padbury Oaks, 575-583 Bath Road, Longford, Middlesex UB7 0EH, U.K. PROFESSIONAL U.S.A. Marantz Professional Products Distributed by: Superscope Technologies Inc., 1000 Corporate Blvd. Ste.D, Aurora, Illino QATAR Almana & Partners W.W.L. PO. Box 49, Doha, Qatar REUNION Vision + 180 Rue du Marechal Leclerc, 97400 Saint Denis, Ile de la Reunion ROMANIA Nova Music Entertainment 5, Zagazului Str. Bl.1G, apt. 18, sector 1, Bucharest, Romania SUDI ARABIA Adawlia Univ. Electr. Apl PO. Box 2154, Alkhobar 31952, Saudi Arabia SINGAPORE Wo Kee Hong Distribution PTE Ltd. 130 Joo Seng Road, #03-02 Olivine Building, Singapore 368357 SLOVARIA Bis Audio s.r.o. Nam. SNP 10, 96001 Zvolem, Slovakia SOUTH AFRICA Coherent Imports (PTY) Ltd. PO. Box 1614, Alberton, 1450, South Africa SPAIN Marantz Spain Martinez Villergas 2, Apartado 2065, Madrid 28027, Spain SRI LANKA The listening Room Mezzanine Floor, The Landmark 385, Galle Road, Colombo - 3, Sri Lanka SWEDEN Audio Nord Almedalsvagen 4, Gotenborg 402-23, Sweden SWETERLAND Sound Company AG Postfach, 8010 Zürich, Switzerland	POLAND	Philips Polska Sp. z.o.o.	Al.Jerozolimskie 195b, 02 222 Warszawa, Poland
PROFESSIONAL U.S.A. Marantz Professional Products Distributed by: Superscope Technologies Inc., 1000 Corporate Blvd. Ste.D, Aurora, Illino DATAR Almana & Partners W.W.L. P.O. Box 49, Doha, Qatar REUNION Vision + 180 Rue du Marechal Leclerc, 97400 Saint Denis, Ile de la Reunion SAUDI ARABIA Nova Music Entertainment 5, Zagazului Str. Bl.1G,apt.18, sector 1,Bucharest, Romania SUSIA Absolute Audio 7/2, Montzchnaya Street, 107497 Moscow, Russia SAUDI ARABIA Adawia Univ. Electr. Apl P.O. Box 2154, Alkhobar 31952, Saudi Arabia SINGAPORE Wo Kee Hong Distribution PTE Ltd. 130 Joo Seng Road, #03-02 Olivine Building, Singapore 368357 SLOVAKIA Bis Audio s.r.o. Nam. SNP 10, 96001 Zvolem, Slovakia SOUTH AFRICA Coherent Imports (PTY) Ltd. P.O. Box 1614, Alberton, 1450, South Africa SPAIN Marantz Spain Martinez Villergas 2, Apartado 2065, Madrid 28027, Spain SRI LANKA The listening Room Mezzanine Floor, The Landmark 385, Galle Road, Colombo - 3, Sri Lanka SWEDEN Audio Nord Almedalsvagen 4, Gotenborg 402-22, Sweden SWETZELAND Sound Company AG Postfach, 8010 Zürich, Switzerland SYRIA Hamzeh & Partners Hafez Ibrahim Str. No 117, Damascus Shalan, Syria <th>PORTUGAL</th> <th>Corel2</th> <th></th>	PORTUGAL	Corel2	
QATAR Almana & Partners W.W.L. P.O. Box 49, Doha, Qatar REUNION Vision + 180 Rue du Marechal Leclerc, 97400 Saint Denis, Ile de la Reunion ROMANIA Nova Music Entertainment 5, Zagazului Str. Bl. 1G, apt. 18, sector 1, Bucharest, Romania RUSSIA Absolute Audio 7/2, Montazhnaya Street, 107497 Moscow, Russia SAUDI ARABIA Adawlia Univ. Electr. Apl P.O. Box 2154, Alkhobar 31952, Saudi Arabia SINGAPORE Wo Kee Hong Distribution PTE Ltd. 130 Joo Seng Road, #03-02 Olivine Building, Singapore 368357 SLOVAKIA Bis Audio s.r.o. Nam. SNP 10, 96001 Zvolem, Slovakia SLOVENIA Bofex Smatrinska 152, HALA V/3, 61000 Ljubljana, Slovenia SOUTH AFRICA Coherent Imports (PTY) Ltd. P.O. Box 1614, Alberton, 1450, South Africa SPAIN Marantz Spain Martinez Villergas 2, Apartado 2065, Madrid 28027, Spain SRI LANKA The listening Room Mezzanine Floor, The Landmark 385, Galle Road, Colombo - 3, Sri Lanka SWEDEN Audio Nord Almedalsvagen 4, Gotenborg 402-23, Sweden SWITZERLAND Sound Company AG Postfach, 8010 Zürich, Switzerland SYRIA Hamzeh & Partners Hafez Ibrahim Str. No 117, Damascus Shalan, Syria THAILAND MRZ Standard C	PROFESSIONAL EUROPE	Marantz Professional Products	Kingsbridge House, Padbury Oaks, 575-583 Bath Road, Longford, Middlesex UB7 0EH, U.K.
REUNION Vision + 180 Rue du Marechal Leclerc, 97400 Saint Denis, Ile de la Reunion ROMANIA Nova Music Entertainment 5, Zagazului Str. Bl.1G,apt.18, sector 1, Bucharest, Romania RUSSIA Absolute Audio 7/2, Montazhnaya Street, 107497 Moscow, Russia SAUDI ARABIA Adawlia Univ. Electr. Apl P.O. Box 2154, Alkhobar 31952, Saudi Arabia SINGAPORE Wo Kee Hong Distribution PTE Ltd. 130 Joo Seng Road, #03-02 Olivine Building, Singapore 368357 SLOVAKIA Bis Audio s.r.o. Nam. SNP 10, 96001 Zvolem, Slovakia SLOVAKIA Bofex Smartinska 152, HALA V/3, 61000 Ljubljana, Slovenia SOUTH AFRICA Coherent Imports (PTY) Ltd. P.O. Box 1614, Alberton, 1450, South Africa SPAIN Marantz Spain Martinez Villergas 2, Apartado 2065, Madrid 28027, Spain SRI LANKA The listening Room Mezzanine Floor, The Landmark 385, Galle Road, Colombo - 3, Sri Lanka SWEDEN Audio Nord Almedalsvagen 4, Gotenborg 402-23, Sweden SWRIZERLAND Sound Company AG Postfach, 8010 Zürich, Switzerland SYRIA Hamzeh & Partners Hafez Ibrahim Str. No 117, Damascus Shalan, Syria TAHITI Covecolor Av. Prince Hinoi, Cours de l'union sacré, P.O. Box 2334, Papeete, Tahitit TAWAN<	PROFESSIONAL U.S.A.	Managete Destancianal Deservets	
ROMANIA Nova Music Entertainment 5, Zagazului Str. Bl.1G,apt.18, sector 1, Bucharest, Romania RUSSIA Absolute Audio 7/2, Montazhnaya Street, 107497 Moscow, Russia SAUDI ARABIA Adawlia Univ. Electr. Apl P.O. Box 2154, Alkhobar 31952, Saudi Arabia SINGAPORE Wo Kee Hong Distribution PTE Ltd. 130 Joo Seng Road, #03-02 Olivine Building, Singapore 368357 SLOVAKIA Bis Audio s.r.o. Nam. SNP 10, 96001 Zvolem, Slovakia SLOVAKIA Bofex Smartinska 152, HALA V/3, 61000 Ljubljana, Slovenia SOUTH AFRICA Coherent Imports (PTY) Ltd. P.O. Box 1614, Alberton, 1450, South Africa SPAIN Marantz Spain Martinez Villergas 2, Apartado 2065, Madrid 28027, Spain SRI LANKA The listening Room Mezzanine Floor, The Landmark 385, Galle Road, Colombo - 3, Sri Lanka SWEDEN Audio Nord Almedalsvagen 4, Gotenborg 402-23, Sweden SWRIZERLAND Sound Company AG Postfach, 8010 Zürich, Switzerland SYRIA Hamzeh & Partners Hafez Ibrahim Str. No 117, Damascus Shalan, Syria TALINN Pai-Yuing Co. Ltd. 6th No 148 Sung Kiang Road, Taipei 10429, Taiwan R.O.C. THAILAND MRZ Standard Co. Ltd. 746-750 Mahachai Road, Wang			
RUSSIAAbsolute Audio7/2, Montazhnaya Street, 107497 Moscow, RussiaSAUDI ARABIAAdawlia Univ. Electr. AplP.O. Box 2154, Alkhobar 31952, Saudi ArabiaSINGAPOREWo Kee Hong Distribution PTE Ltd.130 Joo Seng Road, #03-02 Olivine Building, Singapore 368357SLOVAKIABis Audio s.r.o.Nam. SNP 10, 96001 Zvolem, SlovakiaSLOVENIABofexSmartinska 152, HALA V/3, 61000 Ljubljana, SloveniaSOUTH AFRICACoherent Imports (PTY) Ltd.P.O. Box 1614, Alberton, 1450, South AfricaSPAINMarantz SpainMartinez Villergas 2, Apartado 2065, Madrid 28027, SpainSRI LANKAThe listening RoomMezzanine Floor, The Landmark 385, Galle Road, Colombo - 3, Sri LankaSWEDENAudio NordAlmedalsvagen 4, Gotenborg 402-23, SwedenSWITZERLANDSound Company AGPostfach, 8010 Zürich, SwitzerlandSYRIAHamzeh & PartnersHafez Ibrahim Str. No 117, Damascus Shalan, SyriaTAHITICovecolorAv. Prince Hinoi, Cours de l'union sacré, P.O. Box 234, Papeete, TahitiTAWANPai-Yuing Co. Ltd.6th No 148 Sung Kaing Road, Taipei 10429, Taiwan R.O.C.THALLANDMRZ Standard Co. Ltd.746-750 Mahachai Road, Wangburapa, Bangkok 10200, ThailandTURESIASociete EDEVIG40, Avenue du Golfe Arabe, El Menzah, 1004, TunesiaTURKEYTürk Philips Ticaret A.S.Yukari Dudullu Organize sanayi Bolgesi, 2.Cadde no.28, 81260 Umraniye-Istanbul, TurkeyJ.K.Marantz Hifi UK Ltd.Kingsbridge House, Padbury Oaks, 575-583 Bath Road, Longford, Middlesex UB7 0EH, U.K.J.S.A.Marantz America Inc.1100 Maplewoo	QATAR	Almana & Partners W.W.L.	P.O. Box 49, Doha, Qatar
SAUDI ARABIA Adawlia Univ. Electr. Apl P.O. Box 2154, Alkhobar 31952, Saudi Arabia SINGAPORE Wo Kee Hong Distribution PTE Ltd. 130 Joo Seng Road, #03-02 Olivine Building, Singapore 368357 SLOVAKIA Bis Audio s.r.o. Nam. SNP 10, 96001 Zvolem, Slovakia SLOVENIA Bofex Smartinska 152, HALA V/3, 61000 Ljubljana, Slovenia SOUTH AFRICA Coherent Imports (PTY) Ltd. P.O. Box 1614, Alberton, 1450, South Africa SPAIN Marantz Spain Martinez Villergas 2, Apartado 2065, Madrid 28027, Spain SRI LANKA The listening Room Mezzanine Floor, The Landmark 385, Galle Road, Colombo - 3, Sri Lanka SWEDEN Audio Nord Almedalsvagen 4, Gotenborg 402-23, Sweden SWITZERLAND Sound Company AG Postfach, 8010 Zürich, Switzerland SYRIA Hamzeh & Partners Hafez Ibrahim Str. No 117, Damascus Shalan, Syria TAHTI1 Covecolor Av. Prince Hinoi, Cours de l'union sacré, P.O. Box 2334, Papeete, Tahiti TAWAN Pai-Yuing Co. Ltd. 6th No 148 Sung Kiang Road, Taipei 10429, Taiwan R.O.C. THAILAND MRZ Standard Co. Ltd. 746-750 Mahachai Road, Wangburapa, Bangkok 10200, Thailand TUNESIA Societe EDEVIG 40, Avenue du Golfe	REUNION	Almana & Partners W.W.L. Vision +	P.O. Box 49, Doha, Qatar 180 Rue du Marechal Leclerc, 97400 Saint Denis, Ile de la Reunion
SINGAPORE Wo Kee Hong Distribution PTE Ltd. 130 Joo Seng Road, #03-02 Olivine Building, Singapore 368357 SLOVAKIA Bis Audio s.r.o. Nam. SNP 10, 96001 Zvolem, Slovakia SLOVENIA Bofex Smartinska 152, HALA V/3, 61000 Ljubljana, Slovenia SOUTH AFRICA Coherent Imports (PTY) Ltd. P.O. Box 1614, Alberton, 1450, South Africa SPAIN Marantz Spain Martinez Villergas 2, Apartado 2065, Madrid 28027, Spain SRI LANKA The listening Room Mezzanine Floor, The Landmark 385, Galle Road, Colombo - 3, Sri Lanka SWEDEN Audio Nord Almedalsvagen 4, Gotenborg 402-23, Sweden SWITZERLAND Sound Company AG Postfach, 8010 Zürich, Switzerland SYRIA Hamzeh & Partners Hafez Ibrahim Str. No 117, Damascus Shalan, Syria TAHITI Covecolor Av. Prince Hinoi, Cours de l'union sacré, P.O. Box 2334, Papeete, Tahiti TAWNN Pai-Yuing Co. Ltd. 6th No 148 Sung Kiang Road, Taipei 10429, Taiwan R.O.C. ITHAILAND MRZ Standard Co. Ltd. 746-750 Mahachai Road, Wangburapa, Bangkok 10200, Thailand TUNESIA Societe EDEVIG 40, Avenue du Golfe Arabe, El Menzah, 1004, Tunesia FURKEY Türk Philips Ticaret A.S. Yukari Dudullu O	REUNION ROMANIA	Almana & Partners W.W.L. Vision + Nova Music Entertainment	P.O. Box 49, Doha, Qatar 180 Rue du Marechal Leclerc, 97400 Saint Denis, Ile de la Reunion 5, Zagazului Str. Bl.1G,apt.18, sector 1,Bucharest, Romania
SLOVAKIA Bis Audio s.r.o. Nam. SNP 10, 96001 Zvolem, Slovakia SLOVENIA Bofex Smartinska 152, HALA V/3, 61000 Ljubljana, Slovenia SOUTH AFRICA Coherent Imports (PTY) Ltd. P.O. Box 1614, Alberton, 1450, South Africa SPAIN Marantz Spain Martinez Villergas 2, Apartado 2065, Madrid 28027, Spain SRI LANKA The listening Room Mezzanine Floor, The Landmark 385, Galle Road, Colombo - 3, Sri Lanka SWEDEN Audio Nord Almedalsvagen 4, Gotenborg 402-23, Sweden SWITZERLAND Sound Company AG Postfach, 8010 Zürich, Switzerland SYRIA Hamzeh & Partners Hafez Ibrahim Str. No 117, Damascus Shalan, Syria TAHITI Covecolor Av. Prince Hinoi, Cours de l'union sacré, P.O. Box 2334, Papeete, Tahiti TAIWAN Pai-Yuing Co. Ltd. 6th No 148 Sung Kiang Road, Taipei 10429, Taiwan R.O.C. THAILAND MRZ Standard Co. Ltd. 746-750 Mahachai Road, Wangburapa, Bangkok 10200, Thailand TUNESIA Societe EDEVIG 40, Avenue du Golfe Arabe, El Menzah, 1004, Tunesia FURKEY Türk Philips Ticaret A.S. Yukari Dudullu Organize sanayi Bolgesi, 2.Cadde no.28, 81260 Umraniye-Istanbul, Turkey J.S.A. Marantz America Inc. 1100 Maplewood Drive Itasca, IL 60143, U.S.A.	REUNION ROMANIA RUSSIA	Almana & Partners W.W.L. Vision + Nova Music Entertainment Absolute Audio	P.O. Box 49, Doha, Qatar 180 Rue du Marechal Leclerc, 97400 Saint Denis, Ile de la Reunion 5, Zagazului Str. Bl.1G,apt.18, sector 1,Bucharest, Romania 7/2, Montazhnaya Street, 107497 Moscow, Russia
SLOVENIA Bofex Smartinska 152, HALA V/3, 61000 Ljubljana, Slovenia SOUTH AFRICA Coherent Imports (PTY) Ltd. P.O. Box 1614, Alberton, 1450, South Africa SPAIN Marantz Spain Matricaz Villergas 2, Apartado 2065, Madrid 28027, Spain SPAIN Marantz Spain Mezzanine Floor, The Landmark 385, Galle Road, Colombo - 3, Sri Lanka SWEDEN Audio Nord Almedalsvagen 4, Gotenborg 402-23, Sweden SWITZERLAND Sound Company AG Postfach, 8010 Zürich, Switzerland SVITZERLAND Sound Company AG Postfach, 8010 Zürich, Switzerland SVITIA Hamzeh & Partners Hafez Ibrahim Str. No 117, Damascus Shalan, Syria TAHITI Covecolor Av. Prince Hinoi, Cours de l'union sacré, P.O. Box 2334, Papeete, Tahiti TAWAN Pai-Yuing Co. Ltd. 6th No 148 Sung Koad, Taipei 10429, Taiwan R.O.C. THALLAND MRZ Standard Co. Ltd. 746-750 Mahachai Road, Wangburapa, Bangkok 10200, Thailand TURESIA Societe EDEVIG 40, Avenue du Golfe Arabe, El Menzah, 1004, Tunesia TURKEY Türk Philips Ticaret A.S. Yukari Dudullu Organize sanayi Bolgesi, 2.Cadde no.28, 81260 Umraniye-Istanbul, Turkey J.K. Marantz Hifi UK Ltd. Kingsbridge House, Pa	REUNION ROMANIA RUSSIA SAUDI ARABIA	Almana & Partners W.W.L. Vision + Nova Music Entertainment Absolute Audio Adawlia Univ. Electr. Apl	P.O. Box 49, Doha, Qatar 180 Rue du Marechal Leclerc, 97400 Saint Denis, Ile de la Reunion 5, Zagazului Str. Bl.1G.apt.18, sector 1,Bucharest, Romania 7/2, Montazhnaya Street, 107497 Moscow, Russia P.O. Box 2154, Alkhobar 31952, Saudi Arabia
SOUTH AFRICA Coherent Imports (PTY) Ltd. P.O. Box 1614, Alberton, 1450, South Africa SPAIN Marantz Spain Martinez Villergas 2, Apartado 2065, Madrid 28027, Spain SRI LANKA The listening Room Mezzanine Floor, The Landmark 385, Galle Road, Colombo - 3, Sri Lanka SWEDEN Audio Nord Almedalsvagen 4, Gotenborg 402-23, Sweden SWITZERLAND Sound Company AG Postfach, 8010 Zürich, Switzerland SYRIA Hamzeh & Partners Hafez Ibrahim Str. No 117, Damascus Shalan, Syria TAHITI Covecolor Av. Prince Hinoi, Cours de l'union sacré, P.O. Box 2334, Papeete, Tahiti TAWAN Pai-Yuing Co. Ltd. 6th No 148 Sung Kiang Road, Taipei 10429, Taiwan R.O.C. FUALEND MRZ Standard Co. Ltd. 746-750 Mahachai Road, Wangburapa, Bangkok 10200, Thailand TURESIA Societe EDEVIG 40, Avenue du Golfe Arabe, El Menzah, 1004, Tunesia TURKEY Türk Philips Ticaret A.S. Yukari Dudullu Organize sanayi Bolgesi, 2.Cadde no.28, 81260 Umraniye-Istanbul, Turkey J.K. Marantz America Inc. 1100 Maplewood Drive Itasca, IL 60143, U.S.A. VIGOSLAVIA ITM Company Omladinskih Brigada 86, 11070 Belgrade, Yugoslavia EXPORT Marantz Domestic Sales	REUNION ROMANIA RUSSIA SAUDI ARABIA SINGAPORE	Almana & Partners W.W.L. Vision + Nova Music Entertainment Absolute Audio Adawlia Univ. Electr. Apl Wo Kee Hong Distribution PTE Ltd.	P.O. Box 49, Doha, Qatar 180 Rue du Marechal Leclerc, 97400 Saint Denis, Ile de la Reunion 5, Zagazului Str. Bl.1G,apt.18, sector 1,Bucharest, Romania 7/2, Montazhnaya Street, 107497 Moscow, Russia P.O. Box 2154, Alkhobar 31952, Saudi Arabia 130 Joo Seng Road, #03-02 Olivine Building, Singapore 368357
SPAIN Marantz Spain Martinez Villergas 2, Apartado 2065, Madrid 28027, Spain SRI LANKA The listening Room Mezzanine Floor, The Landmark 385, Galle Road, Colombo - 3, Sri Lanka SWEDEN Audio Nord Almedalsvagen 4, Gotenborg 402-23, Sweden SWITZERLAND Sound Company AG Postfach, 8010 Zürich, Switzerland SYRIA Hamzeh & Partners Hafez Ibrahim Str. No 117, Damascus Shalan, Syria TAHITI Covecolor Av. Prince Hinoi, Cours de l'union sacré, P.O. Box 2334, Papeete, Tahiti TAIWAN Pai-Yuing Co. Ltd. 6th No 148 Sung Kiang Road, Taipei 10429, Taiwan R.O.C. THAILAND MRZ Standard Co. Ltd. 746-750 Mahachai Road, Wangburapa, Bangkok 10200, Thailand TUNESIA Societe EDEVIG 40, Avenue du Golfe Arabe, El Menzah, 1004, Tunesia FURKEY Türk Philips Ticaret A.S. Yukari Dudullu Organize sanayi Bolgesi, 2.Cadde no.28, 81260 Umraniye-Istanbul, Turkey J.K. Marantz Hifi UK Ltd. Kingsbridge House, Padbury Oaks, 575-583 Bath Road, Longford, Middlesex UB7 0EH, U.K. J.S.A. Marantz America Inc. 1100 Maplewood Drive Itasca, IL 60143, U.S.A. YUGOSLAVIA ITM Company Omladinskih Brigada 86, 11070 Belgrade, Yugoslavia EXPORT <t< th=""><th>REUNION ROMANIA RUSSIA SAUDI ARABIA SINGAPORE SLOVAKIA</th><th>Almana & Partners W.W.L. Vision + Nova Music Entertainment Absolute Audio Adawlia Univ. Electr. Apl Wo Kee Hong Distribution PTE Ltd. Bis Audio s.r.o.</th><th>P.O. Box 49, Doha, Qatar 180 Rue du Marechal Leclerc, 97400 Saint Denis, Ile de la Reunion 5, Zagazului Str. Bl.1G,apt.18, sector 1,Bucharest, Romania 7/2, Montazhnaya Street, 107497 Moscow, Russia P.O. Box 2154, Alkhobar 31952, Saudi Arabia 130 Joo Seng Road, #03-02 Olivine Building, Singapore 368357 Nam. SNP 10, 96001 Zvolem, Slovakia</th></t<>	REUNION ROMANIA RUSSIA SAUDI ARABIA SINGAPORE SLOVAKIA	Almana & Partners W.W.L. Vision + Nova Music Entertainment Absolute Audio Adawlia Univ. Electr. Apl Wo Kee Hong Distribution PTE Ltd. Bis Audio s.r.o.	P.O. Box 49, Doha, Qatar 180 Rue du Marechal Leclerc, 97400 Saint Denis, Ile de la Reunion 5, Zagazului Str. Bl.1G,apt.18, sector 1,Bucharest, Romania 7/2, Montazhnaya Street, 107497 Moscow, Russia P.O. Box 2154, Alkhobar 31952, Saudi Arabia 130 Joo Seng Road, #03-02 Olivine Building, Singapore 368357 Nam. SNP 10, 96001 Zvolem, Slovakia
SRI LANKA The listening Room Mezzanine Floor, The Landmark 385, Galle Road, Colombo - 3, Sri Lanka SWEDEN Audio Nord Almedalsvagen 4, Gotenborg 402-23, Sweden SWITZERLAND Sound Company AG Postfach, 8010 Zürich, Switzerland SYRIA Hamzeh & Partners Hafez Ibrahim Str. No 117, Damascus Shalan, Syria TAHITI Covecolor Av. Prince Hinoi, Cours de l'union sacré, P.O. Box 2334, Papeete, Tahiti TAIWAN Pai-Yuing Co. Ltd. 6th No 148 Sung Kiang Road, Taipei 10429, Taiwan R.O.C. FHAILAND MRZ Standard Co. Ltd. 746-750 Mahachai Road, Wangburapa, Bangkok 10200, Thailand TURESIA Societe EDEVIG 40, Avenue du Golfe Arabe, El Menzah, 1004, Tunesia TURKEY Türk Philips Ticaret A.S. Yukari Dudullu Organize sanayi Bolgesi, 2.Cadde no.28, 81260 Umraniye-Istanbul, Turkey J.K. Marantz Hifi UK Ltd. Kingsbridge House, Padbury Oaks, 575-683 Bath Road, Longford, Middlesex UB7 0EH, U.K. J.S.A. Marantz America Inc. 1100 Maplewood Drive Itasca, IL 60143, U.S.A. YUGOSLAVIA ITM Company Omladinskih Brigada 86, 11070 Belgrade, Yugoslavia EXPORT Marantz Domestic Sales A division of Marantz Europe BV,Building SFF2, P.O. Box 80002, 5600 JB Eindhoven, The Netherlands	REUNION ROMANIA RUSSIA SAUDI ARABIA SINGAPORE SLOVAKIA SLOVENIA	Almana & Partners W.W.L. Vision + Nova Music Entertainment Absolute Audio Adawlia Univ. Electr. Apl Wo Kee Hong Distribution PTE Ltd. Bis Audio s.r.o. Bofex	P.O. Box 49, Doha, Qatar 180 Rue du Marechal Leclerc, 97400 Saint Denis, Ile de la Reunion 5, Zagazului Str. Bl.1G,apt.18, sector 1,Bucharest, Romania 7/2, Montazhnaya Street, 107497 Moscow, Russia P.O. Box 2154, Alkhobar 31952, Saudi Arabia 130 Joo Seng Road, #03-02 Olivine Building, Singapore 368357 Nam. SNP 10, 96001 Zvolem, Slovakia Smartinska 152, HALA V/3, 61000 Ljubljana, Slovenia
SWEDEN Audio Nord Almedalsvagen 4, Gotenborg 402-23, Sweden SWITZERLAND Sound Company AG Postfach, 8010 Zürich, Switzerland SYRIA Hamzeh & Partners Hafez Ibrahim Str. No 117, Damascus Shalan, Syria FAHITI Covecolor Av. Prince Hinoi, Cours de l'union sacré, P.O. Box 2334, Papeete, Tahiti TAIWAN Pai-Yuing Co. Ltd. 6th No 148 Sung Kiang Road, Taipei 10429, Taiwan R.O.C. THAILAND MRZ Standard Co. Ltd. 746-750 Mahachai Road, Wangburapa, Bangkok 10200, Thailand TUNESIA Societe EDEVIG 40, Avenue du Golfe Arabe, El Menzah, 1004, Tunesia TURKEY Türk Philips Ticaret A.S. Yukari Dudullu Organize sanayi Bolgesi, 2.Cadde no.28, 81260 Umraniye-Istanbul, Turkey J.K. Marantz Hifi UK Ltd. Kingsbridge House, Padbury Oaks, 575-583 Bath Road, Longford, Middlesex UB7 0EH, U.K. J.S.A. Marantz America Inc. 1100 Maplewood Drive Itasca, IL 60143, U.S.A. YUGOSLAVIA ITM Company Omladinskih Brigada 86, 11070 Belgrade, Yugoslavia EXPORT Marantz Domestic Sales A division of Marantz Europe BV,Building SFF2, P.O. Box 80002, 5600 JB Eindhoven, The Netherlands	REUNION ROMANIA RUSSIA SAUDI ARABIA SINGAPORE SLOVAKIA SLOVENIA SOUTH AFRICA	Almana & Partners W.W.L. Vision + Nova Music Entertainment Absolute Audio Adawlia Univ. Electr. Apl Wo Kee Hong Distribution PTE Ltd. Bis Audio s.r.o. Bofex Coherent Imports (PTY) Ltd.	P.O. Box 49, Doha, Qatar 180 Rue du Marechal Leclerc, 97400 Saint Denis, lle de la Reunion 5, Zagazului Str. Bl.1G,apt.18, sector 1,Bucharest, Romania 7/2, Montazhnaya Street, 107497 Moscow, Russia P.O. Box 2154, Alkhobar 31952, Saudi Arabia 130 Joo Seng Road, #03-02 Olivine Building, Singapore 368357 Nam. SNP 10, 96001 Zvolem, Slovakia Smartinska 152, HALA V/3, 61000 Ljubljana, Slovenia P.O. Box 1614, Alberton, 1450, South Africa
SWITZERLAND Sound Company AG Postfach, 8010 Zürich, Switzerland SYRIA Hamzeh & Partners Hafez Ibrahim Str. No 117, Damascus Shalan, Syria TAHITI Covecolor Av. Prince Hinoi, Cours de l'union sacré, P.O. Box 2334, Papeete, Tahiti TAIWAN Pai-Yuing Co. Ltd. 6th No 148 Sung Kiang Road, Taipei 10429, Taiwan R.O.C. THAILAND MRZ Standard Co. Ltd. 746-750 Mahachai Road, Wangburapa, Bangkok 10200, Thailand TUNESIA Societe EDEVIG 40, Avenue du Golfe Arabe, El Menzah, 1004, Tunesia TURKEY Türk Philips Ticaret A.S. Yukari Dudullu Organize sanayi Bolgesi, 2.Cadde no.28, 81260 Umraniye-Istanbul, Turkey J.K. Marantz Hifi UK Ltd. Kingsbridge House, Padbury Oaks, 575-583 Bath Road, Longford, Middlesex UB7 0EH, U.K. J.S.A. Marantz America Inc. 1100 Maplewood Drive Itasca, IL 60143, U.S.A. YUGOSLAVIA ITM Company Omladinskih Brigada 86, 11070 Belgrade, Yugoslavia EXPORT Marantz Domestic Sales A division of Marantz Europe BV,Building SFF2, P.O. Box 80002, 5600 JB Eindhoven, The Netherlands	REUNION ROMANIA RUSSIA SAUDI ARABIA SINGAPORE SLOVAKIA SLOVENIA SOUTH AFRICA SPAIN	Almana & Partners W.W.L. Vision + Nova Music Entertainment Absolute Audio Adawlia Univ. Electr. Apl Wo Kee Hong Distribution PTE Ltd. Bis Audio s.r.o. Bofex Coherent Imports (PTY) Ltd. Marantz Spain	P.O. Box 49, Doha, Qatar 180 Rue du Marechal Leclerc, 97400 Saint Denis, Ile de la Reunion 5, Zagazului Str. Bl.1G,apt.18, sector 1,Bucharest, Romania 7/2, Montazhnaya Street, 107497 Moscow, Russia PO. Box 2154, Alkhobar 31952, Saudi Arabia 130 Joo Seng Road, #03-02 Olivine Building, Singapore 368357 Nam. SNP 10, 96001 Zvolem, Slovakia Smartinska 152, HALA V/3, 61000 Ljubljana, Slovenia P.O. Box 1614, Alberton, 1450, South Africa Martinez Villergas 2, Apartado 2065, Madrid 28027, Spain
SYRIA Hamzeh & Partners Hafez Ibrahim Str. No 117, Damascus Shalan, Syria TAHITI Covecolor Av. Prince Hinoi, Cours de l'union sacré, P.O. Box 2334, Papeete, Tahiti TAIWAN Pai-Yuing Co. Ltd. 6th No 148 Sung Kiang Road, Taipei 10429, Taiwan R.O.C. THAILAND MRZ Standard Co. Ltd. 746-750 Mahachai Road, Wangburapa, Bangkok 10200, Thailand TUNESIA Societe EDEVIG 40, Avenue du Golfe Arabe, El Menzah, 1004, Tunesia TURKEY Türk Philips Ticaret A.S. Yukari Dudullu Organize sanayi Bolgesi, 2.Cadde no.28, 81260 Umraniye-Istanbul, Turkey J.K. Marantz Hifi UK Ltd. Kingsbridge House, Padbury Oaks, 575-583 Bath Road, Longford, Middlesex UB7 0EH, U.K. J.S.A. Marantz America Inc. 1100 Maplewood Drive Itasca, IL 60143, U.S.A. YUGOSLAVIA ITM Company Omladinskih Brigada 86, 11070 Belgrade, Yugoslavia EXPORT Marantz Domestic Sales A division of Marantz Europe BV,Building SFF2, P.O. Box 80002, 5600 JB Eindhoven, The Netherlands	REUNION ROMANIA RUSSIA SAUDI ARABIA SINGAPORE SLOVAKIA SLOVENIA SOUTH AFRICA SPAIN SRI LANKA	Almana & Partners W.W.L. Vision + Nova Music Entertainment Absolute Audio Adawlia Univ. Electr. Apl Wo Kee Hong Distribution PTE Ltd. Bis Audio s.r.o. Bofex Coherent Imports (PTY) Ltd. Marantz Spain The listening Room	P.O. Box 49, Doha, Qatar 180 Rue du Marechal Leclerc, 97400 Saint Denis, Ile de la Reunion 5, Zagazului Str. Bl.1G,apt.18, sector 1,Bucharest, Romania 7/2, Montazhnaya Street, 107497 Moscow, Russia PO. Box 2154, Alkhobar 31952, Saudi Arabia 130 Joo Seng Road, #03-02 Olivine Building, Singapore 368357 Nam. SNP 10, 96001 Zvolem, Slovakia Smartinska 152, HALA V/3, 61000 Ljubijana, Slovenia P.O. Box 1614, Alberton, 1450, South Africa Martinez Villergas 2, Apartado 2065, Madrid 28027, Spain Mezzanine Floor, The Landmark 385, Galle Road, Colombo - 3, Sri Lanka
TAHITI Covecolor Av. Prince Hinoi, Cours de l'union sacré, P.O. Box 2334, Papeete, Tahiti TAIWAN Pai-Yuing Co. Ltd. 6th No 148 Sung Kiang Road, Taipei 10429, Taiwan R.O.C. THAILAND MRZ Standard Co. Ltd. 746-750 Mahachai Road, Wangburapa, Bangkok 10200, Thailand TUNESIA Societe EDEVIG 40, Avenue du Golfe Arabe, El Menzah, 1004, Tunesia TURKEY Türk Philips Ticaret A.S. Yukari Dudullu Organize sanayi Bolgesi, 2.Cadde no.28, 81260 Umraniye-Istanbul, Turkey J.K. Marantz Hifi UK Ltd. Kingsbridge House, Padbury Oaks, 575-583 Bath Road, Longford, Middlesex UB7 0EH, U.K. J.S.A. Marantz America Inc. 1100 Maplewood Drive Itasca, IL 60143, U.S.A. YUGOSLAVIA ITM Company Omladinskih Brigada 86, 11070 Belgrade, Yugoslavia EXPORT Marantz Domestic Sales A division of Marantz Europe BV,Building SFF2, P.O. Box 80002, 5600 JB Eindhoven, The Netherlands	REUNION ROMANIA RUSSIA SAUDI ARABIA SINGAPORE SLOVAKIA SLOVENIA SOUTH AFRICA SPAIN SRI LANKA SWEDEN	Almana & Partners W.W.L. Vision + Nova Music Entertainment Absolute Audio Adawlia Univ. Electr. Apl Wo Kee Hong Distribution PTE Ltd. Bis Audio s.r.o. Bofex Coherent Imports (PTY) Ltd. Marantz Spain The listening Room Audio Nord	P.O. Box 49, Doha, Qatar 180 Rue du Marechal Leclerc, 97400 Saint Denis, Ile de la Reunion 5, Zagazului Str. Bl.1G.apt.18, sector 1,Bucharest, Romania 7/2, Montazhnaya Street, 107497 Moscow, Russia P.O. Box 2154, Alkhobar 31952, Saudi Arabia 130 Joo Seng Road, #03-02 Olivine Building, Singapore 368357 Nam. SNP 10, 96001 Zvolem, Slovakia Smartinska 152, HALA V/3, 61000 Ljubljana, Slovenia P.O. Box 1614, Alberton, 1450, South Africa Martinez Villergas 2, Apartado 2065, Madrid 28027, Spain Mezzanine Floor, The Landmark 385, Galle Road, Colombo - 3, Sri Lanka Almedalsvagen 4, Gotenborg 402-23, Sweden
Fai-Yuing Co. Ltd. 6th No 148 Sung Kiang Road, Taipei 10429, Taiwan R.O.C. THAILAND MRZ Standard Co. Ltd. 746-750 Mahachai Road, Wangburapa, Bangkok 10200, Thailand TURESIA Societe EDEVIG 40, Avenue du Golfe Arabe, El Menzah, 1004, Tunesia TURKEY Türk Philips Ticaret A.S. Yukari Dudullu Organize sanayi Bolgesi, 2.Cadde no.28, 81260 Umraniye-Istanbul, Turkey J.K. Marantz Hifi UK Ltd. Kingsbridge House, Padbury Oaks, 575-583 Bath Road, Longford, Middlesex UB7 0EH, U.K. J.S.A. Marantz America Inc. 1100 Maplewood Drive Itasca, IL 60143, U.S.A. YUGOSLAVIA ITM Company Omladinskih Brigada 86, 11070 Belgrade, Yugoslavia EXPORT Marantz Domestic Sales A division of Marantz Europe BV,Building SFF2, P.O. Box 80002, 5600 JB Eindhoven, The Netherlands	REUNION ROMANIA RUSSIA SAUDI ARABIA SINGAPORE SLOVAKIA SLOVENIA SOUTH AFRICA SPAIN SRI LANKA SWEDEN SWITZERLAND	Almana & Partners W.W.L. Vision + Nova Music Entertainment Absolute Audio Adawlia Univ. Electr. Apl Wo Kee Hong Distribution PTE Ltd. Bis Audio s.r.o. Bofex Coherent Imports (PTY) Ltd. Marantz Spain The listening Room Audio Nord Sound Company AG	P.O. Box 49, Doha, Qatar 180 Rue du Marechal Leclerc, 97400 Saint Denis, Ile de la Reunion 5, Zagazului Str. Bl.1G,apt.18, sector 1,Bucharest, Romania 7/2, Montazhnaya Street, 107497 Moscow, Russia P.O. Box 2154, Alkhobar 31952, Saudi Arabia 130 Joo Seng Road, #03-02 Olivine Building, Singapore 368357 Nam. SNP 10, 96001 Zvolem, Slovakia Smartinska 152, HALA V/3, 61000 Ljubljana, Slovenia P.O. Box 1614, Alberton, 1450, South Africa Martinez Villergas 2, Apartado 2065, Madrid 28027, Spain Mezzanine Floor, The Landmark 385, Galle Road, Colombo - 3, Sri Lanka Almedalsvagen 4, Gotenborg 402-23, Sweden Postfach, 8010 Zürich, Switzerland
THAILAND MRZ Standard Co. Ltd. 746-750 Mahachai Road, Wangburapa, Bangkok 10200, Thailand TUNESIA Societe EDEVIG 40, Avenue du Golfe Arabe, El Menzah, 1004, Tunesia TURESIA Societe EDEVIG 40, Avenue du Golfe Arabe, El Menzah, 1004, Tunesia TURKEY Türk Philips Ticaret A.S. Yukari Dudullu Organize sanayi Bolgesi, 2.Cadde no.28, 81260 Umraniye-Istanbul, Turkey J.K. Marantz Hifi UK Ltd. Kingsbridge House, Padbury Oaks, 575-583 Bath Road, Longford, Middlesex UB7 0EH, U.K. J.S.A. Marantz America Inc. 1100 Maplewood Drive Itasca, IL 60143, U.S.A. YUGOSLAVIA ITM Company Omladinskih Brigada 86, 11070 Belgrade, Yugoslavia EXPORT Marantz Domestic Sales A division of Marantz Europe BV,Building SFF2, P.O. Box 80002, 5600 JB Eindhoven, The Netherlands	REUNION ROMANIA RUSSIA SAUDI ARABIA SINGAPORE SLOVAKIA SLOVENIA SOUTH AFRICA SPAIN SRI LANKA SWEDEN SWITZERLAND SYRIA	Almana & Partners W.W.L. Vision + Nova Music Entertainment Absolute Audio Adawlia Univ. Electr. Apl Wo Kee Hong Distribution PTE Ltd. Bis Audio s.r.o. Bofex Coherent Imports (PTY) Ltd. Marantz Spain The listening Room Audio Nord Sound Company AG Hamzeh & Partners	P.O. Box 49, Doha, Qatar 180 Rue du Marechal Leclerc, 97400 Saint Denis, Ile de la Reunion 5, Zagazului Str. Bl.16, apt.18, sector 1,Bucharest, Romania 7/2, Montazhnaya Street, 107497 Moscow, Russia PO. Box 2154, Alkhobar 31952, Saudi Arabia 130 Joo Seng Road, #03-02 Olivine Building, Singapore 368357 Nam. SNP 10, 96001 Zvolem, Slovakia Smartinska 152, HALA V/3, 61000 Ljubljana, Slovenia P.O. Box 1614, Alberton, 1450, South Africa Martinez Villergas 2, Apartado 2065, Madrid 28027, Spain Mezzanine Floor, The Landmark 385, Galle Road, Colombo - 3, Sri Lanka Almedalsvagen 4, Gotenborg 402-23, Sweden Postfach, 8010 Zürich, Switzerland Hafez Ibrahim Str. No 117, Damascus Shalan, Syria
FUNESIA Societe EDEVIG 40, Avenue du Golfe Arabe, El Menzah, 1004, Tunesia FURKEY Türk Philips Ticaret A.S. Yukari Dudullu Organize sanayi Bolgesi, 2.Cadde no.28, 81260 Umraniye-Istanbul, Turkey J.K. Marantz Hifi UK Ltd. Kingsbridge House, Padbury Oaks, 575-583 Bath Road, Longford, Middlesex UB7 0EH, U.K. J.S.A. Marantz America Inc. 1100 Maplewood Drive Itasca, IL 60143, U.S.A. VUGOSLAVIA ITM Company Omladinskih Brigada 86, 11070 Belgrade, Yugoslavia EXPORT Marantz Domestic Sales A division of Marantz Europe BV,Building SFF2, P.O. Box 80002, 5600 JB Eindhoven, The Netherlands	REUNION ROMANIA RUSSIA SAUDI ARABIA SINGAPORE SLOVAKIA SLOVENIA SOUTH AFRICA SPAIN SRI LANKA SWEDEN SWITZERLAND SYRIA TAHITI	Almana & Partners W.W.L. Vision + Nova Music Entertainment Absolute Audio Adawlia Univ. Electr. Apl Wo Kee Hong Distribution PTE Ltd. Bis Audio s.r.o. Bofex Coherent Imports (PTY) Ltd. Marantz Spain The listening Room Audio Nord Sound Company AG Hamzeh & Partners Covecolor	P.O. Box 49, Doha, Qatar 180 Rue du Marechal Leclerc, 97400 Saint Denis, Ile de la Reunion 5, Zagazului Str. Bl.1G,apt.18, sector 1,Bucharest, Romania 7/2, Montazhnaya Street, 107497 Moscow, Russia P.O. Box 2154, Alkhobar 31952, Saudi Arabia 130 Joo Seng Road, #03-02 Olivine Building, Singapore 368357 Nam. SNP 10, 96001 Zvolem, Slovakia Smartinska 152, HALA V/3, 61000 Ljubljana, Slovenia P.O. Box 1614, Alberton, 1450, South Africa Martinez Villergas 2, Apartado 2065, Madrid 28027, Spain Mezzanine Floor, The Landmark 385, Galle Road, Colombo - 3, Sri Lanka Almedalsvagen 4, Gotenborg 402-23, Sweden Postfach, 8010 Zürich, Switzerland Hafez Ibrahim Str. No 117, Damascus Shalan, Syria Av. Prince Hinoi, Cours de l'union sacré, P.O. Box 2334, Papeete, Tahiti
FURKEY Türk Philips Ticaret A.S. Yukari Dudullu Organize sanayi Bolgesi, 2.Cadde no.28, 81260 Umraniye-Istanbul, Turkey J.K. Marantz Hifi UK Ltd. Kingsbridge House, Padbury Oaks, 575-583 Bath Road, Longford, Middlesex UB7 0EH, U.K. J.S.A. Marantz America Inc. 1100 Maplewood Drive Itasca, IL 60143, U.S.A. YUGOSLAVIA ITM Company Omladinskih Brigada 86, 1070 Belgrade, Yugoslavia EXPORT Marantz Domestic Sales A division of Marantz Europe BV,Building SFF2, P.O. Box 80002, 5600 JB Eindhoven, The Netherlands	REUNION ROMANIA RUSSIA SAUDI ARABIA SINGAPORE SLOVAKIA SLOVENIA SOUTH AFRICA SPAIN SRI LANKA SWEDEN SWITZERLAND SYRIA	Almana & Partners W.W.L. Vision + Nova Music Entertainment Absolute Audio Adawlia Univ. Electr. Apl Wo Kee Hong Distribution PTE Ltd. Bis Audio s.r.o. Bofex Coherent Imports (PTY) Ltd. Marantz Spain The listening Room Audio Nord Sound Company AG Hamzeh & Partners Covecolor Pai-Yuing Co. Ltd.	P.O. Box 49, Doha, Qatar 180 Rue du Marechal Leclerc, 97400 Saint Denis, Ile de la Reunion 5, Zagazului Str. Bl.1G,apt.18, sector 1,Bucharest, Romania 7/2, Montazhnaya Street, 107497 Moscow, Russia P.O. Box 2154, Alkhobar 31952, Saudi Arabia 130 Joo Seng Road, #03-02 Olivine Building, Singapore 368357 Nam. SNP 10, 96001 Zvolem, Slovakia Smartinska 152, HALA V/3, 61000 Ljubljana, Slovenia P.O. Box 1614, Alberton, 1450, South Africa Martinez Villergas 2, Apartado 2065, Madrid 28027, Spain Mezzanine Floor, The Landmark 385, Galle Road, Colombo - 3, Sri Lanka Almedalsvagen 4, Gotenborg 402-23, Sweden Postfach, 8010 Zürich, Switzerland Hafez Ibrahim Str. No 117, Damascus Shalan, Syria Av. Prince Hinoi, Cours de l'union sacré, P.O. Box 2334, Papeete, Tahiti 6th No 148 Sung Kiang Road, Taipei 10429, Taiwan R.O.C.
J.K. Marantz Hifi UK Ltd. Kingsbridge House, Padbury Oaks, 575-583 Bath Road, Longford, Middlesex UB7 0EH, U.K. J.S.A. Marantz America Inc. 1100 Maplewood Drive Itasca, IL 60143, U.S.A. YUGOSLAVIA ITM Company Omladinskih Brigada 86, 11070 Belgrade, Yugoslavia EXPORT Marantz Domestic Sales A division of Marantz Europe BV,Building SFF2, P.O. Box 80002, 5600 JB Eindhoven, The Netherlands	REUNION ROMANIA RUSSIA SAUDI ARABIA SINGAPORE SLOVAKIA SLOVENIA SOUTH AFRICA SPAIN SRI LANKA SWEDEN SWITZERLAND SYRIA TAHITI TAHITI TAIWAN	Almana & Partners W.W.L. Vision + Nova Music Entertainment Absolute Audio Adawlia Univ. Electr. Apl Wo Kee Hong Distribution PTE Ltd. Bis Audio s.r.o. Bofex Coherent Imports (PTY) Ltd. Marantz Spain The listening Room Audio Nord Sound Company AG Hamzeh & Partners Covecolor Pai-Yuing Co. Ltd. MRZ Standard Co. Ltd.	P.O. Box 49, Doha, Qatar 180 Rue du Marechal Leclerc, 97400 Saint Denis, Ile de la Reunion 5, Zagazului Str. Bl.1G,apt.18, sector 1,Bucharest, Romania 7/2, Montazhnaya Street, 107497 Moscow, Russia P.O. Box 2154, Alkhobar 31952, Saudi Arabia 130 Joo Seng Road, #03-02 Olivine Building, Singapore 368357 Nam. SNP 10, 96001 Zvolem, Slovakia Smartinska 152, HALA V/3, 61000 Ljubijana, Slovenia P.O. Box 1614, Alberton, 1450, South Africa Martinez Villergas 2, Apartado 2065, Madrid 28027, Spain Mezzanine Floor, The Landmark 385, Galle Road, Colombo - 3, Sri Lanka Almedalsvagen 4, Gotenborg 402-23, Sweden Postfach, 8010 Zürich, Switzerland Hafez Ibrahim Str. No 117, Damascus Shalan, Syria Av. Prince Hinoi, Cours de l'union sacré, P.O. Box 2334, Papeete, Tahiti 6th No 148 Sung Kiang Road, Taipei 10429, Taiwan R.O.C. 746-750 Mahachai Road, Wangburapa, Bangkok 10200, Thailand
J.S.A. Marantz America Inc. 1100 Maplewood Drive Itasca, IL 60143, U.S.A. YUGOSLAVIA ITM Company Omladinskih Brigada 86, 11070 Belgrade, Yugoslavia EXPORT Marantz Domestic Sales A division of Marantz Europe BV,Building SFF2, P.O. Box 80002, 5600 JB Eindhoven, The Netherlands	REUNION ROMANIA RUSSIA SAUDI ARABIA SINGAPORE SLOVAKIA SLOVENIA SUOVENIA SOUTH AFRICA SPAIN SRI LANKA SWEDEN SWITZERLAND SYRIA TAHITI TAIWAN THAILAND	Almana & Partners W.W.L. Vision + Nova Music Entertainment Absolute Audio Adawlia Univ. Electr. Apl Wo Kee Hong Distribution PTE Ltd. Bis Audio s.r.o. Bofex Coherent Imports (PTY) Ltd. Marantz Spain The listening Room Audio Nord Sound Company AG Hamzeh & Partners Covecolor Pai-Yuing Co. Ltd. MRZ Standard Co. Ltd. Societe EDEVIG	 P.O. Box 49, Doha, Qatar 180 Rue du Marechal Leclerc, 97400 Saint Denis, Ile de la Reunion 5, Zagazului Str. Bl.1G,apt.18, sector 1,Bucharest, Romania 7/2, Montazhnaya Street, 107497 Moscow, Russia P.O. Box 2154, Alkhobar 31952, Saudi Arabia 130 Joo Seng Road, #03-02 Olivine Building, Singapore 368357 Nam. SNP 10, 96001 Zvolem, Slovakia Smartinska 152, HALA V/3, 61000 Ljubljana, Slovenia P.O. Box 1614, Alberton, 1450, South Africa Martinez Villergas 2, Apartado 2065, Madrid 28027, Spain Mezzanine Floor, The Landmark 385, Galle Road, Colombo - 3, Sri Lanka Almedalsvagen 4, Gotenborg 402-23, Sweden Postfach, 8010 Zürich, Switzerland Hafez Ibrahim Str. No 117, Damascus Shalan, Syria Av. Prince Hinoi, Cours de l'union sacré, P.O. Box 2334, Papeete, Tahiti 6th No 148 Sung Kiang Road, Taipei 10429, Taiwan R.O.C. 746-750 Mahachai Road, Wangburapa, Bangkok 10200, Thailand 40, Avenue du Golfe Arabe, El Menzah, 1004, Tunesia
YUGOSLAVIA ITM Company Omladinskih Brigada 86, 11070 Belgrade, Yugoslavia EXPORT Marantz Domestic Sales A division of Marantz Europe BV,Building SFF2, P.O. Box 80002, 5600 JB Eindhoven, The Netherlands	REUNION ROMANIA RUSSIA SAUDI ARABIA SINGAPORE SLOVAKIA SLOVENIA SOUTH AFRICA SPAIN SRI LANKA SWEDEN SWITZERLAND SYRIA TAHITI TAIWAN THAILAND TUNESIA	Almana & Partners W.W.L. Vision + Nova Music Entertainment Absolute Audio Adawlia Univ. Electr. Apl Wo Kee Hong Distribution PTE Ltd. Bis Audio s.r.o. Bofex Coherent Imports (PTY) Ltd. Marantz Spain The listening Room Audio Nord Sound Company AG Hamzeh & Partners Covecolor Pai-Yuing Co. Ltd. MRZ Standard Co. Ltd. Societe EDEVIG Türk Philips Ticaret A.S.	 P.O. Box 49, Doha, Qatar 180 Rue du Marechal Leclerc, 97400 Saint Denis, Ile de la Reunion 5, Zagazului Str. Bl.1G,apt.18, sector 1,Bucharest, Romania 7/2, Montazhnaya Street, 107497 Moscow, Russia P.O. Box 2154, Alkhobar 31952, Saudi Arabia 130 Joo Seng Road, #03-02 Olivine Building, Singapore 368357 Nam. SNP 10, 96001 Zvolem, Slovakia Smartinska 152, HALA V/3, 61000 Ljubljana, Slovenia P.O. Box 1614, Alberton, 1450, South Africa Martinez Villergas 2, Apartado 2065, Madrid 28027, Spain Mezzanine Floor, The Landmark 385, Galle Road, Colombo - 3, Sri Lanka Almedalsvagen 4, Gotenborg 402-23, Sweden Postfach, 8010 Zürich, Switzerland Hafez Ibrahim Str. No 117, Damascus Shalan, Syria Av. Prince Hinoi, Cours de l'union sacré, P.O. Box 2334, Papeete, Tahiti 6th No 148 Sung Kiang Road, Taipei 10429, Taiwan R.O.C. 746-750 Mahachai Road, Wangburapa, Bangkok 10200, Thailand 40, Avenue du Golfe Arabe, El Menzah, 1004, Tunesia
	REUNION ROMANIA RUSSIA SAUDI ARABIA SINGAPORE SLOVENIA SLOVENIA SOUTH AFRICA SPAIN SRI LANKA SWEDEN SWITZERLAND SYRIA TAHITI TAIWAN THAILAND TUNESIA TURKEY	Almana & Partners W.W.L. Vision + Nova Music Entertainment Absolute Audio Adawlia Univ. Electr. Apl Wo Kee Hong Distribution PTE Ltd. Bis Audio s.r.o. Bofex Coherent Imports (PTY) Ltd. Marantz Spain The listening Room Audio Nord Sound Company AG Hamzeh & Partners Covecolor Pai-Yuing Co. Ltd. MRZ Standard Co. Ltd. Societe EDEVIG Türk Philips Ticaret A.S. Marantz Hifi UK Ltd.	 P.O. Box 49, Doha, Qatar 180 Rue du Marechal Leclerc, 97400 Saint Denis, Ile de la Reunion 5, Zagazului Str. Bl.1G,apt.18, sector 1,Bucharest, Romania 7/2, Montazhnaya Street, 107497 Moscow, Russia P.O. Box 2154, Alkhobar 31952, Saudi Arabia 130 Joo Seng Road, #03-02 Olivine Building, Singapore 368357 Nam. SNP 10, 96001 Zvolem, Slovakia Smartinska 152, HALA V/3, 61000 Ljubljana, Slovenia P.O. Box 1614, Alberton, 1450, South Africa Martinez Villergas 2, Apartado 2065, Madrid 28027, Spain Mezzanine Floor, The Landmark 385, Galle Road, Colombo - 3, Sri Lanka Almedalsvagen 4, Gotenborg 402-23, Sweden Postfach, 8010 Zürich, Switzerland Hafez Ibrahim Str. No 117, Damascus Shalan, Syria Av. Prince Hinoi, Cours de l'union sacré, P.O. Box 2334, Papeete, Tahiti 6th No 148 Sung Kiang Road, Taipei 10429, Taiwan R.O.C. 746-750 Mahachai Road, Wangburapa, Bangkok 10200, Thailand 40, Avenue du Golfe Arabe, El Menzah, 1004, Tunesia Yukari Dudullu Organize sanayi Bolgesi, 2.Cadde no.28, 81260 Umraniye-Istanbul, Turkey Kingsbridge House, Padbury Oaks, 575-583 Bath Road, Longford, Middlesex UB7 0EH, U.K.
www.marantz.com	REUNION ROMANIA RUSSIA SAUDI ARABIA SINGAPORE SLOVAKIA SLOVENIA SOUTH AFRICA SPAIN SRI LANKA SWEDEN SWITZERLAND SWITZERLAND SYRIA TAHITI TAIWAN THAILAND TUNESIA TURKEY U.K.	Almana & Partners W.W.L. Vision + Nova Music Entertainment Absolute Audio Adawlia Univ. Electr. Apl Wo Kee Hong Distribution PTE Ltd. Bis Audio s.r.o. Bofex Coherent Imports (PTY) Ltd. Marantz Spain The listening Room Audio Nord Sound Company AG Hamzeh & Partners Covecolor Pai-Yuing Co. Ltd. MRZ Standard Co. Ltd. Societe EDEVIG Türk Philips Ticaret A.S. Marantz Hifi UK Ltd. Marantz America Inc.	 P.O. Box 49, Doha, Qatar 180 Rue du Marechal Leclerc, 97400 Saint Denis, Ile de la Reunion 5, Zagazului Str. Bl.1G,apt.18, sector 1,Bucharest, Romania 7/2, Montazhnaya Street, 107497 Moscow, Russia P.O. Box 2154, Alkhobar 31952, Saudi Arabia 130 Joo Seng Road, #03-02 Olivine Building, Singapore 368357 Nam. SNP 10, 96001 Zvolem, Slovakia Smartinska 152, HALA V/3, 61000 Ljubljana, Slovenia P.O. Box 1614, Alberton, 1450, South Africa Martinez Villergas 2, Apartado 2065, Madrid 28027, Spain Mezzanine Floor, The Landmark 385, Galle Road, Colombo - 3, Sri Lanka Almedalsvagen 4, Gotenborg 402-23, Sweden Postfach, 8010 Zürich, Switzerland Hafez Ibrahim Str. No 117, Damascus Shalan, Syria Av. Prince Hinoi, Cours de l'union sacré, P.O. Box 2334, Papeete, Tahiti 6th No 148 Sung Kiang Road, Taipei 10429, Taiwan R.O.C. 746-750 Mahachai Road, Wangburapa, Bangkok 10200, Thailand 40, Avenue du Golfe Arabe, El Menzah, 1004, Tunesia Yukari Dudullu Organize sanayi Bolgesi, 2.Cadde no.28, 81260 Umraniye-Istanbul, Turkey Kingsbridge House, Padbury Oaks, 575-583 Bath Road, Longford, Middlesex UB7 0EH, U.K. 1100 Maplewood Drive Itasca, IL 60143, U.S.A.
	REUNION ROMANIA RUSSIA SAUDI ARABIA SINGAPORE SLOVAKIA SLOVENIA SOUTH AFRICA SPAIN SRI LANKA SWEDEN SWITZERLAND SYRIA TAHITI TAIWAN THAILAND TUNESIA TURESIA TURESIA U.K. U.S.A.	Almana & Partners W.W.L. Vision + Nova Music Entertainment Absolute Audio Adawlia Univ. Electr. Apl Wo Kee Hong Distribution PTE Ltd. Bis Audio s.r.o. Bofex Coherent Imports (PTY) Ltd. Marantz Spain The listening Room Audio Nord Sound Company AG Hamzeh & Partners Covecolor Pai-Yuing Co. Ltd. MRZ Standard Co. Ltd. Societe EDEVIG Türk Philips Ticaret A.S. Marantz Hifi UK Ltd. Marantz America Inc. ITM Company	 P.O. Box 49, Doha, Qatar 180 Rue du Marechal Leclerc, 97400 Saint Denis, Ile de la Reunion 5, Zagazului Str. Bl.1G,apt.18, sector 1,Bucharest, Romania 7/2, Montazhnaya Street, 107497 Moscow, Russia P.O. Box 2154, Alkhobar 31952, Saudi Arabia 130 Joo Seng Road, #03-02 Olivine Building, Singapore 368357 Nam. SNP 10, 96001 Zvolem, Slovakia Smartinska 152, HALA V/3, 61000 Ljubljana, Slovenia P.O. Box 1614, Alberton, 1450, South Africa Martinez Villergas 2, Apartado 2065, Madrid 28027, Spain Mezzanine Floor, The Landmark 385, Galle Road, Colombo - 3, Sri Lanka Almedalsvagen 4, Gotenborg 402-23, Sweden Postfach, 8010 Zürich, Switzerland Hafez Ibrahim Str. No 117, Damascus Shalan, Syria Av. Prince Hinoi, Cours de l'union sacré, P.O. Box 2334, Papeete, Tahiti 6th No 148 Sung Kiang Road, Taipei 10429, Taiwan R.O.C. 746-750 Mahachai Road, Wangburapa, Bangkok 10200, Thailand 40, Avenue du Golfe Arabe, El Menzah, 1004, Tunesia Yukari Dudullu Organize sanayi Bolgesi, 2.Cadde no.28, 81260 Umraniye-Istanbul, Turkey Kingsbridge House, Padbury Oaks, 575-583 Bath Road, Longford, Middlesex UB7 0EH, U.K. 1100 Maplewood Drive Itasca, IL 60143, U.S.A.



