FRANÇAIS

ENGLISH

ESPAÑOL



AV Surround Receiver NR1604

Getting Started

0.0000

 \mathcal{A}

ó - 0 . . .

.

Ó

Mise en route

Antes de empezar

Welcome

Thank you for choosing a Marantz receiver. This guide provides step-by-step instructions for setting up your receiver.

If you have setup problems:

If you need additional help in solving problems, contact Marantz customer service in your area.

For details, see the Marantz homepage. www.marantz.com

1-855-ONE-MARANTZ

1-855-663-6272 Call for Assistance: 9:00AM to 8:00PM M-F E.S.T. For frequency asked questions please visit http://marantz.custhelp.com/app/answers/list

For US and Canada only

Before You Begin

What's In the Box **Required for setup** Setup and Remote control unit R03/AAA measurement batteries microphone ΤV HDMI cable Receiver Power cord П Speaker systems Cable label Safety Getting Owner's Instructions Started Manual

These drawings are for illustrative purposes only and may not represent the actual product(s).

Setup

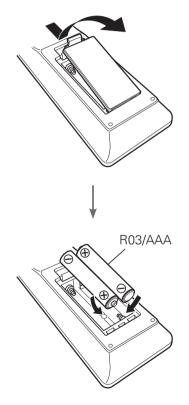
There are three steps to the setup process.



Connect the receiver to your TV

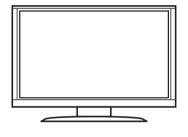
3 Follow the On-Screen Setup Assistant





2 Connecting the receiver to your TV

□ Place the receiver near your TV.

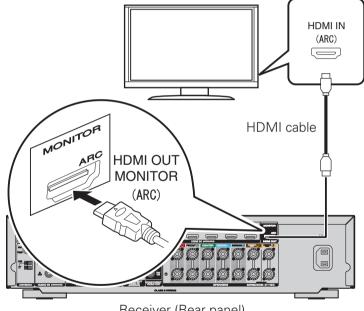






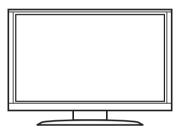
Receiver

Connect the receiver to your TV with an HDMI cable.



Receiver (Rear panel)

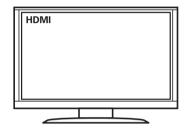


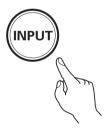




TV remote control unit

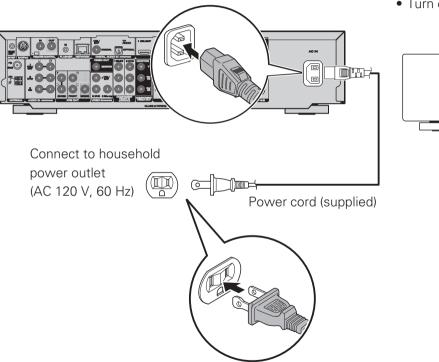
□ Select the appropriate HDMI input on your TV.



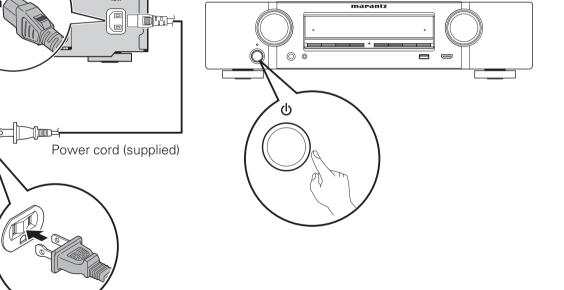


TV remote control unit

□ Turn on receiver.



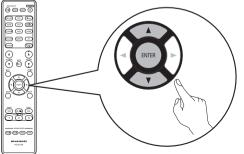
• Turn on receiver as shown below.

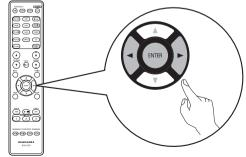


3 Follow the On-Screen Setup Assistant

The Setup Assistant will walk you through connecting and configuring your speakers and components to your Marantz receiver. Please use the remote control and follow the on-screen instructions.



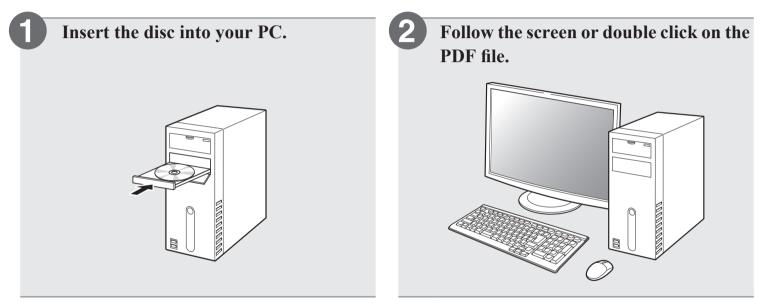




Owner's Manual

The included CD-ROM contains an Adobe PDF version of the full owner's manual for the AV receiver.

Please reference this manual for more details about the setup and operation of the receiver and it's features.





www.marantz.com

You can find your nearest authorized distributor or dealer on our website.

mapantz[®] is a registered trademark.

D&M Holdings Inc. Printed in China 5411 11039 00AM